

11 UP TRENDING STOCKSS

LONG COMPANIES 17

16

- 50 **INVESTOR RELATIONS**

SHARE INVESTOR®

An AlphaInvest Company

Invest with Knowledge

INVESTOR PLATFORMS

Director Darren Chong darren.chong@shareinvestor.com

Business Development Manager Jay Cheong jay.cheong.@shareinvestor.com

Product & Marketing Manager Daniel Wong daniel.wong@shareinvestor.com

ADMIN & OPERATIONS

Senior Executive Watie Nordin watie.nordin@shareinvestor.com

Executive Silas Emmanuel Joseph silas.joseph@shareinvestor.com

PROCESS AUTOMATION & DATA ANALYTICS

Data Analyst Tan Yong Sheng

INVESTOR RELATIONS

Group Managing Director & Publisher Edward Stanislaus edward@shareinvestor.com

Senior Manager Letticia Wong letticia.wong@shareinvestor.com

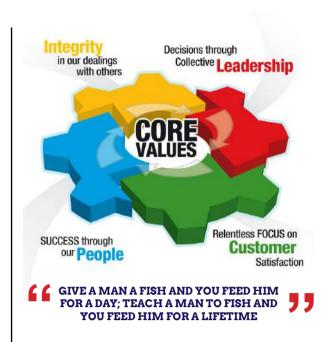
Manager Aida Norzeti Talib aida.norzeti@shareinvestor.com

Inve\$t WEEKLY

Senior Manager Advertising Sales & Marketing Tang Kooi Ching kooiching.tang@shareinvestor.com +6016- 403 2789

ALPHAINVEST HOLDINGS BOARD OF DIRECTORS Chairman | Pa

- Group CEO Group COO Group MD
- Patrick Daniel
 Christopher Lee
 Lim Dau Hee
 Shanison Lin



ShareInvestor Malaysia Sdn. Bhd. (200001023956) (526564-M)

L15-03 & 03A, PJX HM Shah Tower, No 16A, Jalan Persiaran Barat, PJS 52, 46200 Petaling Jaya, Selangor


Hotline : 603 8681 0580 Mobile : 011 6343 8939 Website : www.ShareInvestor.com.my www.alphainvestholdings.com www.Facebook.com/ShareInvestorMalaysia

ADVERTISEMENT ENQUIRY

bulthaup takes care of the details so that you can enjoy a harmonious environment.



XTRA FURNITURE SDN BHD The Gardens Mall, Mid Valley City xtrafurniture.com/bulthaup fb.com/bulthaupmalaysia




bulthaup



Endorsed by Chiropractic Associations in USA, Australia & Singapore

ISO9001 (quality) & ISO14001 (environment)





Stressless

LEADERBOARD

www.shareinvestor.com - market data at your fingertips



ShareInvestor WebPro (<u>www.shareinvestor.com/my</u>) Prices > Stock Prices > Bursa > click Stocks tab

- mouse over Ranking > select Top Active > all Shariah stocks are denoted with an [S] > mouse over Column Layout > select Edit Customs > select Name > select Volume > select Last Done Price > Mouse Over Column Layout > select Custom
- mouse over Ranking > select Top Turnover > all Shariah stocks are denoted with an [S] > mouse over Column Layout > select Edit Customs > select Name > select Last Done Price > select Value > Mouse Over Column Layout > select Custom

Shariah Top Actives (as at Yesterday)

Name	Price (RM)	Volume
ZENTECH [S]	0.005	1,623,064.000
TWL [S]	0.030	1,467,217.000
AIZO [S]	0.130	513,341.000
TMK [S]	1.920	474,905.000
KPJ [S]	2.340	443,949.000
DSONIC [S]	0.430	413,404.000
VELESTO [S]	0.160	391,784.000
MYEG [S]	0.945	384,861.000
DNEX [S]	0.400	377,336.000
TOPGLOV [S]	1.320	286,917.000

Top Gainers (over 5 Trading days as at Yesterday)

Name	Price (RM)	Change (RM)
NESTLE	98.780	+1.160
DLADY	30.700	+0.680
GAMUDA	9.600	+0.480
ATECH	3.380	+0.350
FAREAST	3.700	+0.220
HEIM	24.000	+0.220
EDARAN	1.910	+0.210
AZAMJAYA	1.020	+0.195
SKYGATE	0.940	+0.195
BLDPLNT	11.480	+0.180

Top Losers (over 5 Trading days as at Yesterday)

Name	Price (RM)	Change (RM)
PETGAS	17.100	-0.760
CARLSBG	20.440	-0.420
KLK	21.300	-0.380
РРВ	12.700	-0.380
TAANN	4.240	-0.350
GASMSIA	4.170	-0.330
AYER	7.120	-0.280
HLFG	18.220	-0.280
PETDAG	20.520	-0.280
UTDPLT	31.240	-0.260

- mouse over Ranking > select Top Gainers (Over 5 Trading Days) > mouse over Column Layout > select Edit Customs
 select Name > select Last Done Price > select 5 Days Change > select 5 Days % Change > Mouse Over Column Layout > select Custom
- 4. mouse over Ranking > select Top Losers (Over 5 Trading Days)
- 5. mouse over Ranking > select Top % Gainers (Over 5 Trading Days)
- 6. mouse over Ranking > select Top % Losers (Over 5 Trading Days)

Shariah Top Turnover (as at Yesterday)

Name Price (RM) Value (RM) KPJ [S] 102,344,327 2.340 **TENAGA** [S] 13.560 100,009,956 TMK [S] 1.920 93,648,158 IHH [S] 7.170 89,168,885 GAMUDA [S] 9.600 77,575,107 SUNWAY [S] 4.600 59,154,506 INARI [S] 3.000 47,539,920 **TOPGLOV** [S] 38,310,073 1.320 NATGATE [S] 2.520 37,695,834 MYEG [S] 0.945 36,405,312

Ton % Gainers (over 5 Trading days as at Yesterday

Name	Price (RM)	Change (%)
МММ	0.095	+35.71
CARZO	0.400	+33.33
MICROLN	0.200	+29.03
SKYGATE	0.940	+26.17
FOCUS	0.025	+25.00
REACH	0.025	+25.00
TAWIN	0.025	+25.00
AZAMJAYA	1.020	+23.64
AEM	0.080	+23.08
JHM	0.470	+20.51

Top % Losers (over 5 Trading da	ays as at Yesterday)
---------------------------------	----------------------

Name	Price (RM)	Change (%)
SANICHI	0.015	-90.00
ZENTECH	0.005	-50.00
SNTORIA	0.020	-33.33
MERIDIAN	0.055	-26.67
YNHPROP	0.565	-19.86
WIDAD	0.045	-18.18
LFECORP	0.270	-16.92
ALRICH	0.025	-16.67
OWG	0.275	-16.67
TALAMT	0.025	-16.67

Disclaimer: The information on this page is provided as a service to readers. It does not constitute financial advice and/or any investment recommendations. Past performance is not indicative of future results. We assume no liability for damages resulting from or arising out of the use of such information. It would be best if you did your own research to make your personal investment decisions wisely or consult a licenced investment advisor.

SHARIAH HOT STOCKS

Price & Volume Distribution Charts (as at Yesterday)

DEFINITION: Shariah compliant stocks with Technical Analysis showing 5-days & 10-days Moving Average Price below Yesterday's Close over past 3 days and with Volume Spike.

CHART GUIDE: Volume Distribution Chart is a statistical interpretation of the current sentiment on each stock in graphical format. The highest bar categorized as >150k is likely to be traded by institutions or super dealers, while the lowest bar categorized as <15k usually represents retail investors. "Buy Up" refers to more buyers snatching up the lots queued at selling price. "Sell Down" refers to sellers selling their shares to the buying queue



A. Criteria > click Add Criteria

TA)>select BURSA>add criteria

• Technical Analysis Conditions tab select (i) Moving Average Below Close (ii) Volume Spike

ShareInvestor WebPro > Screener > Market Screener (FA &

- Fundamental Analysis Conditions tab >select (iii) Revenue
 Prices & Other Conditions tab > select (iv) Is Shariah Compliant
- Technical Analysis Conditions tab select (v) Moving Average
- Below Close
- Technical Analysis Conditions tab select (vii) Moving Average Below Close

B. Conditions (Criteria Filters)

- 1. Moving Average Below Close select (MA) type (5) below close price for type (3) days
- 2. Volume Spike Volume type (1) greater than type (5) days average
- 3. Revenue ("000) select (more than) type (1) for the past select (1) financial year(s)
- 4. Is Shariah Compliant select Yes 5. Moving Average Below Close - select (MA) type (10) below close
- price for type (3) days
- Last Done Price select (more than) type (0.3)
- 7. Moving Average Below Close select (EMA) type (5) below close price for type (3) days

Invest

Technical Analysis

TUTORIAL VIDEO

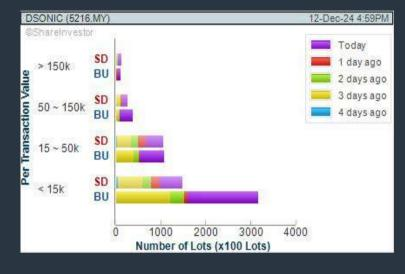
5

- > click Save Template > Create New Template type (Shariah Hot Stocks) > click Create
- > click Save Template as > select Shariah Hot Stocks >
- > Sort By: Select (Vol) Select (Desc)
- > Mouse over stock name > Charts > click C² Charts or Volume Distribution

Analysis

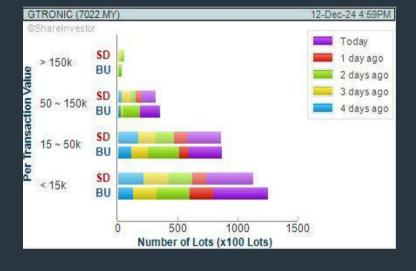
DATASONIC GROUP BERHAD (5216) C² Chart



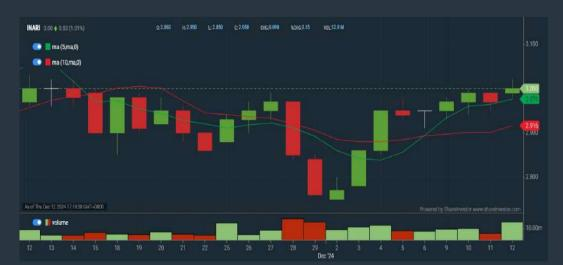


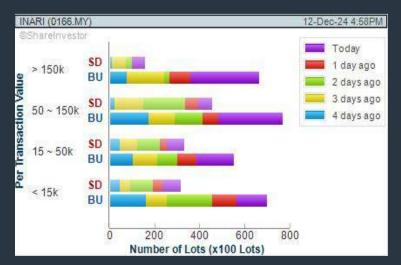
GLOBETRONICS TECHNOLOGY BERHAD (7022) C² Chart





INARI AMERTRON BERHAD (0166) C² Chart





Disclaimer: The information on this page is provided as a service to readers. It does not constitute financial advice and/or any investment recommendations. Past performance is not indicative of future

Analysis

Analysis

COMPANY SPOTLIGHT

Inveșt 16 FRIDAY DECEMBER 13 2024

COMPANY BACKGROUND

Datasonic Group Berhad is a securitybased ICT solutions provider in Malaysia for mission-critical national projects. Through its subsidiaries, it is involved in the provision of ICT solutions including smart card personalisation such as secure ID or chip-based credit / debit / bank cards, customisation of software and hardware solutions, project management, consultancy, R&D and technical consultancy services. The group is also involved in manufacturing of cards.



0.420	Change: - High: 0.455		Remarks: s	
Last (MYR): 0.430	Change (%): -	Low: 0.425		
Open	0.435	Yesterday's Close	0.430	
Buy Price	0.425	Sell Price	0.430	
Buy Volume ('00)	34,297	Sell Volume (00)	2,816	
Cumulative Volume ('00)	413,404	Cumulative Value	18,234,421,5	



1	Revenue Growth Increasing revenue in last 2 consecutive years	\odot	Ý	Profit Growth Increasing profit in last 3 consecutive years and min growth is 10% (with at least 4 profitable years)	٢
NQ	Piotroski F Score The company has above average financial strength (Piotroski F-Score of 6-7)	\odot	٩	Dividend Payout Dividend is increasing over the past 60 months.	٢
0	Current Ratio The company is well-positioned to cover its short-term obligations with its current assets (ratio between 1.5 to 10) for 3 consecutive years	ا ٣		Debt to Cashflow High debt to cash flow for most recent year	
*	Gross Profit Margin Consistently high gross profit margin of at least 40% for 3 years	(Net Earnings Margin Consistently high net profit margin of at least 20% for 2 years	٢
BB	Return on Assets (ROA) ROA above 10% for 2 consecutive years	\odot	88	Return on Assets (ROA) ROA is improving by 5% a year over the past 36 months.	\odot
	Return on Equity (ROE) ROE above 20% for 2 consecutive years	٢		Return on Equity (ROE) ROE is improving by 10% a year over the past 36 months.	٢

Historical Financials Profit & Loss (MYR '000)



Watch Out

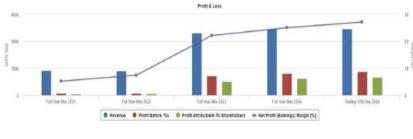
Key Statistics with Total Shareholder Returns



C Excellent



Disclaimer: The information on this page is provided as a service to readers. It does not constitute financial advice and/or any investment recommendations. Past performance is not indicative of future results. We assume no liability for damages resulting from or arising out of the use of such information. It would be best if you did your own research to make your personal investment decisions wisely or consult a licenced investment advisor.







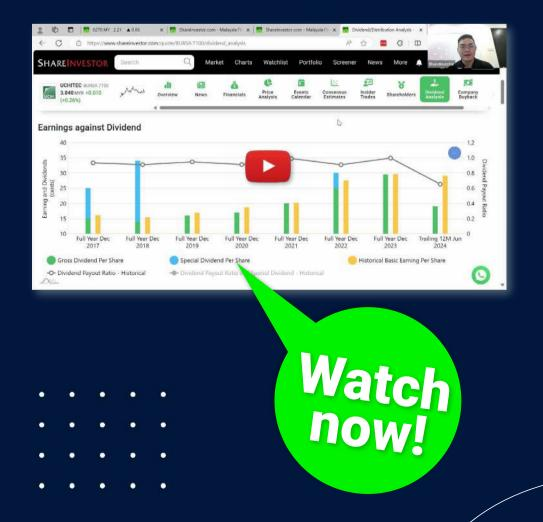
RIDAY DECEMBER 13 2024

Invest 17

SHARE NVESTOR® An AlphaInvest Company

Ultimate Guide to use Share Investor





YOU WILL LEARN How to use:

- Company Financials
- Market Screener
- Company Insider Trades
- Dividend Analysis
- Consensus Estimation
 and more...

SHARIAH MOMENTUM UP STOCKS

Price & Volume Distribution Charts (as at Yesterday)

DEFINITION: Shariah compliant stocks with Technical Analysis showing Bullish Momentum and Price Uptrend. The share price closed at the highest price yesterday. The typical price was higher than the previous day's typical price.

CHART GUIDE: Volume Distribution Chart is a statistical interpretation of the current sentiment on each stock in graphical format. The highest bar categorized as >150k is likely to be traded by institutions or super dealers, while the lowest bar categorized as <15k usually represents retail investors. "Buy Up" refers to more buyers snatching up the lots queued at selling price. "Sell Down" refers to sellers selling their shares to the buying queue.



ShareInvestor WebPro > Screener > Market Screener (FA & TA)>select BURSA>add criteria A. Criteria

> click Add Criteria • Fundamental Analysis Conditions tab >select (i) Revenue

- Technical Analysis Conditions tab select (ii) Average Volume Prices & Other Conditions tab > select (iii) Last Done Price
- Prices & Other Conditions tab > select (iv) Is Shariah Compliant Technical Analysis Conditions tab select (v) RSI Overbought
- Technical Analysis Conditions tab select (vi) Moving Average Below Close
- · Technical Analysis Conditions tab select (vii) CCI Overbought

B. Conditions (Criteria Filters)

- 1. Revenue ("000) select (more than) type (1) for the past select (1) financial vear(s)
- 2. Average Volume type (1) days average volume greater than type (10000) lots
- 3. Last Done Price select (more than) type (0.3)
- 4. Is Shariah Compliant select Yes 5. RSI Overbought select RSI 1 above 99 for 1 days
- 6. Moving Average Below Close select (MA) type (10) below close price for type (1) days
- 7. CCI Overbought select CCI (2) above (0) for (1) days
- > click Save Template > Create New Template type
- (Shariah Momentum Up Stocks) > click Create click Save Template as > select Shariah Momentum
- Up Stocks > click Save > click Screen Now (may take a few minutes)
- Sort By: Select (Vol) Select (Desc)
- or Volume Distribution

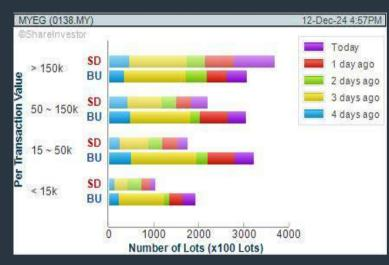
Analysis

Analysis

Analysis

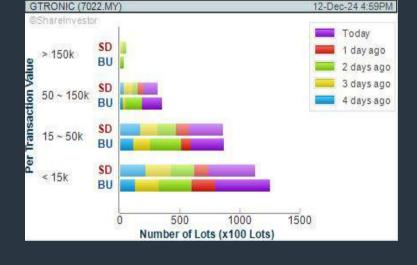
MY E.G. SERVICES BERHAD (0138) C² Chart





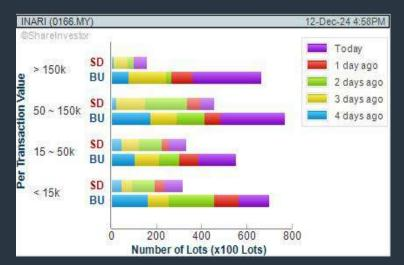
GLOBETRONICS TECHNOLOGY BERHAD (7022) C² Chart





INARI AMERTRON BERHAD (0166) C² Chart





Disclaimer: The information on this page is provided as a service to readers. It does not constitute financial advice and/or any investment recommendations. Past performance is not indicative of future

Technical Analysis

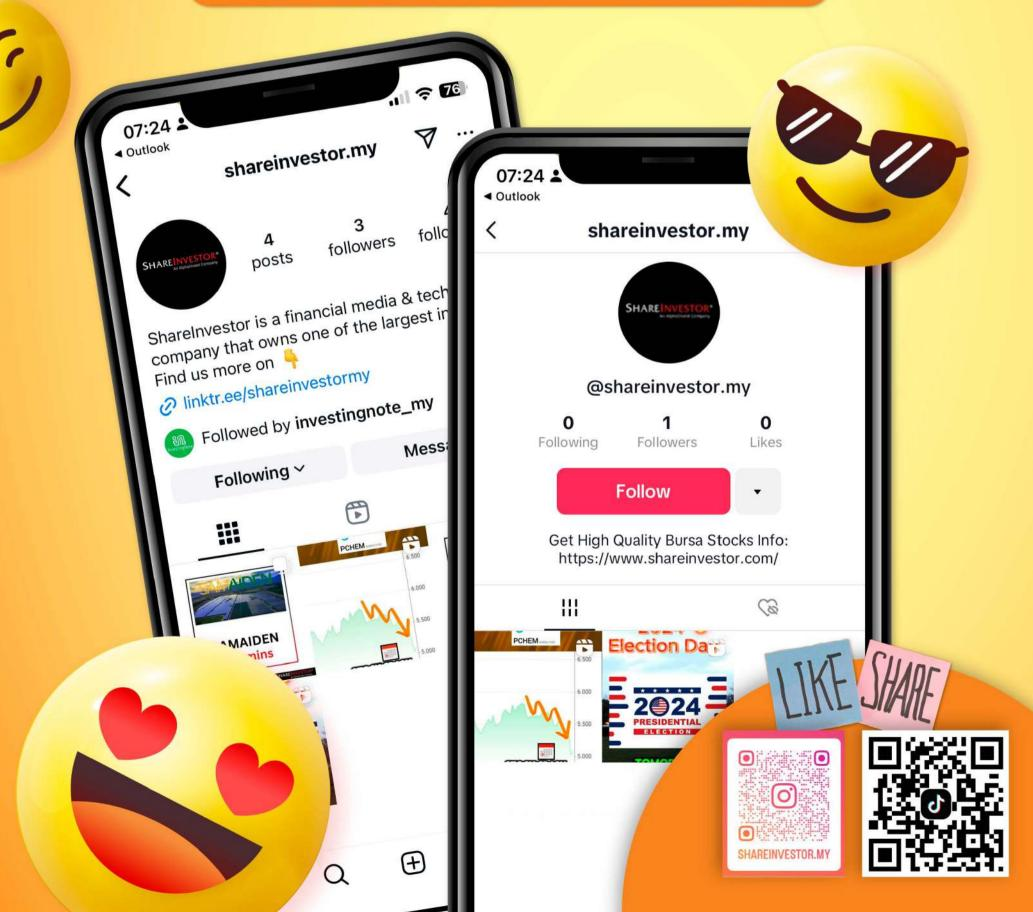
Invest 8

SHAREINVESTOR® An AlphaInvest Company

We're Officially on TikTok & () Instagram!

Follow us now for more information!

-



NON SHARIAH HOT STOCK

Price & Volume Distribution Charts (as at Yesterday)

DEFINITION: Stocks with Technical Analysis showing 5-days & 10-days Moving Average Price below Close over past 1 days and with Volume Spike

CHART GUIDE: Volume Distribution Chart is a statistical interpretation of the current sentiment on each stock in graphical format. The highest bar categorized as >150k is likely to be traded by institutions or super dealers, while the lowest bar categorized as <15k usually represents retail investors. "Buy Up" refers to more buyers snatching up the lots queued at selling price. "Sell Down" refers to sellers selling their shares to the buying queue.



select BURSA > add criteria A. Criteria

> click Add Criteria

 Technical Analysis Conditions tab select (i) Moving Average Below Close (ii) Volume Spike • Fundamental Ánalysis Conditions tab >select (iii) Revenue Prices & Other Conditions tab > select (iv) Is Shariah Compliant Technical Analysis Conditions tab select (v) Moving Average

ShareInvestor WebPro > Screener > Market Screener (FA & TA) >

- Below Close • Prices & Other Conditions tab > select (vi) Last Done Price
- Technical Analysis Conditions tab select (vii) Moving Average Below Close

B. Conditions (Criteria Filters)

- . Moving Average Below Close select (MA) type (5) below close price for type (3) days 2. Volume Spike - Volume type (1) greater than type (5) days average
- 3. Revenue ("000) select (more than) type (1) for the past select (1) financial year(s)
- 4. Is Shariah Compliant select NO 5. Moving Average Below Close - select (MA) type (10) below close
- 6. Last Done Price select (more than) type (0.3) 7. Moving Average Below Close select (EMA) type (5) below close
- price for type (1) days

> click Save Template > Create New Template type (Non-Shariah Hot Stocks) > click Create

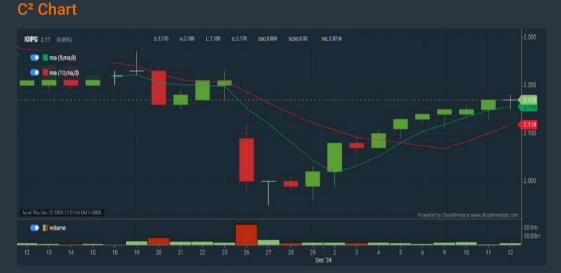
Invest |10

Technical Analysis

- click Save Template as > select Non-Shariah Hot Stocks > click Save
- Sort By: Select (Vol) Select (Desc)
- Mouse over stock name > Charts > click C² Charts tab or Volume Distribution

Analysis

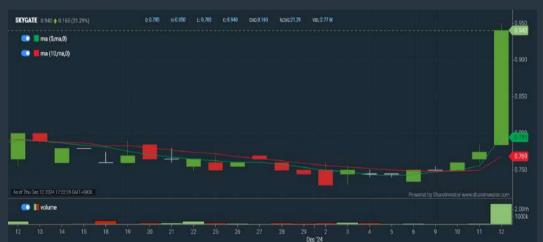
IOI PROPERTIES GROUP BERHAD (5249)



IOIPG (5249.MY) 12-Dec-24 4:57PM Today SD 1 day ago > 150k BU Transaction Value 2 days ago 3 days ago SD 50~150k 4 days ago BU SD 15~50k BU Per SD < 15k BU 200 250 50 100 150 0 Number of Lots (x100 Lots)

SKYGATE SOLUTIONS BERHAD (7249)

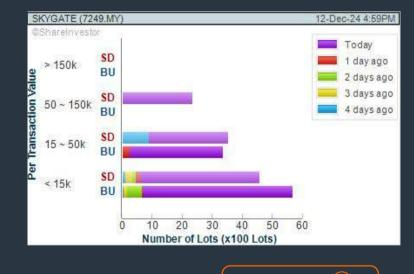
C² Chart

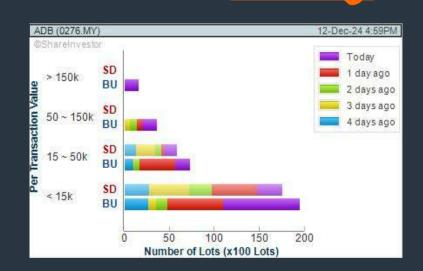


AUTOCOUNT DOTCOM BERHAD (0276)

C² Chart







Disclaimer: The information on this page is provided as a service to readers. It does not constitute financial advice and/or any investment recommendations. Past performance is not indicative of future

Analysis

Analysis

UP TRENDING STOCKS

FRIDAY DECEMBER 13 2024



Technical Analysis

Price & Volume Distribution Charts (Over 3 trading days as at Yesterday)

DEFINITION: Stocks with Technical Analysis showing Bullish Momentum and Price Uptrend

CHART GUIDE: Volume Distribution Chart is a statistical interpretation of the current sentiment on each stock in graphical format. The highest bar categorized as >150k is likely to be traded by institutions or super dealers, while the lowest bar categorized as <15k usually represents retail investors. "Buy Up" refers to more buyers snatching up the lots queued at selling price. "Sell Down" refers to sellers selling their shares to the buying queue.



ShareInvestor WebPro > Screener > Market Screener (FA & TA) > select BURSA > add criteria A. Criteria > click Add Criteria

Fundamental Analysis Conditions tab >select (i) Revenue
 Technical Analysis Conditions tab select (ii) Moving Average
Below Close
 Technical Analysis Conditions tab select (iii) Average Volume
 Prices & Other Conditions tab > select (iv) Last Done Price
 Technical Analysis Conditions tab select (v) Moving Average
Below Close

 Technical Analysis Conditions tab select (v) Moving Average Bullish Crossover

B. Conditions 1. Revenue - select (more than) type (1) for the past select (1) financial year(s) 2. Moving Average Below Close - select (MA) type (20) below close

- price for type (1) days 3. Average Volume - type (5) days average volume type (10000) lots 4. Last Done Price - select (more than) type (0.3)
- 5. Moving Average Below Close select (MA) type (10) below close price for type (1) days

6. Moving Average Bullish Crossover - select (MA) type (5) crossed above select (MA) type (10)

> click Save Template > Create New Template type (Non-Shariah Up-Trending Stocks) > click Create Click Save Template As > select Non-Shariah Up Trending Stocks > click Save

> click Screen Now (may take a few minutes) Sort By: Select (Vol) Select (Desc)

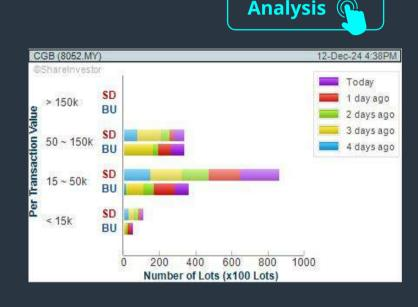
Mouse over stock name > Charts > click C² Charts tab or Volume Distribution

 CENTRAL GLOBAL BERHAD (8052)

 C² Chart

 C68 0.860 (0.00%)
 0.0800 (0.00%)
 0.0800 (0.00%)
 0.0800 (0.00%)

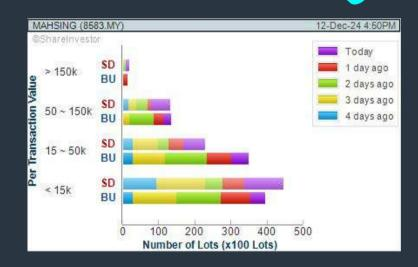




MAH SING GROUP BERHAD (8583)

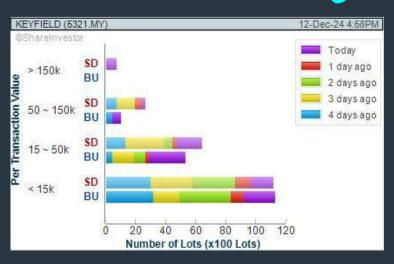
C² Chart





KEYFIELD INTERNATIONAL BERHAD (5321)





Disclaimer: The information on this page is provided as a service to readers. It does not constitute financial advice and/or any investment recommendations. Past performance is not indicative of future results. We assume no liability for damages resulting from or arising out of the use of such information. It would be best if you did your own research to make your personal investment decisions wisely or consult a licenced investment advisor.



Analysis

VALUE STOCKS

Price & Total Shareholder Return (as at Yesterday)

DEFINITION: Share price of a company trading at a lower price as compared to its fundamentals (FA) such as financial performance and dividend, allowing it to be attractive to value investors.

CHART GUIDE: Total Shareholder Return (TSR) combines share price appreciation and dividend distributions paid to show the total return to the shareholder expressed as a percentage.



ShareInvestor WebPro > Screener > Market Screener (FA & TA) > select BURSA > add criteria A. Criteria

A. Criteria > click Add Criteria

Click Add Chiefa
 Fundamental Analysis Conditions tab (i) Price Earnings Ratio
 Fundamental Analysis Conditions tab >select (ii) CAGR of Net Earn-

ings

Fundamental Analysis Conditions tab >select (iii) Net Debt To Equity
Fundamental Analysis Conditions tab >select (iv) Return On Equity (ROE)

B. Conditions

- 1. Price Earnings Ratio select (less than) type (15) times now 2. CAGR of Net Earnings select (more than) type (10) % for the
- past type (3) financial year(s)
- 3. Net Debt To Equity select (less than) type (1) for the past
- select (1) financial year(s) 4. Return On Equity (ROE) – select (more than) type (10) % for the
- past select (1) financial year(s)

 > click Save Template > Create New Template type (Value Stock) > click Create
 > click Save Template as > select Value Companies >

- click Save > click Screen Now (may take a few minutes)
- Sort by: Select (PE Ratio) Select (Ascending) > Mouse over stock name > Factsheet > looking for

Total Shareholder Return

> Mouse over stock name > Charts > click C2 Charts tab

Analysis

Analysis

LAY HONG BERHAD (9385)



AJINOMOTO (M) BERHAD (2658)

C² Chart



FAJARBARU BUILDER GRP BERHAD (7047)







AJI (2658.MY) Capital Total Shareholder Return Dividend -0.200 -1.28 % 5 Days l +2,44 % 10 Days +0.220 Short Term Return L 20 Days +5.45 % +0.800 +0.780 +5.31 % 3 Month -0.120 -0.77 % Medium Term Return 6 Months +8.22 % +1.176 1 Year 2 Years +4,819 +45.20% +13.14% Long Term Return 3 Years +1,798 +25.23% 5 Years 0.875 +2.420 Annualised Return Annualised +4.50 %

Analysis 🕥

Period		Dividend Received	Capital Appreciation	Total Shareholder Return	
	5 Days	ж	-0.015		-4.00 5
Short Term Return	10 Days	н	-0.005	1	-1.37 5
	20 Days	ж	-0.015		-4.00 5
	3 Months	×	-0.015		-4.00 5
Medium Term Return	6 Months	ж	-4 135	-	-27.27
	1 Year	ж	+0.080		+28.57
	2 Years	н	+0.070		+24.14
Long Term Return	3 Years	н	+0.020		+5.88 1
	5 Years	0.018	+0.135		+68.00
Annualised Return	Annualised		4		+10.93

Disclaimer: The information on this page is provided as a service to readers. It does not constitute financial advice and/or any investment recommendations. Past performance is not indicative of future results. We assume no liability for damages resulting from or arising out of the use of such information. It would be best if you did your own research to make your personal investment decisions wisely or consult a licenced investment advisor.

Fundamental Analysis

Invest |12

GROWTH STOCKS

Price & Total Shareholder Return (as at Yesterday)

DEFINITION: Company revenue is growing and making good quality of earnings with positive Free Cash Flow.

CHART GUIDE: Total Shareholder Return (TSR) combines share price appreciation and distributions paid to show the total return to the shareholder expressed as a percentage.



ShareInvestor WebPro > Screener > Market Screener (FA & TA) > select BURSA > add criteria

- A.Criteria 1.Fundamental Analysis Conditions tab >select (i) Free Cash Flow, (ii) Revenue Growth, (iii) Gross Profit (Earnings) Margin, (iv)
- Quality of Earnings, (v) Total Shareholder Returns, > click Add Criteria 2.Fundamental Analysis Conditions tab >select (vi) Total Share-
- holder Returns > click Add Criteria
- B.Conditions (Criteria Filters)
- Free Cash Flow select (more than) type (1) for the past select (1) financial year(s)
 Revenue Growth select (more than) type (1) for the past select (1)
- financial year(s) 3.Gross Profit (Earnings) Margin - select (more than) type (30) % for the past select (1) financial year(s)
- 4.Quality of Earnings select (more than) type (1) for the past select (1) financial year(s)
 5.Total Shareholder Return – select (more than) type (5) % for the
- 5.Total Shareholder Return - select (more than) type (5) % for the past select (3) financial year(s)
 6.Total Shareholder Return - select (more than) type (5) % for the
- 5.Total Shareholder Return – select (more than) type past select (5) financial year(s)

- > click Save Template > Create New Template type (Growth Companies) > click Create
 > click Save Template as > select Growth Companies > click Save
- > click Screen Now (may take a few minutes)
 > Sort By: Select (Revenue Growth) Select (Desc)
- Mouse over stock name > Factsheet > looking for Total Shareholder Return

Analysis

Analysis

CHIN TECK PLANTATIONS BHD (1929)



BAHVEST RESOURCES BERHAD (0098)

C² Chart



MALAYSIA AIRPORTS HOLDINGS BERHAD (5014) C² Chart



Period		Dividend Capital Received Appreciation		Total Shareholder Return	
	5 Days	84	+0.040		+0.48
Short Term Return	10 Days	821	+0.230		+7.84
	20 Days	31	+0.240		+2.96
	3 Months	31	+0.840	-	+11.20
Medium Term Return	6 Months	30	+0.997	-	+13.58
	1 Year	32	+0.958	.	+12.95
	2 Years	34	+0.049		+0.59
Long Term Return	3 Years	0.130	+1.456		+23.04
	5 Years	0.590	+2.465		+52.00
Annualised Return	Annualised		343		+8.73

Period		Dividend Capital Received Appreciation		Total Shareholder Return	
	5 Days	31	-0.030	(1)	-3.57 9
Short Term Return	10 Days	24	-0.085		-7.43
	20 Days		-0 006		-10.50
	3 Months		+9.245	-	+43.36
Medium Term Return	6 Months		+0.160	-	+28.57
	1 Year		+0.335	1)	+70.53
	2 Years	841	+0.505		+165.57
Long Term Return	3 Years	34	+0.375		+86.21
	5 Years	24	+0.320	and the second se	+65.31
Annualised Return	Annualised		340		+10.58

Period		Dividond Capital Received Appreciation		Total Sharoholder Roturn	
	5 Days	Bħ	a		5
Short Term Return	10 Days	82	-0.040		-0.38 %
	20 Days	8	+0:180	<u>-</u> 1	+1.73 1
	3 Months	22	+0.380		+3.72
Medium Term Return	6 Months	2	+0.700		+7.07
	1 Year	18	+3.350		+46.21
	2 Years	2	+4 220	_	+66.14
Long Term Return	3 Years	Sŧ	+4 820		+83.39
	E Vann	0.100	120.054		120 97

Disclaimer: The information on this page is provided as a service to readers. It does not constitute financial advice and/or any investment recommendations. Past performance is not indicative of future results. We assume no liability for damages resulting from or arising out of the use of such information. It would be best if you did your own research to make your personal investment decisions wisely or consult a licenced investment advisor.

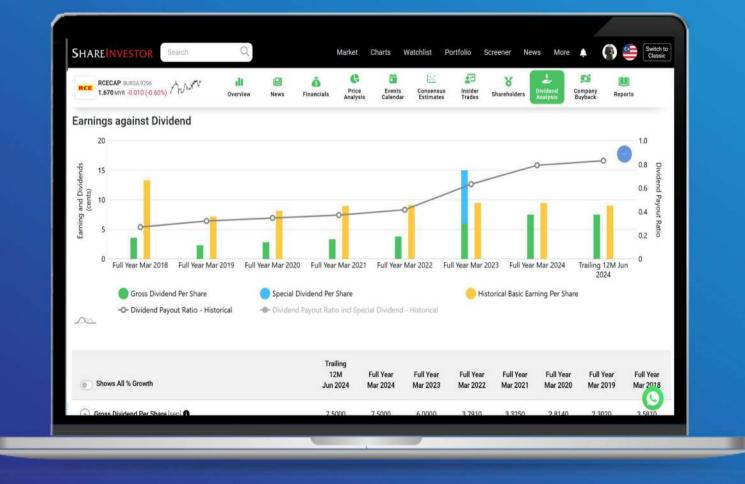
Analysis

Fundamental Analysis

FRIDAY DECEMBER 13 2024 Invest | 14



Tired of low returns? Let's talk high-paying Dividends!



Top Dividend Picks Right Now
 Insider Tips – Advanced strategies for experienced investors
 Easy-to-Follow Tutorial

Get the most out of dividends, use our Dividend Analysis function – Click to Watch Our Tutorial Below!

Upgrade Your Dividend Strategy Here 🕋

DIVIDEND STOCKS

Price & Total Shareholder Return (as at Yesterday)

DEFINITION: Company is paying out dividend with low or moderate leverage.

CHART GUIDE: Total Shareholder Return (TSR) combines share price appreciation and distributions paid to show the total return to the shareholder expressed as a percentage.



ShareInvestor WebPro > Screener > Market Screener (FA & TA) > select BURSA > add criteria A. Criteria > click Add Criteria

- Fundamental Analysis Conditions tab >select (i) Dividend Yield
 Fundamental Analysis Conditions tab >select (ii) Dividend Payout (Historical)
- Fundamental Analysis Conditions tab >select (iii) Total Debt To Equity
- Fundamental Analysis Conditions tab >select (iv) Total Share-
- holder Returns
 Fundamental Analysis Conditions tab <u>>select (v)</u> Total <u>Share-</u>
- holder Returns
- Fundamental Analysis Conditions tab / >select (vi) CAGR of Dividend Per Share

AMWAY (M) HOLDINGS BERHAD (6351)



SHL CONSOLIDATED BHD (6017)

C² Chart



PARAMOUNT CORPORATION BERHAD (1724)

C² Chart





B. Conditions (Criteria Filters)

- Dividend Yield select (more than) type (1) % for the past select (1) financial year(s)
 Dividend Payout (Historical) - select (between) type (0.5) to type (1)
- times for the past select (1) financial year(s) 3. Total Debt to Equity – select (less than) type (1) for the past select
- (1) financial year(s) 4. Total Shareholder Return - – select (more than) type (5) % for the
- past select (3) financial year(s) 5. Total Shareholder Return - – select (more than) type (5) % for the past select (5) financial year(s)

SHL (6017.MY)

Short Term Return

5 Days

10 Days

TUTORIAL VI<u>D</u>EO

Fundamental Analysis

Invest |15



- 6. CAGR of Dividend Per Share - select (less than) type (30) % for the past select (5) financial year(s)
 7. CAGR of Dividend Per Share - select (more than) type (1) % for the past select (5) financial year(s)
- > click Save Template > Create New Template type (Dividend Companies) > click Create
 - > click Save Template as > select Dividend Companies > click Save
 > click Screen Now (may take a few minutes)
 - Sort By: Select (Dividend Yield) Select (Desc)
 - > Mouse over stock name > Factsheet > looking for Total Shareholder Return

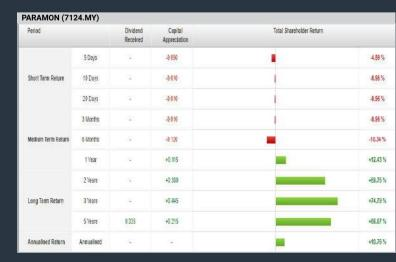


Period		Dividend Received	Capital Approciation	Total Shareholder Return	
	5 Days	- 4	8		-
Short Term Return Medium Term Return	10 Days	1.7	25		
	20 Days	- 62	-0.030	1	-0.4
	3 Months				
Medium Term Return	6 Months	0	-0.390	-	-5.3
	1 Voar	12 I	+1.250	_	+23.2
	2 Years		+1.810		+38.1
Long Term Return	3 Years		+1.250		+22.3
	S Vears	0.200	+1.254		+26.0
Annualised Return	Annualised		e4		+4.7



Analysis

	20 Days		-0.050		-2.05 %
	3 Months		-0.360	_	-13.09 %
Medium Term Return	6 Months	<u>84</u>	-0 190		-7.36 %
	1 Year	1	+0.340		+16.59 1
	2 Years		+9.490		+26.79 1
Long Term Return	3 Years	(a)	+0.330		+19.50 5
	S Vears	0.120	+2.040	1	+6.81 %
Annualised Return	Annualised	10			+1.33 %



BROKERS' CALL



Week: 6 December 2024 - 12 December 20)24	More Br	okers' Call
AMINVESTMENT BANK See More	Call	Target Price	Release Date
V.S. Industry Berhad (6963)	BUY	RM1.45	9 Dec 2024
Spritzer Berhad (7103)	BUY	RM3.54	10 Dec 2024
APEX SECURITIES BERHAD See More	Call	Target Price	Release Date
Mega First Corporation Berhad (3069)	BUY	RM5.15	11 Dec 2024
Axiata Group Berhad (6888)	BUY	RM2.60	12 Dec 2024
UUE Holdings Berhad (0310)	BUY	RM1.10	12 Dec 2024
BIMB SECURITIES SDN BHD See More	Call	Target Price	Release Date
T7 Global Berhad (7228)	BUY	RM0.69	6 Dec 2024
Axiata Group Berhad (6888)	HOLD	RM2.50	12 Dec 2024
Hong Leong Investment Bank See More	Call	Target Price	Release Date
Astro Malaysia Holdings Berhad (6399)	SELL	RM0.20	12 Dec 2024
SMRT Holdings Berhad (0117)	BUY	RM2.19	12 Dec 2024
KENANGA See More	Call	Target Price	Release Date
Astro Malaysia Holdings Berhad (6399)	UNDERPERFORM	RM0.20	12 Dec 2024
Axiata Group Berhad (6888)	OUTPERFORM	RM2.60	12 Dec 2024
MIDF See More	Call	Target Price	Release Date
Axiata Group Berhad (6888)	NEUTRAL	RM2.44	12 Dec 2024
Gamuda Berhad (5398)	BUY	RM10.68	11 Dec 2024
PUBLIC INVESTMENT BANK See More	Call	Target Price	Release Date
Astro Malaysia Holdings Berhad (6399)	NEUTRAL	RM0.25	12 Dec 2024
Axiata Group Berhad (6888)	NEUTRAL	RM2.35	12 Dec 2024
Gamuda Berhad (5398)	OUTPERFORM	RM10.40	11 Dec 2024
UOB KAYHIAN See More	Call	Target Price	Release Date
Kumpulan Jetson Berhad (9083)	BUY	RM0.31	11 Dec 2024
Ocean Fresh Berhad (0312)	BUY	RM0.57	11 Dec 2024

Disclaimer: Inve\$t does not accept any liability whatsoever for any direct, indirect or consequential losses (including loss of profit) or damages that may arise from the use of information or opinions in this publication. The information and opinions in Inve\$t are not to be considered as an offer to sell or buy any of the securities discussed. Opinions expressed are subject to change without notice. The Brokers may, from time to time, have interests or positions in the securities mentioned. For the full report on each item listed on this page, please visit https://www.shareinvestor.com/my/brokers_call.

LONG COMPANIES

FRIDAY DECEMBER 13 2024

Invest |17

SHAREINVESTOR ¥

ShareInvestor WebPro > Screener > Predefined TA Screens > select market BURSA > Most Long Signals > click Scan Results or mouse over each company

MALAYSIAN PACIFIC INDUSTRIES (3867.MY) M

system showing a higher probability of bullish sentiment on the share price.

MPI

Price updated at 12 Dec 2024 17:31

Price updated at 12 Dec 2024 17.31				
Last: 25.580	Change: -0.120)	Volume: 999
Last: 23.300	Change	(%): -0.4	47	Range: 25.400 - 25.800
TA Scanner Resu	lts based	on historio	cal data	a up to 12 Dec 2024
Condition	ı	Signal		Explanation
Accumulation Distribution: Bullish Accumulation Distribution		Long	Accumulation distribution increasing fo the last 7 days	
Candlestick: Bullish Engulfing		Long	Bullish: Engulfing	
Donchian Channels: High Above Upper Donchian Channels		Long	High crossed above the upper Donchian Channel(14,4)	
RSI: Short Term RSI 50 Bullish Crossover		Long	 RSI(20) crossed above 50 within the last 1 day and RSI(20) 1 day ago below for the last 5 days. Volume above average volume(125) Average volume(5) is above 100,000 	

DEFINITION: Top 10 stocks with Technical Analysis plus Pattern Matching by 60 pre-defined indicators by the

DAGANG NEXCHANGE BERHAD (4456.MY) Mĩ

DNEX

Price updated at 12 Dec 2024 17:31

Last: 0.400	Change: -	Volume: 377,336
Last: U.400	Change (%): -	Range: 0.385 - 0.400

TA Scanner Results based on historical data up to 12 Dec 2024

Condition	Signal	Explanation
Bollinger Band: Bullish Long Term Volatility Breakout and Trending	Long	 Close price above upper bollinger band(33,1). Volume above average volume(50). Average volume(50) is above 300,000.
Bollinger Band: Bullish Short Term Volatility Breakout and Trending	Long	 Close price above upper bollinger band(33,1). Volume above average volume(10). Average volume(10) is above 300,000.
Bollinger Band: High Above Upper Bollinger Band	Neutral	 High above upper bollinger band(14,2). Average volume(5) is above 100,000.
Donchian Channels: High Above Upper Donchian Channels	Long	High crossed above the upper Donchian Channel(14,4)
Volume: Volume Spike	Long	 Volume is more than 500% above average volume(10). Volume above 200000. Close price above 0.10
Williams %R: Bearish Williams %R	Short	1. Williams %R(26) between 0 and -20. 2. Average volume(5) is above 100,000.

FARLIM GROUP (M) BERHAD (6041.MY) **Y**

FARLIM

Price updated at 12 Dec 2024 17:31

	Change: -	Volume: -			
Last: 0.210	Change (%): -	Range: 0.210 - 0.210			
TA Scanner Results based on historical data up to 12 Dec 2024					

Condition	Signal	Explanation
MA: Bullish Price Crossover	Long	 Close price crossed above MA(40) within the last 1 day. Previous day close price is below the MA(10) for the last 5 days
MA: Short Term Bullish Moving Average Crossover	Long	MA(10) crossed above MA(15) within the last 1 day.
MACD: Bullish MACD Crossover	Long	 MACD(12,26) diff line crossed above the MACD(12,26) signal line. MACD Histogram(12,26) is above 0.

EG INDUSTRIES BERHAD (8907.MY) M

EG

Price updated at 12 Dec 2024 17:31

Last: 2.240	Change: -0.050	Volume: 10,976			
Last: 2.240	Change (%): -2.18	Range: 2.230 - 2.340			
TA Scanner Results based on historical data up to 12 Dec 2024					

Condition	Signal	Explanation
Bollinger Band: High Above Upper Bollinger Band	Neutral	 High above upper bollinger band(14,2). Average volume(5) is above 100,000.
Price: New 52 Week High	Long	 Stock reach a new 52 week high. Average volume(30) is above 50000.
Volume: 10 Days large value Buy Up trade	Long	 1. 150K value Buy Up greater than Sell Down by 20% for 10 days. 2. 50K-100K value Buy Up greater than Sell Down by 20% for 10 days. 3. Average volume(10) is above 1000000
Volume: 5 Days large value Buy Up trade	Long	 1. 150K value Buy Up greater than Sell Down by 20% for 5 days. 2. 50K-100K value Buy Up greater than Sell Down by 20% for 5 days. 3. Average volume(10) is above 1000000
Williams %R: Bearish Williams %R	Short	 Williams %R(26) between 0 and -20. Average volume(5) is above 100,000.

ELSOFT RESEARCH BERHAD (0090.MY)

ELSOFT

Price updated at 12 Dec 2024 17:31

0 425	Change:	-0.00	5	Volume: 7,925		
Last: 0.435	Change	(%): -1.14		Range: 0.435 - 0.445		
TA Scanner Results based on historical data up to 12 Dec 2024						
Condition		Signal		Explanation		
RSI: Short Term RSI 50 Bullish Crossover		Long	last 1	(20) crossed above 50 within the day and RSI(20) 1 day ago below 50 e last 5 days.		

Builish Crossover		for the last 5 days. 2. Volume above average volume(125). 3. Average volume(5) is above 100,000.
Volume: 10 Days large value Buy Up trade	Long	 1. 150K value Buy Up greater than Sell Down by 20% for 10 days. 2. 50K-100K value Buy Up greater than Sell Down by 20% for 10 days. 3. Average volume(10) is above 1000000
Volume: 5 Days large value Buy Up trade	Long	 1. 150K value Buy Up greater than Sell Down by 20% for 5 days. 2. 50K-100K value Buy Up greater than Sell Down by 20% for 5 days. 3. Average volume(10) is above 1000000
Volume: Volume Spike	Long	 Volume is more than 500% above average volume(10). Volume above 200000. Close price above 0.10

Disclaimer:

The information on this page is provided as a service to readers. It does not constitute financial advice and/or any investment recommendations. Past performance is not indicative of future results. We assume no liability for damages resulting from or arising out of the use of such information. It would be best if you did your own research to make your personal investment decisions wisely or consult a licenced investment advisor.

LONG COMPANIES



MR D.I.Y. GROUP (M) BERHAD (5296.MY) M

MRDIY

Price updated at 12 Dec 2024 17:31

Change: +0.010 Volume: **37,537** Last: 1.820 Range: **1.800 - 1.830** Change (%): **+0.55**

TA Scanner Results based on historical data up to 12 Dec 2024

Condition	Signal	Explanation
Bollinger Band: Bearish Short Term Volatility Breakout and Trending	Short	 Close price below lower bollinger band(33,1). Volume above average volume(10). Average volume(10) is above 300,000.
MACD: Bullish MACD Divergence	Long	 Close price is decreasing for the last 3 days. MACD(12,26) diff line is increasing for the last 3 days.
Volume: 5 Days large value Buy Up trade	Long	 1. 150K value Buy Up greater than Sell Down by 20% for 5 days. 2. 50K-100K value Buy Up greater than Sell Down by 20% for 5 days. 3. Average volume(10) is above 1000000
Williams %R: Bullish Williams %R	Long	1. Williams %R(26) between -80 and -100. 2. Average volume(5) is above 100,000.

KINERGY ADVANCEMENT **Y** BERHAD (0193.MY)

KAB

Price updated at 12 Dec 2024 17:31

Last: 0.345	Change: +0.005	Volume: 78,834
Last: U.343	Change (%): +1.47	Range: 0.340 - 0.350ss
TA Scanner Resul	ts based on historical data	$a_{\rm LID}$ to 12 Dec 2024

TA Scanner Results based	on historia	cal data up to 12 Dec 2024
Condition	Signal	Explanation
MA: Medium Term Bullish Moving Average Crossover	Long	MA(25) crossed above MA(50) within the last 1 day.
Volume: 10 Days large value Buy Up trade	Long	 1. 150K value Buy Up greater than Sell Down by 20% for 10 days. 2. 50K-100K value Buy Up greater than Sell Down by 20% for 10 days. 3. Average volume(10) is above 1000000
Volume: 5 Days large value Buy Up trade	Long	 1. 150K value Buy Up greater than Sell Down by 20% for 5 days. 2. 50K-100K value Buy Up greater than Sell Down by 20% for 5 days. 3. Average volume(10) is above 1000000

Disclaimer: The information on this page is provided as a service to readers. It does ot constitute financial advice and/or any investment recommendations Past performance is not indicative of future results. We assume no liability for damages resulting from or arising out of the use of such information. It would be best if you did your own research to make your personal

investment decisions wisely or consult a licenced investment advisor.

LANDMARKS BERHAD (1643.MY)

LANDMRK

Price updated at ?	12 Dec 20)24 17:31		
Last: 0.165	Change:	-		Volume: 1,000
Last: U. 103	Change	(%): -		Range: 0.165 - 0.165
TA Scanner Resu	lts based	on histori	cal dat	a up to 12 Dec 2024
Condition	ı	Signal		Explanation
DM: Bullish Direct Movement	ional	Long	-DI(14) crossed below +DI(14)
MA: Bullish Price Crossover		Long	withir 2. Pre	ose price crossed above MA(40) In the last 1 day. Evious day close price is below the 0) for the last 5 days
MACD: Bullish MA Crossover	CD	Long	the M	CD(12,26) diff line crossed above ACD(12,26) signal line. CD Histogram(12,26) is above 0.
Parabolic SAR: Be Parabolic SAR Rev		Neutral	price	rabolic SAR 1 day ago above close 1 day ago for the last 5 days. rabolic SAR below close price

CAPITAL A BERHAD (5099.MY) M

CAPITALA

Price updated at 7	12 Dec 20)24 17:31				
Last 0.995	Change:	-0.015	5	Volume: 71,788		
Last: 0.993	Change	(%): -1. 4	49	Range: 0.995 - 1.020		
TA Scanner Resul	ts based	on historio	cal data	up to 12 Dec 2024		
Condition	1	Signal	Explanation			
Candlestick: Bullis Engulfing	sh	Long	Bullish:	Engulfing		
MA: Bullish Price Crossover		Long	within t 2. Prev	e price crossed above MA(40) he last 1 day. ious day close price is below the) for the last 5 days		
Volume: 5 Days la Buy Up trade	rge value	Long	Down b 2. 50K- Sell Do	C value Buy Up greater than Sell by 20% for 5 days. 100K value Buy Up greater than wn by 20% for 5 days. age volume(10) is above 1000000		

HARBOUR-LINK GROUP BERHAD MĨ (2062.MY)

HARBOUR

Last: 1.430

Price updated at 12 Dec 2024 17:31

Chan

nge: -0.010	Volume: 3,281
nge (%): -0.69	Range: 1.420 - 1.440

Chan TA Scanner Results based on historical data up to 12 Dec 2024

Condition	Signal	Explanation					
Bollinger Band: Low Below Lower Bollinger Band	Neutral	 Low below lower bollinger band(14,2). Average volume(5) is above 100,000. 					
CCI: Bullish CCI Oversold And Reversing	Long	 CCI(26) below -100 and CCI(26) 1 day ago decreasing for the last 3 days. CCI(26) above CCI(26) 1 day ago 					
Candlestick: Bullish Hammer	Long	Bullish: Hammer					
Williams %R: Bullish Williams %R	Long	 Williams %R(26) between -80 and -100. Average volume(5) is above 100,000. 					



Dato' Eu Hong Chew Former Group CEO i-Berhad Non-Executive Director

He has been associated with the Sumurwang Group for many years charting the path for its manufacturing arm, firstly under Dreamland Holdings Berhad and the subsequent acquisition of I-Berhad.

Before that, he was with PA Management Consulting for a decade where he was the Director of Studies for the Cranfield PA MBA Programme in Malaysia.

Educated at the Royal Military College, Dato' Eu has an engineering degree from the University of Glasgow, and a MBA from the University of Bradford, UK.

Is there an investment opportunity in **STEELCASE**

SUMMARY

- Steelcase Inc. (NYSE SCS) is undergoing a turnaround after a challenging decade of little revenue growth.
- The company has seen volatile profits and a decline in key metrics like operating margin and asset turnover, although it has improved its contribution margin and controlled expenses.

Disclaimer: This article is written for informational purposes only. It does not constitute a solicitation, offer, advice, counseling or recommendation to buy or sell. As such it is not intended to promote the purchase of shares in any way. As a reminder, any type of asset has a risk factor and needs to be evaluated from multiple perspectives. Therefore, any investment decision and the associated risk remains with the investor. The views expressed here are entirely the writer's own.

 Steelcase is financially sound, with positive cash flow and a favourable debt ratio. Its estimated intrinsic value suggests a margin of safety for investors.

BACKGROUND

Steelcase designs and provides innovative furniture and architectural solutions globally. It sells its products through a network of dealers and caters to consumers through web-based and retail distribution channels. In 2023, the Americas (North America, the Caribbean Islands, and Latin America) accounted for about 72% of the total revenue and almost all operating income. The past decade has been a very challenging one for Steelcase. As I will show in the later sections, Steelcase is undergoing a turnaround.

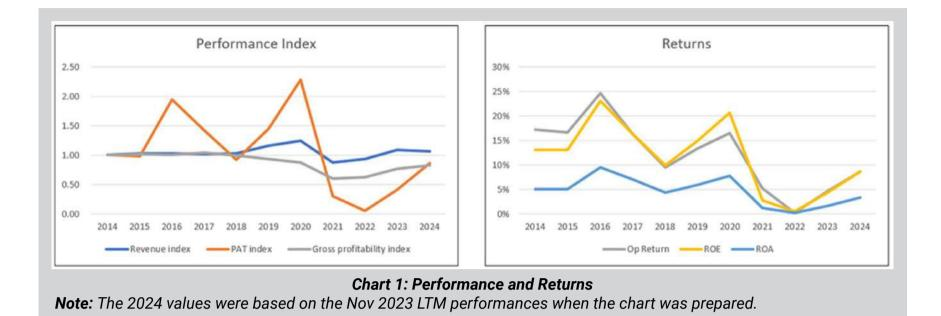
OPERATING PERFORMANCE

Over the past decade, there was hardly any revenue growth, and its PAT had been very volatile. Correspondingly, its returns were also volatile. Refer to Chart 1.

From 2016 to 2018 and again from 2020 to 2022, the company's profits declined.

- In 2016, profits were boosted by the reversal of a valuation allowance and a gain from the partial sale of an investment in an unconsolidated affiliate. However, in 2018, profits dropped because costs were higher.
- The decline in 2021 and 2022 was mainly due to COVID-19 and supply chain issues.

The good news is that profits and revenue have bounced back and are now close to where they were in 2014.



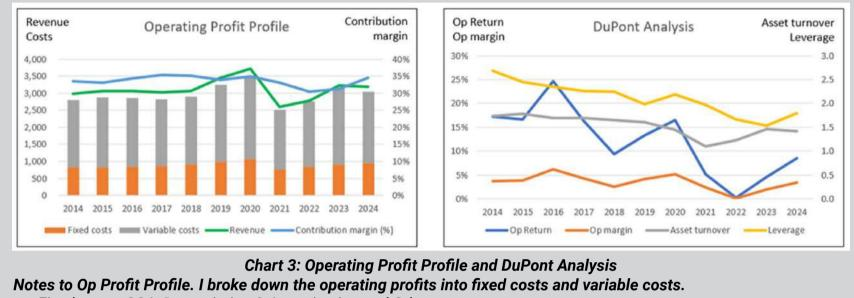
However, in 2024, the company's capital efficiency is still not as good as it was in 2014 when looking at key measures like gross profitability, and several return metrics. I also found that from 2014 to 2024, there was no growth in the key DuPont metrics.

- The operating margin went down by 1.0% each year.
- The asset turnover also dropped because revenue only grew by 0.6% each year, while total assets grew by 2.7% each year.
- Leverage decreased by 3.9% each year since the debt was increasing faster than the total assets.

But there were two good things for Steelcase, as shown in Chart 2:

- **Contribution margin recovery:** The contribution margin improved, reaching 34.5% in 2024 compared to 33.5% in 2014.
- Control of expenses: The company has kept its Selling, General, and Administration (SGA) expenses in check, with an SGA margin of 25.8% in 2024 compared to 25.3% in 2014.

However, the decline in asset turnover and leverage is linked to the company's acquisitions, which management can control. So, there is still hope for improving these areas. Overall, for Steelcase to return to its stronger performance, it needs to not only improve its operating efficiency but also focus on growing its revenue.



- Fixed cost = SGA, Depreciation & Amortization and Others.
- Variable cost = Cost of Sales Depreciation & Amortization.
- Contribution = Revenue Variable Cost.
- Contribution margin = Contribution/Revenue.

REVENUE GROWTH

From 2014 to 2023, Steelcase's revenue increased by USD244 million, with organic growth accounting for USD233 million, which is about 0.8% per year. During this same period, Steelcase invested around USD646 million in net capital expenditures, which is nearly 2.8 times the organic revenue growth. This suggests that the investment-to-growth ratio is not favourable.

Additionally, the company spent USD374 million on net acquisitions. When you subtract the organic growth from the total revenue increase, only USD11 million is left. This meant most of the low growth came from acquisitions, divestitures, and currency changes. This raises concerns about whether the acquisitions have created real value for the company. Given the above, I would rate Steelcase's revenue growth as poor. Even if we ignore the Covid-19 period, from 2014 to 2019, Steelcase's revenue grew at 2.9% CAGR. This was poor compared to the market growth rate. "*The office furniture market in the US to grow at a CAGR of 11.27%, in terms of consumption, over the period* 2014-2019." Business Wire News.

On a positive note, the office furniture industry is still growing. According to market research reports, the U.S. market is expected to grow at a rate of 5.1% per year until 2030. Globally, the furniture market is projected to grow at a CAGR of 7.5%. However, while this is not a sunset industry, growth may be limited due to the rise of remote work. Steelcase is trying to turn things around, but there are not many external factors boosting its growth at the moment.

FINANCIAL POSITION

I would rate Steelcase as financially sound based on the following:

• It has a 40% debt-capital ratio as of Aug 2024. According to the Damodaran dataset for Jan 2024, the debt-capital ratio for the US furniture/home furnishing sector was 32 %. It was 34%

for the office equipment and services sector.

 As of Aug 2024, it had USD336 million in cash. This was about 15% of its total assets.

(USD m)	(LICD)
(050 11)	(USD m)
1,730	
140	
308	
	967
	668
	374
	169
2,178	2,178
	140 308

- From 2014 to 2024, it generated positive cash flow from operations every year. During this period, it generated USD1.7 billion in cash flow from operations compared to a net income of USD1.0 billion. This is a good cash conversion ratio.
- It has a good capital allocation track record. Refer to Table 1 which shows the sources and uses of funds from 2014 to 2024. The cash flow from operations was sufficient to fund its CAPEX, dividends, and share buybacks.

VALUATION

In valuing Steelcase, I adopted the following picture:

- This is not a high-growth company: Over the past 11 years, organic growth has been offset by divestitures and currency effects. From a conservative perspective, it is better to look at its Earning Power Value ("EPV") with the 2024 revenue as the base.
- The company is undergoing a turnaround: As such it may be better to consider its average margins and capital turnover ratio over the past 11 years period. Turnaround generally takes longer than expected. I used the "normalized" margins rather than the latest one.

Based on the above I estimated the EPV of Steelcase to be USD19 per share. Refer to the original article for the details and other assumptions. With a market price of USD13 per share (5 March 2024), there is more than a 30% margin of safety.

VALUATION RISKS AND LIMITATIONS

I have taken a conservative view by assuming no growth for Steelcase. If I were to assume some growth, I would use a singlestage model, which suggests an intrinsic value of USD30 per share with a perpetual growth rate of 4%. The good news is that there is a margin of safety even under these conservative assumptions. In reality, some growth is likely.

Over the past 11 years, Steelcase has paid an average dividend of about USD0.47 per share. At the current market price of USD13 per share, this gives a dividend yield of 3.6%. While it's not the highest yield, it is decent while investors wait for potential capital gains.

Lastly, my valuation does not assume any improvement in Steelcase's revenue and margins during its turnaround. This can be seen as an additional "qualitative" margin of safety.

CONCLUSION

Steelcase faced significant challenges over the past decade. The company is currently undergoing a turnaround. While revenue increased by USD244 million from 2014 to 2023, most of this growth came from organic sources and acquisitions, raising concerns about the overall effectiveness of these investments. Key metrics such as operating margin and asset turnover have declined.

But there are positive points:

- The company is financially sound.
- This is not a sunset sector.
- Its SGA margins did not deteriorate and there are signs of improving contribution margin.

BEHIND THE TICKER: DECODING COMPANY FUNDAMENTALS

My valuation suggests that Steelcase's intrinsic value exceeds its market price, offering a margin of safety for investors. Overall, while Steelcase has the potential for recovery, it must focus on improving operational efficiency and capitalizing on growth opportunities in a changing market landscape.

I am a long-term value investor who has held onto stocks for more than 5 years. My analysis and valuation are from such a perspective. I consider quarterly results "noisy" and focus on long-term trends.

This article was repurposed from my article "Steelcase: A Challenging Turnaround Case" which was first published in Seeking Alpha. Refer to this link for more of my insights on other US companies.

Disclaimer: This article is written for informational purposes only. It does not constitute a solicitation, offer, advice, counseling or recommendation to buy or sell. As such it is not intended to promote the purchase of shares in any way. As a reminder, any type of asset has a risk factor and needs to be evaluated from multiple perspectives. Therefore, any investment decision and the associated risk remains with the investor. The views expressed here are entirely the writer's own.



GUIDE

画 照

FRIDAY DECEMBER 13 2024 Invest | 26



UNLOCK THE SECRET OF WEALTH

DO YOU REALLY WANT TO MASTER VALUE INVESTING



SEE HOW TO GET HIGHER RETURNS WITH LOWER RISK

STRONG DIGITAL ECOSYSTEM WILL HELP ELEVATE **MALAYSIA TO HIGH-INCOME NATION STATUS** - PM ANWAR

ccording to Prime Minister Datuk Seri Anwar Ibrahim, building a strong digital ecosystem through the establishment of the National Artificial Intelligence Office (NAIO) is a must in a bid to elevate Malaysia to a high-income nation status. Speaking at the NAIO launch on Thursday, he said this is because the status of a high-income nation can only be achieved if driven by digital use.

He added, "Some 20, 30 years ago when I helmed the Ministry of Finance, these things were only considered an initiative, a beginning, but it has now become a must that is called empowerment. That is why I once again emphasise why we (Malaysia) are among the first few countries in the world to have

FRIDAY DECEMBER 13 2024 Invest 29

a Digital Ministry because this will determine the success of our country."

The PM also described the establishment of NAIO as a historic moment and a testament to the country's determination and commitment to implementing digital transformation, thus driving Malaysia to the level of an innovative country.

MICROSOFT LAUNCHES AIFORMYFUTURE TO EQUIP 800,000 MALAYSIANS WITH AI SKILLS BY END-2025

icrosoft has launched "AI for Malaysia's Future" (AIForMYFuture), an initiative aimed at equipping 800,000 Malaysians with skills in artificial intelligence by the end of 2025. This was announced at the Microsoft Cloud and AI Summit Malaysia in Kuala Lumpur this week. AlForMYFuture supports broader efforts by the government to upskill and reskill the Malaysian workforce and ensuring a robust talent pipeline for AI-related jobs. This includes working closely with Malaysia's National AI Office (NAIO), led by the Ministry of Digital, in advancing the AI agenda through cross-sector collaborations.

According to Digital Minister Gobind Singh Deo, when public and private sectors collaborate in AI transformation, then AI can truly scale in Malaysia – from the agriculture sector in the north to the semiconductor industry in Penang as well as businesses in urban centres and entrepreneurs across the nation – resulting in smart economic hubs and a conducive AI ecosystem – one which fosters local innovation, creates opportunities and enables employability – and, ultimately, delivering benefits for businesses and the rakyat.

Meanwhile Microsoft Malaysia managing director Laurence Si said that Microsoft's 2024 Work Trend Index found that 84% of Malaysian knowledge workers are already using AI at work, signalling a strong opportunity to channel the enthusiasm into widespread impact. He added that the launch of AIForMYFuture reinforces their commitment to equipping Malaysians with the skills needed to be part of Malaysia's AI economy and contribute to the country's AI-powered growth journey.

Through AIForMYFuture, Microsoft will collaborate with a broad cross-section of stakeholders including government, industry, education and civil society to drive AI skilling opportunities at all levels of society. It will offer tailored learning experiences for diverse groups of people – from government officials and civil servants, professionals in key industries, teachers, students, underserved and marginalised communities, to general job seekers and employees looking to upskill. As part of the initiative, Microsoft will work with multiple partners, including Biji-Biji Initiative, HRD Corp, International Women's Federation of Commerce and Industry Malaysia (IWFCIM), Jobstreet by SEEK, MyDIGITAL Corporation, National TVET Council Secretariat, and Talent Corporation Malaysia Bhd.

The AIForMYFuture commitment builds on Microsoft's recent skilling initiatives in Malaysia, including the success of providing digital skills to more than 1.53 million Malaysians by 2023, as part of the Bersama Malaysia initiative. Earlier this year, Microsoft introduced the AI TEACH Malaysia programme with Biji-Biji Initiative to equip TVET educators and students with AI skills. To ensure inclusive skilling, Microsoft is also partnering with IWFCIM for the Ready4AI&Security programme, supporting women in building careers in AI and cybersecurity. As of October, more than 73,000 people had benefited from these programmes.



NINE-MONTH APPROVED INVESTMENTS UP 10.7% Y-O-Y TO RM254.7 BILLION - ZAFRUL

A coording to Investment, Trade and Industry Minister Tengku Datuk Seri Zafrul Abdul Aziz, the approved investments of RM254.7 billion for the first nine months of 2024 underscore investors' unwavering confidence in Malaysia's economic policies and direction.

In a statement, he mentioned that the 10.7% y-o-y growth and the creation of over 159,000 jobs speak volumes of Malaysia's strategic frameworks and the government's concerted efforts to attract high-impact investments for sustainable growth. Malaysia's policy consistency and adaptability have encouraged investors to implement longer-term commitments while equipping the country with the capacity to navigate evolving global challenges effectively.

He said that as we progress towards our goal of becoming one of the top 30 global economies by 2033, the Madani Government is steadfast in its commitment to fostering an environment where

MARKET SENTIMENTS

FRIDAY DECEMBER 13 2024 Invest 33

both domestic and international investors can thrive. Our focus extends beyond achieving investment targets and we are laying the foundation for a sustainable and inclusive economy that will empower all Malaysians.

According to Malaysian Investment Development Authority (MIDA) CEO Datuk Sikh Shamsul Ibrahim Sikh Abdul Majid, the agency is committed to ensuring these investments translate into tangible economic benefits, quality job opportunities, and longterm prosperity. MIDA has seen a remarkable value of approved investments in the 9M'24, reflecting its strategic commitment to building a thriving, innovation-driven economy. The continued growth in domestic investments highlights the strong confidence of local businesses in Malaysia's robust investment ecosystem. He added that as we approach the end of the year, MITI and MIDA's priority remains focused on enhancing Malaysia's competitiveness in an ever-evolving global market.

Domestic investments led the way, accounting for 58.1% of the total approved investments in 9M'24, valued at RM148 billion, while foreign investors contributed RM106.7 billion, or 41.9%. Domestic businesses rose and displayed commendable resilience despite current challenging times. This healthy ratio between robust domestic participation and strong foreign interest forms a solid foundation for Malaysia's future economic growth and resilience.

Selangor (RM66.8 billion in approved investments), Kuala Lumpur (RM63.9 billion), Kedah (RM34.0 billion), Penang (RM22.6 billion) and Johor (RM18.1 billion) were the top-performing states. Germany (RM30.9 billion), China (RM10.8 billion), USA (RM8.4 billion), Netherlands (RM4.9 billion) and Singapore (RM4.4 billion) were the top five in foreign investments.

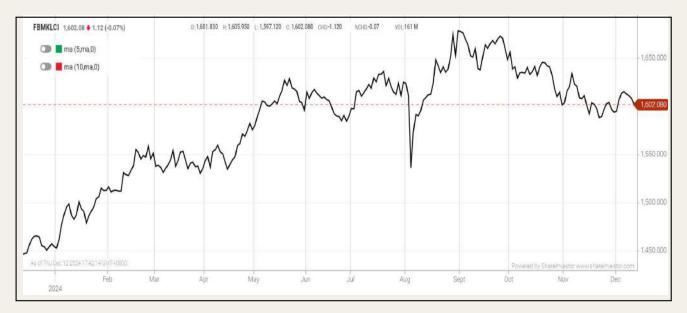
The National Investment Aspirations sectors, comprising electrical and electronics, pharmaceuticals, digital economy, aerospace and chemicals, were the key catalysts for economic transformation. The sectors secured RM119.9 billion involving 882 high-impact projects and are expected to create 55,892 skilled jobs. The services sector continues to drive Malaysia's economic growth, with RM160.7 billion in approved investments, or 63.1% of the total approvals. They are expected to create 100,914 new jobs. Domestic investments were instrumental in this growth, contributing RM121.5 billion, or 75.6%. Foreign investments contributed RM39.2 billion, representing 24.4%.

Top performers were information and communications at RM71.1 billion, real estate RM48.8 billion, support services RM10.3 billion, distributive trade RM8 billion and utilities RM6.8 billion.

The manufacturing sector remains the cornerstone of industrial growth, attracting RM88.8 billion in approved investments in 9M'24 with foreign investments leading the way, contributing RM66.9 billion (75.4%), while domestic investments accounted for RM21.9 billion (24.6%).

EYE ON THE MARKETS

On Thursday (12Dec), the Ringgit closed at 4.4380 against the USD and 3.3018 to the Sing Dollar. On Monday (09Dec), the FBM KLCI opened at 1610.62. As at Thursday (12Dec) 5:00pm, the FBM KLCI closed down 8.54 points at 1602.08. Over in US, the overnight Dow Jones Industrial Average closed down 234.44 points (-0.53%) to 43,914.12 whilst the NASDAQ shed 129.70 points (-0.65%) to 19,905.19.



KLCI 1 Year Chart

REGIONAL MARKETS

Over 5 Trading Days (as at Wednesday)





ShareInvestor WebPro (www.shareinvestor.com/my)

- 1. Price > Stock Prices
 2. Select Market: NASDAQ / NYSE / IDX / SET / HKEX / SGX (One bourse at a time)
 3. select Stocks Tab
- select Ranking Top Gainers or Top Losers (Over 5 Trading Days)
 Mouse over Column Layout > select Edit Customs > select Name > select Last Done Price > select 5 Days
- Change > select 52 Weeks High > select 52 Weeks Low > Mouse Over Column Layout > select Custom

NASDAQ (USD)											
	Top Gainers				Т	Top Losers					
Name	Last Done	Change Over 5 Days	52 Weeks High	52 Weeks Low	Name	Last Done	Change Over 5 Days	52 Weeks High	52 Weeks Low		
TESLA INC	424.770	+66.840	404.800	138.803	FIRST CITIZENS BANCSHARES INC NRTH	2,097.670	-100.250	2,388.780	1,363.970		
LULULEMON ATHLETICA INC	399.750	+57.480	516.390	226.010	MERCADOLIBRE INC	1,897.870	-89.560	2,161.730	1,324.990		
MONOLITHIC POWER SYSTEM INC	623.820	+42.190	959.640	546.705	SYNOPSYS INC	512.060	-75.940	629.380	457.515		
SITIME CORPORATION	261.030	+37.610	253.510	72.390	SEZZLE INC	320.060	-48.490	477.525	11.060		
ULTA BEAUTY INC	430.090	+30.280	574.760	318.170	AXON ENTERPRISE INC	642.450	-47.330	698.670	238.070		

NYSE (USD)											
	Top Gaine	rs				Top Losers					
Name	Last Done	Change Over 5 Days	52 Weeks High	52 Weeks Low	Name	Last Done	Change Over 5 Days	52 Weeks High	52 Weeks Low		
AUTOZONE INC	3,342.720	+152.650	3,416.710	2,510.000	BERKSHIRE HATHAWAY INC	690,666.000	-13,740.000	741,971.390	538,260.010		
BIGLARI HOLDINGS INC	1,132.130	+32.130	1,149.990	750.000	NVR INC	8,848.690	-201.270	9,964.770	6,500.610		
SERVICENOW INC	1,147.180	+24.050	1,147.370	637.990	TEXAS PACIFIC LAND CORPORATION	1,207.000	-180.920	1,769.140	467.617		
RH	398.950	+22.880	400.490	212.430	FAIR ISAAC CORP	2,196.050	-179.780	2,402.515	1,105.650		
BLACKROCK INC	1,065.260	+20.480	1,082.450	745.551	UNITEDHEALTH GROUP INC	533.530	-77.260	630.730	436.380		

		IDX (Rupiah)											
	Top Gain	ers				Top Losers							
Name La	Last Done	Change Over 5 Days	52 Weeks High	52 Weeks Low	Name	Last Done	Change Over 5 Days	52 Weeks High	52 Weeks Low				
PANTAI INDAH KAPUK DUA TBK 1	19,100.000	+3,925.000	19,650.000	4,280.000	DCI INDONESIA TBK	42,500.000	-2,025.000	63,800.000	32,525.000				
PETROSEA 2	26,400.000	+3,225.000	26,725.000	3,940.000	MULTIPOLAR TECHNOLGY TBK	20,550.000	-1,350.000	37,000.000	1,185.000				
DIAN SWASTATIKA SENTOSA TBK	39,775.000	+1,775.000	48,250.000	6,870.000	MERATUS JASA PRIMA	5,700.000	-1,000.000	7,850.000	50.000				
JAKARTA SETIABUDI INTERNASI-	10.800.000	+1.625.000	11,250.000	910.000	SIANTAR TOP	12,500.000	-700.000	17,000.000	9,300.000				
					GOLDEN ENERGY MINES TBK	10,850.000	-500.000	18,800.000	5,475.000				
BARITO RENEWABLES ENERGY TBK	8,400.000	+925.000	12,200.000	3,930.000									

SET (Thai Baht)											
Top Gainers						Top Losers					
Name	Last Done	Change Over 5 Days	52 Weeks High	52 Weeks Low	Name		Last Done	Change Over 5 Days	52 Weeks High	52 Weeks Low	
OHTL	356.000	+10.000	486.000	340.000	SSC		49.500	-13.000	63.500	31.500	
CBG	80.250	+2.500	86.250	61.250	ВН		199.500	-11.500	284.000	198.500	
HL	11.200	+2.300	12.600	7.100	SCC		173.000	-10.000	307.000	172.500	
LTS	17.600	+2.200	18.700	5.450	СНОТІ		66.000	-7.750	133.000	58.250	
ТТІ	27.750	+1.750	34.000	22.200	ВСТ		66.250	-3.750	76.750	54.000	

HKEX (HKD)												
Top Gainers						Top Losers						
Name	Last Done	Change Over 5 Days	52 Weeks High	52 Weeks Low	S Name		Last Done	Change Over 5 Days	52 Weeks High	52 Weeks Low		
MAO GEPING (1318)	51.950	+51.320	57.200	47.650		BEIGENE (6160)	111.000	-12.100	153.000	75.450		
MARKETINGFORCE (2556)	139.200	+34.200	141.800	45.000		SINOSYNERGY (9663)	10.400	-8.600	26.450	9.990		
TRIP.COM-S (9961)	561.500	+32.000	598.000	258.200		MANULIFE-S (945)	244.000	-5.200	255.000	159.600		
UBTECH ROBOTICS (9880)	103.600	+19.150	328.000	69.800		DEKON AGR (2419)	32.350	-5.150	62.000	31.050		
FOURTH PARADIGM (6682)	55.750	+16.300	115.000	18.800		EASOU TECH (2550)	6.580	-4.240	67.250	6.000		

SGX (SGD)												
	Top Gainers					Top Losers						
Name	Last Done	Change Over 5 Days	52 Weeks High	52 Weeks Low	Name	Last Done	Change Over 5 Days	52 Weeks High	52 Weeks Low			
UOB	37.100	+0.450	37.260	27.330	JMH USD	43.710	-1.290	46.430	33.720			
OCBC BANK	16.630	+0.330	16.900	12.270	SGX	12.400	-0.350	13.090	8.870			
YZJ SHIPBLDG SGD	2.750	+0.170	2.800	1.400	JARDINE C&C	29.110	-0.240	30.100	23.760			
HAI LECK	0.540	+0.130	0.545	0.310	POWERMATIC DATA	2.970	-0.190	3.931	2.709			
SEMBCORP IND	5.610	+0.110	5.870	4.350	DFIRG USD	2.360	-0.180	2.610	1.710			

Disclaimer: The information on this page is provided as a service to readers. It does not constitute financial advice and/or any investment recommendations. Past performance is not indicative of future results. We assume no liability for damages resulting from or arising out of the use of such information. It would be best if you did your own research to make your personal investment decisions wisely or consult a licenced investment advisor.

From MSWG's The Observer





s an affected listed issuer under Paragraph 8.03A of the LR, clock is ticking for Pertama Digital to submit a regularisation plan to the relevant authorities by 9 February 2025. With only two months left, the pressure is mounting for the Board and management.

CLOCK TICKING FOR PERTAMA DIGITAL

Suffice it to say that 2024 has been a tumultuous year for Pertama Digital Berhad, marked by an overturn of concession suspension, volatile share price movements, and lastly, an unusual market activity (UMA) query from regulator. The Company has experienced meteoric rises and devastating falls, making it nothing short of a roller coaster ride. As the year draws to a close, Pertama Digital is not out of the woods yet. Now, the Company's immediate priority is to submit a regularisation plan to regulators by 9 February 2025 to address its status as an affected issuer under Paragraph 8.03A of the Bursa Malaysia Listing Requirements (LR). This classification stems from an inadequate level of operations required to maintain its listing status.

Pertama Digital, formerly known as Sinotop Holdings Berhad, was known to be involved in the textile business with significant operations in China. In August 2020, the Company divested its textile operations and pivoted to mobile and digital solutions through the acquisition of a 51% stake in Television Airtime Services Sdn Bhd (TAS). TAS holds an 80% stake in DAPAT Vista (M) Sdn Bhd, the operator of the eJamin digital bail payment platform and the MyPay mobile payment app.

In line with this strategic shift, the Company renamed itself Pertama Digital to reflect its renewed focus on the fintech and government tech sectors. However, following the disposal of the entire equity interest in Be Top Group Limited – a China-based textile arm - on 10 August 2022, Pertama Digital was classified as an affected listed issuer under Paragraph 8.03A of the LR. The sale was considered a disposal of major business by the Company, leaving it the possibility of trading suspension or delisting according to LR.

As an affected listed issuer, Pertama Digital is required to regularise its condition within the next 12 months (from the date of the first announcement) by submitting a regularisation plan to the relevant authorities and obtaining their approval to implement the plan. After receiving an initial 12-month extension until 9 August 2024, the Company sought a second extension of 12 months, which Bursa Malaysia only granted an additional six months until 9 February 2025.

PINNING HOPES ON KRIDENTIA TECH

Pertama Digital's lifeline now hinges on the potential acquisition of Kridentia Tech Sdn Bhd (KT). The utmost priority for the Board and management is to enter into a definitive agreement and finalise the acquisition, as outlined in an MOU signed with Kridentia Holdings Sdn Bhd on 28 August 2024.

KT, described as having "impressive top-line performance, sound EBITDA and consistent profitability", is an integral part of Pertama Digital's broader regularisation plan, which the Company targets to submit by year-end. While Pertama Digital remains optimistic about the acquisition, the patience of shareholders and regulators might be waning, adding urgency to the situation.

With only two months left, the pressure is mounting. Notably, this marks the second extension granted to the digital services provider by Bursa Malaysia. Failure to submit a regularisation plan within the stipulated timeline could lead to trading suspension or eventual delisting from the stock exchange.

MULTIPLE SETBACKS

This year has been fraught with challenges for Pertama Digital. On 16 May 2024, Pertama Digital shocked the market with an announcement that the e-Jamin digital bail payment system would be suspended following a directive from the Chief Registrar of the Federal Court (DOJ). The directive instructed a reversion to the conventional bail process from 19 May onwards and mandated the transfer of bail funds to the Prime Minister's Consolidated Fund.

News of the suspension dealt a significant blow to the Company, as e-Jamin has been a cornerstone of its operations. In the absence of a core business, e-Jamin has been the key revenue driver for the Group. Although the Legal Affairs Division of the Prime Minister's Department later clarified that the e-Jamin services would continue in applicable courts in Malaysia, the initial

FRIDAY DECEMBER 13 2024 Invest 39

announcement already cast uncertainties among investors and sent jittery across the market.

Adding to its woes, Pertama Digital's fateful journey continued with a catastrophic decline in share prices in late September 2024. After trading at RM2.10 on 26 September, the stock plummeted to just 24.5 sen by 9 October - a staggering 88% drop in just two weeks. This precipitous drop was particularly perplexing, as the company claimed to be "unaware of the reasons" behind it in its response to Bursa Malaysia's UMA query. No wonder they say the stock market is not for the faint-hearted. It is indeed terrifying to see one's wealth dissipate by 90% within a fortnight.

Pertama Digital's share prices recorded a remarkable rally since early 2022, rising from 60 sen to an all-time high of RM4.65 on 20 November 2023, representing a 675% gain in just two years. However, the uptrend reversed sharply by late 2023. By the end of 2023, its share price already fell to around RM2.60, a 44% decline from the all-time high level within a month. Its share prices largely hovered around RM2.10 to RM2.60 during 2024 till the tragic downfall occurred.

Against the share prices, Pertama Digital's financial performance has been nothing but lacklustre. The Company has been incurring losses from continuing operations for the past five years. In FY2023, its losses widened to RM10.52 million against a lower revenue of RM6.18 million.

ltem	Classification	FY2023	FY2022	18-month FPE2022^	FY2020	FY2019
		RM'000	RM'000	RM'000	RM'000	RM'000
Revenue	Continuing operation	6,182	8,779	8,277	8,651	16,236
	Discontinued operation *	8	18	104,425	93,887	109,876
Profit / (Loss) for	Continuing operation	(10,521)	(9,918)	(27,409)	(851)	(1,097)
the financial year/period	Discontinued operation	÷.	(28,094)	13,937	2,924	(72,770)

Pertama Digital's financial performance FY2019 - FY2023

Note:

^ Pertama Digital changed its financial year end from 30 June 2020 to 31 December 2021

* Revenue from discontinued operation referred to revenue and disposal of Be Top Group Limited Source: Pertama Digital Annual Report The prolonged underperformance highlights a significant detachment between its fundamentals and the meteoric rise in share prices. Perhaps true to the adage, what goes up must come down, and share price surges unsupported by strong fundamentals resemble castles in the sky; they eventually crumble under the weight of reality. For now, all eyes are on the submission and successful implementation of a regularisation plan. Shareholders must also remain vigilant and closely monitor the Company's developments, especially given the looming risk of trading suspension or delisting.

Keeping a pulse on the company's financial health, regulatory compliance, and operational progress is crucial to safeguarding investments and making informed decisions in this uncertain environment.

As legendary investor Peter Lynch wisely said: "Know what you own and why you own it." This advice is particularly relevant here - understanding the company's fundamentals and strategic direction is essential before making any investment decisions.

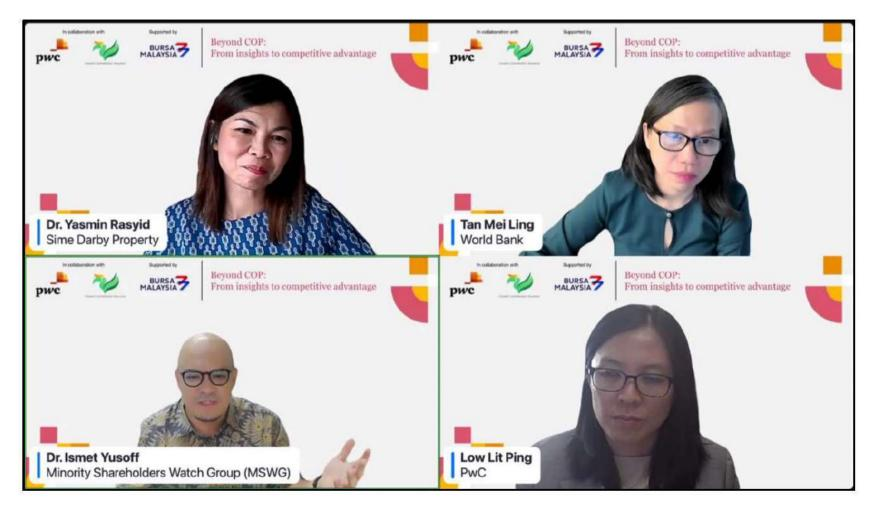
MSWG HIGHLIGHTS

MSWG ADVOCATES FOR PURPOSE-DRIVEN SUSTAINABILITY

MSWG's Chief Executive Officer, Dr Ismet Yusoff, participated as a panel member at the "Beyond COP: From Insights to Competitive Advantage" webinar, co-organized by PwC and Climate Governance Malaysia with support from Bursa Malaysia. The event convened industry leaders, policymakers, and sustainability experts to discuss strategies for achieving a net-zero economy following the recent COP29 outcomes. Dr Ismet emphasised the critical role of corporate governance and transparency in aligning Malaysian businesses with global climate goals. He spotlighted the transformative potential of the \$300 billion annual climate finance pledge and called for companies to leverage opportunities under Article 6 of the Paris Agreement to integrate carbon markets into their sustainability frameworks.

Dr Ismet also addressed the growing demand for climate accountability, particularly from younger shareholders, urging companies to shift from compliance-driven approaches to purpose-driven sustainability practices. He underscored the need for actionable, measurable strategies that align with long-term environmental, social, and governance (ESG) objectives to create meaningful impact and shareholder value.

The panel discussion, moderated by Dr Yasmin Rasyid of Sime Darby Property, explored Malaysia's challenges, such as rising energy demands and transportation emissions, while highlighting solutions including promoting renewable energy, sustainable urban mobility, and nature-based investments.



Reproduced with permission from The Observer, a weekly newsletter published by the Minority Shareholders Watch Group (MSWG). Subscribe to The Observer for free at www.mswg.org.my and follow @MSWGMalaysia on social media for the latest updates.

DEFINITION: Insider Activity shows the trades made by substantial shareholders or directors of the company. Purchases by the directors and company share buyback may indicate the share price is undervalued and brings confidence to the price trend of the share price.





ShareInvestor WebPro > Fundamental > Insider Trades > click Search tab > Select Bursa > click Stock name > scroll up and leave at <Select Counter> Type Date Range for Announcement Date > click Search

Invest |42

Name Name </th <th>Notice Period is Utst Decei</th> <th>mber 2024 –</th> <th>07th December 2024</th> <th></th> <th></th> <th></th> <th>Notice Period is 01st Dece</th> <th>ember 2024 -</th> <th>0/til December 2024</th> <th></th> <th></th> <th></th>	Notice Period is Utst Decei	mber 2024 –	07th December 2024				Notice Period is 01st Dece	ember 2024 -	0/til December 2024			
Dec matrix Dec matrix <thdec matrix<="" th=""> Dec matrix Dec mat</thdec>		01			No. of Sha	ares After		01			No. of Sha	ares After
Image Image <t< th=""><th></th><th></th><th>Buyer/ Seller Name [Classification]</th><th>(Sold) ['000]</th><th>Trade</th><th>['000]</th><th>Effective Change Date</th><th></th><th>Buyer/ Seller Name [Classification]</th><th>(Sold) ['000]</th><th>Trade</th><th>['000]</th></t<>			Buyer/ Seller Name [Classification]	(Sold) ['000]	Trade	['000]	Effective Change Date		Buyer/ Seller Name [Classification]	(Sold) ['000]	Trade	['000]
Image Image <t< td=""><td></td><td>Name</td><td></td><td>Total</td><td>Total</td><td>% Held</td><td></td><td>Name</td><td></td><td>Total</td><td>Total</td><td>% Held</td></t<>		Name		Total	Total	% Held		Name		Total	Total	% Held
месли замедицистрание заме и заме и заме и заме и заме и заме и заме и заме и заме и за	02 DEC 2024 - 03 DEC 2024	3A	MR TEO KWEE HOCK [SSH]	700	53,803	11.002	27 NOV 2024 - 27 NOV 2024	CDB	EMPLOYEES PROVIDENT FUND BOARD [SSH]	618	1,207,015	10.289
NetworkNetwo	03 DEC 2024 - 03 DEC 2024	AHB	MR TERENCE CHEAH EU LEE [DIR/CEO]	2,250	7,940	1.067	04 DEC 2024 - 04 DEC 2024	CEB	MR CHUNG CHEE YANG [SSH]	100	80,300	8.095
Image Image <t< td=""><td>06 DEC 2024 - 06 DEC 2024</td><td>AIZO</td><td>DATO ABANG ABDILLAH IZZARIM BIN TAN SRI DATUK</td><td>15,048</td><td>15,048</td><td>28</td><td>03 DEC 2024 - 04 DEC 2024</td><td>CEB</td><td>MR CHUNG CHEE YANG [SSH]</td><td>200</td><td>80,200</td><td>8.085</td></t<>	06 DEC 2024 - 06 DEC 2024	AIZO	DATO ABANG ABDILLAH IZZARIM BIN TAN SRI DATUK	15,048	15,048	28	03 DEC 2024 - 04 DEC 2024	CEB	MR CHUNG CHEE YANG [SSH]	200	80,200	8.085
Math Math <t< td=""><td></td><td></td><td></td><td></td><td></td><td></td><td>29 NOV 2024 - 02 DEC 2024</td><td>CEB</td><td>MR CHUNG CHEE YANG [SSH]</td><td>7,000</td><td>80,000</td><td>8.065</td></t<>							29 NOV 2024 - 02 DEC 2024	CEB	MR CHUNG CHEE YANG [SSH]	7,000	80,000	8.065
Name Nom Nom Nom No No Nom Nom <td></td> <td>4170</td> <td></td> <td>10.500</td> <td>10.500</td> <td>05.0</td> <td></td> <td>CEKD</td> <td></td> <td></td> <td></td> <td>65.776</td>		4170		10.500	10.500	05.0		CEKD				65.776
Math Math <t< td=""><td>06 DEC 2024 - 06 DEC 2024</td><td>AIZU</td><td></td><td>13,598</td><td>13,598</td><td>25.3</td><td></td><td></td><td></td><td></td><td></td><td>65.776</td></t<>	06 DEC 2024 - 06 DEC 2024	AIZU		13,598	13,598	25.3						65.776
Image Image <t< td=""><td>06 DEC 2024 - 06 DEC 2024</td><td>AIZO</td><td></td><td>14,598</td><td>14,598</td><td>27.16</td><td></td><td></td><td></td><td></td><td></td><td>65.776</td></t<>	06 DEC 2024 - 06 DEC 2024	AIZO		14,598	14,598	27.16						65.776
Description And And And And <th< td=""><td></td><td></td><td></td><td></td><td></td><td></td><td></td><td></td><td></td><td></td><td></td><td>65.776</td></th<>												65.776
Descri Descri <thdescri< th=""> <thdescri< th=""> <thdescri< t<="" td=""><td>27 NOV 2024 - 28 NOV 2024</td><td>ALPHA</td><td>DATO DR LEE SOON SOO [SSH]</td><td>1,206</td><td>2,153,784</td><td>44.317</td><td></td><td></td><td></td><td></td><td></td><td>65.776</td></thdescri<></thdescri<></thdescri<>	27 NOV 2024 - 28 NOV 2024	ALPHA	DATO DR LEE SOON SOO [SSH]	1,206	2,153,784	44.317						65.776
Biole Biole Week Biole Bio	27 NOV 2024 - 28 NOV 2024	ALPHA	DATO' DR LEE SOON SOO [DIR/CEO]	1,206	2,153,784	44.317						65.776
Shore Math <	03 DEC 2024 - 03 DEC 2024	AMBANK	EMPLOYEES PROVIDENT FUND BOARD [SSH]	3,140	419,887	12.684		-				15.79
Name Name </td <td>02 DEC 2024 - 02 DEC 2024</td> <td>AMBANK</td> <td>EMPLOYEES PROVIDENT FUND BOARD [SSH]</td> <td>10,708</td> <td>416,747</td> <td>12.589</td> <td></td> <td></td> <td></td> <td></td> <td></td> <td>15.79</td>	02 DEC 2024 - 02 DEC 2024	AMBANK	EMPLOYEES PROVIDENT FUND BOARD [SSH]	10,708	416,747	12.589						15.79
Name Normal Normal </td <td>29 NOV 2024 - 29 NOV 2024</td> <td>AMBANK</td> <td>EMPLOYEES PROVIDENT FUND BOARD [SSH]</td> <td>5,524</td> <td>406038</td> <td>12.265</td> <td></td> <td></td> <td></td> <td></td> <td></td> <td></td>	29 NOV 2024 - 29 NOV 2024	AMBANK	EMPLOYEES PROVIDENT FUND BOARD [SSH]	5,524	406038	12.265						
Model Model <t< td=""><td>28 NOV 2024 - 28 NOV 2024</td><td>AMBANK</td><td>EMPLOYEES PROVIDENT FUND BOARD [SSH]</td><td>17,550</td><td>400514</td><td>12.098</td><td></td><td></td><td></td><td></td><td></td><td>14.265</td></t<>	28 NOV 2024 - 28 NOV 2024	AMBANK	EMPLOYEES PROVIDENT FUND BOARD [SSH]	17,550	400514	12.098						14.265
Math Math <t< td=""><td>27 NOV 2024 - 27 NOV 2024</td><td>AMBANK</td><td>EMPLOYEES PROVIDENT FUND BOARD [SSH]</td><td>-79,649</td><td>382964</td><td>11.568</td><td></td><td></td><td></td><td></td><td></td><td>14.162</td></t<>	27 NOV 2024 - 27 NOV 2024	AMBANK	EMPLOYEES PROVIDENT FUND BOARD [SSH]	-79,649	382964	11.568						14.162
Math Math <t< td=""><td>02 DEC 2024 - 02 DEC 2024</td><td>AME</td><td>EMPLOYEES PROVIDENT FUND BOARD [SSH]</td><td>9</td><td>36,815</td><td>5.76</td><td></td><td></td><td></td><td></td><td></td><td>15.55</td></t<>	02 DEC 2024 - 02 DEC 2024	AME	EMPLOYEES PROVIDENT FUND BOARD [SSH]	9	36,815	5.76						15.55
Math Math <t< td=""><td>02 DEC 2024 - 04 DEC 2024</td><td>AME</td><td>MR TAN TECK ENG [DIR/CEO]</td><td>395</td><td>551</td><td>0.086</td><td></td><td></td><td></td><td></td><td></td><td>15.48</td></t<>	02 DEC 2024 - 04 DEC 2024	AME	MR TAN TECK ENG [DIR/CEO]	395	551	0.086						15.48
Image Image <t< td=""><td></td><td>AMWAY</td><td></td><td>-23</td><td>14,677</td><td>8.928</td><td>02 DEC 2024 - 02 DEC 2024</td><td>CIMB</td><td></td><td>-155</td><td>643,046</td><td>6</td></t<>		AMWAY		-23	14,677	8.928	02 DEC 2024 - 02 DEC 2024	CIMB		-155	643,046	6
Bit Bit <td></td> <td></td> <td></td> <td></td> <td></td> <td></td> <td>28 NOV 2024 - 28 NOV 2024</td> <td>CIMB</td> <td></td> <td>14.407</td> <td>1 642 843</td> <td>15.32</td>							28 NOV 2024 - 28 NOV 2024	CIMB		14.407	1 642 843	15.32
Mode Mode Mono Mono </td <td>02 DEC 2024 - 02 DEC 2024</td> <td>APPASIA</td> <td>MR TOH HONG CHYE [DIR/CEO]</td> <td>30,000</td> <td>348,827</td> <td>26.082</td> <td></td> <td></td> <td></td> <td></td> <td></td> <td>6</td>	02 DEC 2024 - 02 DEC 2024	APPASIA	MR TOH HONG CHYE [DIR/CEO]	30,000	348,827	26.082						6
Image Image <t< td=""><td>02 DEC 2024 - 02 DEC 2024</td><td>APPASIA</td><td>MR TOH HONG CHYE [SSH]</td><td>30,000</td><td>222,827</td><td>26.082</td><td>29 100 2024 - 29 100 2024</td><td>CIVID</td><td></td><td>29</td><td>043,201</td><td>0</td></t<>	02 DEC 2024 - 02 DEC 2024	APPASIA	MR TOH HONG CHYE [SSH]	30,000	222,827	26.082	29 100 2024 - 29 100 2024	CIVID		29	043,201	0
Image Image <t< td=""><td>04 DEC 2024 - 04 DEC 2024</td><td>ASIAFLE</td><td></td><td>-524</td><td>24,400</td><td>12.886</td><td>27 NOV 2024 - 27 NOV 2024</td><td>CIMB</td><td></td><td>19,225</td><td>1,628,436</td><td>15.19</td></t<>	04 DEC 2024 - 04 DEC 2024	ASIAFLE		-524	24,400	12.886	27 NOV 2024 - 27 NOV 2024	CIMB		19,225	1,628,436	15.19
Number Numer Numer Numer <td></td> <td>15.01</td>												15.01
Number Number of the second sec	03 DEC 2024 - 03 DEC 2024	ASIAFLE		-52	24,924	13.162						5.406
Image Image <t< td=""><td>20 NOV 2024 20 NOV 2024</td><td></td><td></td><td>-15</td><td>24.075</td><td>12 190</td><td></td><td></td><td></td><td></td><td></td><td>10.349</td></t<>	20 NOV 2024 20 NOV 2024			-15	24.075	12 190						10.349
BAD BADMEMARGAMEME BAD BAD BAD BAD <	29 NOV 2024 - 29 NOV 2024	ASIAFLE		-15	24,975	13.189						
Norma Norma <t< td=""><td>28 NOV 2024 - 28 NOV 2024</td><td>ASIAFLE</td><td></td><td>-98</td><td>24,990</td><td>13.197</td><td>04 DEC 2024 - 04 DEC 2024</td><td>CLMT</td><td></td><td>583</td><td>297,816</td><td>10.341</td></t<>	28 NOV 2024 - 28 NOV 2024	ASIAFLE		-98	24,990	13.197	04 DEC 2024 - 04 DEC 2024	CLMT		583	297,816	10.341
Normal sectorNormal sectorNorma			BUMIPUTERA [SSH]		,							
constraintintervalinte	04 DEC 2024 - 04 DEC 2024	ASIAPLY	DATO' YEO BOON LEONG [DIR/CEO]	79	214,920	22.422	29 NOV 2024 - 29 NOV 2024		DATUK WIRA CHOONG WAI HOONG [DIR/CEO]			42.551
Normal Constraint Constrai	04 DEC 2024 - 04 DEC 2024	ASIAPLY	DATO' YEO BOON LEONG [SSH]	79	214,920	22.422	29 NOV 2024 - 29 NOV 2024	CLOUDPT	DATUK WIRA CHOONG WAI HOONG [SSH]	400	226,203	42.551
NormalNorm	02 DEC 2024 - 02 DEC 2024	ASIAPLY	DATO' YEO BOON LEONG [DIR/CEO]	864	214,841	22.414	29 NOV 2024 - 29 NOV 2024	CLOUDPT	ERA JASAKITA SDN. BHD. [SSH]	400	183,130	34.449
International matrix Internat	02 DEC 2024 - 02 DEC 2024	ASIAPLY	DATO' YEO BOON LEONG [SSH]	864	214,841	22.414	29 NOV 2024 - 29 NOV 2024	CLOUDPT	MR YEW CHOONG CHEONG [DIR/CEO]	400	226,203	42.551
PhysicalInternalAndman Advertisation of the state of the stat	02 DEC 2024 - 02 DEC 2024	ATECH	KUMPULAN WANG PERSARAAN (DIPERBADANKAN)	439	22,655	5.226	29 NOV 2024 - 29 NOV 2024	CLOUDPT	MR YEW CHOONG CHEONG [SSH]	400	226,203	42.551
Image: stateImage: state<							29 NOV 2024 - 02 DEC 2024	CNERGEN	MR LYE THIM LOONG [DIR/CEO]	38	10,560	2.121
process of symbol mode of symbols mode of symbols <	29 NOV 2024 - 29 NOV 2024	ATECH		-31	22,216	5.125	03 DEC 2024 - 03 DEC 2024	CORAZA	MR PAUL HENG WENG SENG [DIR/CEO]	1,300	207,970	42.131
Part Control Number of Lange A LANAGE VALUES AND VALUES A	07.101/0004 07.101/0004	ATEOU		10	17.507	10.044	03 DEC 2024 - 03 DEC 2024	CORAZA	MR PAUL HENG WENG SENG [SSH]	1,300	207,970	42.131
IntervalInterv							03 DEC 2024 - 04 DEC 2024	CYBERE	SPECIAL FLAGSHIP HOLDINGS SDN BHD [SSH]	37	103,396	60.771
International International matrix International m	02 DEC 2024 - 04 DEC 2024	AWANTEC	LEMBAGA TABUNG AMANAH WARISAN NEGERI TERENGGANU [SSH]	128	40,761	5.171	03 DEC 2024 - 04 DEC 2024	CYBERE	TAN SRI DATO' DR PALANIAPPAN A/L RAMANATHAN	37	103,396	60.771
InternationalInternational International International International 	28 NOV 2024 - 29 NOV 2024	AWANTEC		50	40.633	5.155			CHETTIAR [DIR/CEO]			
1010 C202 + 30 C203ARITBAPORTS BWORDER TAND BOADS [54]1007.0207.7007.800 <th7.800< th="">7.8007.8007.800</th7.800<>					10,000	0.100	03 DEC 2024 - 04 DEC 2024	CYBERE		37	103,396	60.771
27 NO 2024 ANRIT DAMONDER HOUDDANDERS HOUDDERT FUND BADDENSES Solution 17.00 <t< td=""><td>03 DEC 2024 - 03 DEC 2024</td><td>AXREIT</td><td>EMPLOYEES PROVIDENT FUND BOARD [SSH]</td><td>1,000</td><td>378,325</td><td>18.818</td><td>02 DEC 2024 02 DEC 2024</td><td>OVPEDE</td><td></td><td>126</td><td>1.046</td><td>0.615</td></t<>	03 DEC 2024 - 03 DEC 2024	AXREIT	EMPLOYEES PROVIDENT FUND BOARD [SSH]	1,000	378,325	18.818	02 DEC 2024 02 DEC 2024	OVPEDE		126	1.046	0.615
00000000000000000000000000000000000	27 NOV 2024 - 27 NOV 2024	AXREIT	EMPLOYEES PROVIDENT FUND BOARD [SSH]	500	377,325	18.768						0.615
10 00 0204 40 00 0200VTM <td>02 DEC 2024 - 02 DEC 2024</td> <td>AYER</td> <td>MR LIM KEE CHOON [DIR/CEO]</td> <td>1,000</td> <td>18,229</td> <td>24.354</td> <td></td> <td></td> <td></td> <td></td> <td></td> <td>8.877</td>	02 DEC 2024 - 02 DEC 2024	AYER	MR LIM KEE CHOON [DIR/CEO]	1,000	18,229	24.354						8.877
12 02 02 04 - 00 02 03MRESMRESMURSESMARSES<	02 DEC 2024 - 02 DEC 2024	AYER	MR LIM KEE CHOON [SSH]	1,000	18,229	24.354	05 DEC 2024 - 05 DEC 2024	D&O		85	70,508	5.689
Image: State	02 DEC 2024 - 02 DEC 2024	AYER	TWIN TREES HOLDINGS SDN BHD [SSH]	1,000	15,045	20.099	03 DEC 2024 - 03 DEC 2024	D&O		339	84,258	6.798
Image: State	28 NOV 2024 - 28 NOV 2024	BAHVEST	DR CHONG MEE FAH @ FREDERICK CHONG [DIR/CEO]	200	32,767	1.799						5.682
ymp												0.002
INNOV 2024-02 00 2007 20 NOV 2024-20 00 200INTUEINTUE INTUE INT		BAUTO		70			02 DEC 2024 - 02 DEC 2024	D&O	EMPLOYEES PROVIDENT FUND BOARD [SSH]	803	84,107	6.786
Instruct							03 DEC 2024 - 03 DEC 2024	D&O		-208	70,384	5.679
19 19 000000000000000000000000000000000000												
19 HOV 2024 02 DEC 2024 BMTO KMARULAN WAND PERSARAAN (INFERBARANKAN) 0 end 7.9 5 03 DEC 2024 03 DEC 2024 BIMB EMFLOREER PROVIDENT FUND BOARD [SSH] 511 38.79 1.718 0 DEC 2024 02 DEC 2024 DFX DX SIG X-100 EC 2024 DX DIC 2024 02 DE 2024 DX							29 NOV 2024 - 29 NOV 2024	D&O	EMPLOYEES PROVIDENT FUND BOARD [SSH]	-500	83,305	6.721
D3 DEC 2024 03 DEC 2024 BMB EMPLOYEES PROVIDENT FUND BOADD [SSH] 591 388,79 17.18 D2 DEC 2024 02 DEC 2024 DYX DATO SRI THONG KOK KHE[SSH] 17.18 21.584 22 27 NOV 2024 - 39 NOV 2024 BMB EMPLOYEES PROVIDENT FUND BOADD [SSH] -90 386.60 17.08 02 DEC 2024 - 02 DEC 2024 DFX NASS ETEMADO (SHI) 17.18 21.584 28 06 DEC 2024 - 06 DEC 2024 BORNOL DATUK JOSEPH LEE YOK MIN @ AMBROSE [DIV/COI 500 17.294 14.422 29 NOV 2024 - 29 NOV 2024 DIALO SIMINIMA MARG FERSARAAN (DIPERBADANKAM) 600 20.22 29 NOV 2024 - 29 NOV 2024 DIALO SIMINIMA MARG FERSARAAN (DIPERBADANKAM) 600 20.22 29 NOV 2024 - 29 NOV 2024 DIALO SIMINIMA MARG FERSARAAN (DIPERBADANKAM) 600 20.22 29 NOV 2024 - 29 NOV 2024 DIALO SIMINIMA MARG FERSARAAN (DIPERBADANKAM) 600 7.294,47 14.42 29 NOV 2024 - 29 NOV 2024 DIALO SIMINIMA MARG FERSARAAN (DIPERBADANKAM) 100 5.000 7.294,47 14.42 20 NOV 2024 - 29 NOV 2024 DIALO SIMINIMA MARG FERSARAAN (DIPERBADANKAM) 100 10.24,47 <							02 DEC 2024 - 02 DEC 2024	D&O		69	70,591	5.696
19 HOV 2024 - 29 NOV 2024 UMB EMPLOYEES PROVIDENT FUND BOARD [SSH] 1,559 38.819 17.128 02 DEC 2024 - 02 DEC 2024 DFX INSAS BERHAD [SSH] 1,718 21.584 20 27 NOV 2024 - 27 NOV 2024 BIMB EMPLOYEES PROVIDENT FUND BOARD [SSH] 40 38.640 17.06 02 DEC 2024 - 02 DEC 2024 DFX INSAS BERHAD [SSH] 1,718 21.584 20 06 DEC 2024 - 06 DEC 2024 DORNOL DATUK JOSEPH LEE YOK MIN® AMBROSE [SINF] 500 47.192 14.426 20 EC 2024 - 02 DEC 2024 DFX INSAS BERHAD [SSH] 100 02.423 02 DEC 2024 - 02 DEC 2024 DFX INSAS BERHAD [SSH] 100 02.423 02 DEC 2024 - 02 DEC 2024 DFX INSAS BERHAD [SSH] 100 02.423 02 DEC 2024 - 02 DEC 2024 DFX INSAS BERHAD [SSH] 100 02.423 02 DEC 2024 - 02 DEC 2024 DFX INSAS BERHAD [SSH] 010 02.423 02 DEC 2024 - 02 DEC 2024 DFX INSAS BERHAD [SSH] 010 02.423 02 DEC 2024 - 02 DEC 2024 DFX INSAS BERHAD [SSH] 010 02.423 02 DEC 2024 - 02 DEC 2024 DFX INSA								DEV		1710	015 504	00.000
27 NOV 2024 - 27 NOV 2024 BIMB EMPLOYEES PROVIDENT FUND BOARD [SSH] 90 386.40 17.66 92 DEC 2024 - 02 DEC 2024 DFX INASA TECHNOLOGY BERHAD [SSH] 7.18 21.584 20 06 DEC 2024 - 00 DEC 2024 DORNOLL DATUK JOSEPH LEE YOK NIN @ AMBROGE [SSH] 500 47.192 14.250 DIALOG KIMPULAN WANG PERSARAAN (DIFERBADANKAN) 0.00 602.21 DIALOG KIMPULAN WANG PERSARAAN (DIFERBADANKAN) 0.00 1.21 1.21 1.20 27 VV 2024 - 27 NV 2024 DIALOG KIMPULAN WANG PERSARAAN (DIFERBADANKAN) 1.00 0.00 1.21 1.02 1.21 1.02 1.21 1.02 1.02 1.02 1.02 1.02 1.02 1.02 1.02 1.02 1.02 1.02 1.02 1.02 1.02 1.02 1.02 <												28.909
06 DEC 2024 06 NRNUL DATUK JOSEPH LEE YOK MIN @ AMBROSE [DIR/CEO] 500 17.29.47 14.426 06 DEC 2024- 05 DEC 2024 BORNUL DATUK JOSEPH LEE YOK MIN @ AMBROSE [SNI] 500 47.192 14.426 05 DEC 2024- 05 DEC 2024 BORNUL DATUK JOSEPH LEE YOK MIN @ AMBROSE [SNI] 500 47.192 14.422 05 DEC 2024- 05 DEC 2024 BORNUL DATUK JOSEPH LEE YOK MIN @ AMBROSE [SNI] 500 47.094 14.422 04 DEC 2024- 05 DEC 2024 BORNUL DATUK JOSEPH LEE YOK MIN @ AMBROSE [SNI] 500 17.28.47 14.420 03 DEC 2024- 04 DEC 2024 BORNUL DATUK JOSEPH LEE YOK MIN @ AMBROSE [SNI] 500 17.28.47 14.414 70.092 C224-20 DEC 2024 DBRLCOM EMPLOYEES PROVIDENT FUNB BOARD [SNI] -1,121 150.450 7 03 DEC 2024- 03 DEC 2024 BORNUL DATUK JOSEPH LEE YOK MIN @ AMBROSE [SNI] 3800 469.692 14.414 28 NOV 2024-29 NOV 2024 DBRLCOM EMPLOYEES PROVIDENT FUNB BOARD [SNI] -1,121 150.505 7 14.382 70.092 C224-09 DEC 2024 DBRLCOM EMPLOYEES PROVIDENT FUNB BOARD [SNI] -1,121 150.656												28.909
Obscie Obscie<												28.909
Nomber Code -							02 DEC 2024 - 02 DEC 2024	DIALOG		1,000	603,215	10.69
Inspect 2024 - 03 DEC 2024 - 03 ORNOL OLTUK JOSEPH LEE YOK MIN @AMBROSE [DIR/CE) 500 17.29,44 14.42 Female [Seh] <							29 NOV 2024 - 29 NOV 2024	DIALOG		-600	602.215	10.68
D4 DEC 2024 - 04 DEC 2024 B0RNOL DATUK JOSEPH LEE YOK MIN @ AMBROSE [DIPCEO] 500 1,728,97 1,418 D4 DEC 2024 - 04 DEC 2024 DRALOME EMPLOYEES PRVIDENT FUND BOARD [DSH] 1,11 928,23 16 04 DEC 2024 - 04 DEC 2024 BORNOL DATUK JOSEPH LEE YOK MIN @ AMBROSE [DIPCEO] 3,800 47,012 1,418 02 DEC 2024 - 03 DEC 2024 DBRHOME EMPLOYEES PRVIDENT FUND BOARD [DSH] 1,121 150,403 7. 03 DEC 2024 - 03 DEC 2024 BORNOL DATUK JOSEPH LEE YOK MIN @ AMBROSE [DIPCEO] 3,800 1,728,47 1,414 128 NOV 2024 - 29 NOV 2024 DBRHOM EMPLOYEES PRVIDENT FUND BOARD [DSH] 030 151,416 7. 03 DEC 2024 - 02 DEC 2024 DATUK JOSEPH LEE YOK MIN @ AMBROSE [DIPCEO] 2,800 1,724,47 14.418 28 NOV 2024 - 28 NOV 2024 DBRHOM EMPLOYEES PRVIDENT FUND BOARD [DSH] 130 150,350 7. 02 DEC 2024 - 02 DEC 2024 BORNOL DATUK JOSEPH LEE YOK MIN @ AMBROSE [SH] 5,500 172,467 14.382 7. 7.0V 2024 - 28 NOV 2024 DBRHOM EMPLOYEES PROVIDENT FUND BOARD [SH] 100 5							27.101 2024 271107 2024				002,210	10.00
Det Dec 2024 - 04 Dec 2024 BORNOL DATUK JOSEPH LEE YOK MIN@ AMBROSE [SSH] 500 470,192 14.418 03 DEC 2024 - 03 DEC 2024 BORNOL DATUK JOSEPH LEE YOK MIN@ AMBROSE [DIR/CEO] 3800 1728,447 14.414 02 DEC 2024 - 02 DEC 2024 BRHCOM EMPLOYEES PROVIDENT FUND BOARD [SSH] 1,121 150,55 7 03 DEC 2024 - 03 DEC 2024 BORNOL DATUK JOSEPH LEE YOK MIN@ AMBROSE [DIR/CEO] 3800 459,692 14.414 29 NOV 2024 - 29 NOV 2024 DRBHCOM EMPLOYEES PROVIDENT FUND BOARD [SSH] 630.0 151,416 7 02 DEC 2024 - 02 DEC 2024 BORNOL DATUK JOSEPH LEE YOK MIN@ AMBROSE [DIR/CEO] 3800 459,692 14.414 28 NOV 2024 - 28 NOV 2024 DRBHCOM EMPLOYEES PROVIDENT FUND BOARD [SSH] 150,650 7 02 DEC 2024 - 02 DEC 2024 BORNOL DATUK JOSEPH LEE YOK MIN@ AMBROSE [DIR/CEO] 2800 17,724,671 14.382 7 02 DEC 2024 - 02 DEC 2024 DRBHCOM EMPLOYEES PROVIDENT FUND BOARD [SSH] 100 50,560 9 03 DEC 2024 - 03 DEC 2024 BURSA KIMPLAN WAND PERSARAN (DIPERBADANKAN) 18 8,397 10,92 <td< td=""><td></td><td></td><td></td><td></td><td></td><td></td><td>27 NOV 2024 - 27 NOV 2024</td><td>DIALOG</td><td>EMPLOYEES PROVIDENT FUND BOARD [SSH]</td><td>-151</td><td>928,423</td><td>16.45</td></td<>							27 NOV 2024 - 27 NOV 2024	DIALOG	EMPLOYEES PROVIDENT FUND BOARD [SSH]	-151	928,423	16.45
10 4 DEC 2024 - 0 DEC 2024 0 RORNOI DATUK JOSEPH LEE YOK MIN @ AMBROSE [SSH] 50.0 47.012 14.18 0 DEC 2024 - 0 DEC 2024 DRBHCOM EMPLOYEES PROVIDENT FUND BOARD [SSH] 1.01 15.02 7.11 0 3 DEC 2024 - 0 3 DEC 2024 BORNOI DATUK JOSEPH LEE YOK MIN @ AMBROSE [SHCOI 3.800 17.28,47 14.48 2 POV 2024 - 29 NOV 2024 DRBHCOM EMPLOYEES PROVIDENT FUND BOARD [SSH] 6.001 15.14.6 7. 0 2 DEC 2024 - 0 DEC 2024 BORNOI DATUK JOSEPH LEE YOK MIN @ AMBROSE [SSH] 3.800 17.24.64 14.384 2 POV 2024 - 29 NOV 2024 DRBHCOM EMPLOYEES PROVIDENT FUND BOARD [SSH] 2.01 15.05.0 7. 10.25.0 2 POV 2024 - 29 NOV 2024 DRBHCOM EMPLOYEES PROVIDENT FUND BOARD [SSH] 3.00 15.05.0 7. 10.25.0 2 POV 2024 - 29 NOV 2024 DRBHCOM EMPLOYEES PROVIDENT FUND BOARD [SSH] 3.00 15.05.0 7. 10.02.0 10.02.0 DBE 2024 - 02 DEC 2024 DBE 2024 - 02 DEC 2024 DBE 2024 - 02 DEC 2024 - 02 DEC 2024 DBE 2024 - 02 DEC 2024 - 02 DEC 2024 DBE 2024 - 02 DEC 2024 - 02 DEC 2024 DBE 2024 - 02 DEC								DRBHCOM		109		7.78
10 0 D C 2024 - 03 D C 2024 0 R0 NL 0 ATUL JOSEPH LEE YOK MIN @ AMBROSE [DIR/CE0] 3.800 1,728,447 14.14 2 NOV 2024 - 29 NOV 2024 D RBHCOM EMPLOYEES PROVIDENT FUND BOARD [SSH] 3.80 469.69 1.414 2 NOV 2024 - 29 NOV 2024 D RBHCOM EMPLOYEES PROVIDENT FUND BOARD [SSH] 2.80 1.50.6 7.2 02 D CC 2024 - 02 D CC 2024 BORNOL D ATUK JOSEPH LEE YOK MIN @ AMBROSE [DIR/CE0] 2.800 1.724.647 1.4326 21 NOV 2024 - 29 NOV 2024 D RBHCOM EMPLOYEES PROVIDENT FUND BOARD [SSH] 310.0 5.550 1.724.647 1.4326 20 LC 2024 - 02 D CC 2024 D FU LEE WIFLIN LISS NOV DENT FUND BOARD [SSH] 310.0 5.550 1.724.647 1.4326 02 D CC 2024 - 02 D CC 2024 D FU LEE WIFLIN LISS NOV DENT FUND BOARD [SSH] 310.0 5.550 1.724.647 1.4326 02 D CC 2024 - 02 D CC 2024 D FU LEE WIFLIN LISS NOV DENT FUND BOARD [SSH] 310.0 5.550 1.724.647 1.8326 0.201 LEE O WIFLIN LISS NOV DENT FUND BOARD [SSH] 310.0 02 D CC 2024 - 02 D CC 2024 D FU LEE WIFLIN LISS NOV DENT FUND BOARD [SSH] 310.0 02 D CC 2024 - 02 D CC 2024 D FU LE												7.774
10 DEC 2024 0.0 DEC 20240RNOME0ATUK JOSEPH LEE VOK MIN @ AMBROSE [ISH]3.800469.691.41418.000ATUK JOSEPH LEE VOK MIN @ AMBROSE [ISH]3.800469.691.41418.000ATUK JOSEPH LEE VOK MIN @ AMBROSE [ISH]3.8001.724.641.43821.704.6471.43822.70 VO224 - 27 NOV 20240RBHCOMBMPLOYEES PROVIDENT FUND BOARD [ISH]3.131.50.567.3002 DEC 2024 02 DEC 2024BIKONMALK JOSEPH LEE VOK MIN @ AMBROSE [ISH]2.8001.724.641.43827.704.6471.68827.704.6270.7040.8BHCOMBMPLOYEES PROVIDENT FUND BOARD [ISH]1.001.50.569.3003 DEC 2024 02 DEC 2024BIKONMALK JOSEPH LEE VOK MIN @ AMBROSE [ISH]5.5501.73.649.300.72.620.420 DEC 20240.0FULEE SU HUI-FEN ALSO KNOWN AS FLORA SU [ISH]1.001.50.569.3003 DEC 2024 02 DEC 2024BUKSAKUMPULAW MAND PERSARAAN (DIPERBADANKAN)1.601.0880.20E C0224-02 DEC 20240.0FULEE WENJUNG [ISH]1.001.001.50.509.3003 DEC 2024 02 DEC 2024BUKSAKUMPULAW MAND PERSARAAN (DIPERBADANKAN)1.601.0880.30E C0224-02 DEC 20240.0FUEMENOTESE PROVIDENT FUND BOARD [ISH]1.012.20.602.20.602.0	03 DEC 2024 - 03 DEC 2024	BORNOIL	DATUK JOSEPH LEE YOK MIN @ AMBROSE [DIR/CEO]	3,800	1,728,447							7.832
D2 DEC 2024 02 DEC 2024 BORNOL DATUX JOSEPH LE YOK MIN@ AMBROSE [DIP/COL] 2,800 1,724,647 1,432 7NOV 2024 27 NOV 2024 0RBROM BMENOR MINOLES MINI @ AMBROSE [SMI] 2,800 1,724,647 1,432 10 DEC 2024 02 DEC 2024 BICORP BICORP MINO KEE WEISHIJ 5550 179,368 9.293 02 DEC 2024 02 DEC 2024 0UFU LES UNLIFENALSO KNOWNA SFLORA SUISSHI 10.00 50,60 9.02 10 DEC 2024 02 DEC 2024 BURAN MINO KEE WEISHIJ 5550 179,368 9.293 02 DEC 2024 02 DEC 2024 0UFU LES UNLIFENALSO KNOWNA SFLORA SUISSHI 10.00 50,60 9.02 10 DEC 2024 02 DEC 2024 BURAN MINO KEE WEISHIJ 5550 179,68 9.03 02 DEC 2024 02 DEC 2024 0UFU LES UNLIFENALSO KNOWNA SFLORA SUISSHI 10.00 50,60 9.02 10 DEC 2024 02 DEC 2024 BURAN MINO KEE WEISHIJ 11 10.02	03 DEC 2024 - 03 DEC 2024	BORNOIL	DATUK JOSEPH LEE YOK MIN @ AMBROSE [SSH]	3,800	469,692	14.414						7.801
102 DEC 2024 \cdot 02 DEC 202480RN01DATUK JOSEPH LEE YOK MIN $($ AMBROSE [SSH]24001724.64714.382 $(2 DEC 2024 \cdot 02 DEC 2024)DIFULEE SU HUI-FEN ALSO KNOWNA SLORA SU[SSH]1005.0509.050103 DEC 2024 \cdot 03 DEC 2024 \cdot 03 DEC 2024BLSCOPMR HO KEE WEE [SSH]5.550179.3689.293(2 DEC 2024 \cdot 02 DEC 2024)DIFULEE WH-JUNG [SSH]-1005.06209.0620103 DEC 2024 \cdot 03 DEC 2024 \cdot 04 DEC 202$	02 DEC 2024 - 02 DEC 2024	BORNOIL	DATUK JOSEPH LEE YOK MIN @ AMBROSE [DIR/CEO]	2,800	1,724,647	14.382						7.787
03 DEC 2024 \cdot 03 DEC 2024BSLCORPMR HO KEE WEE [SSH]5,550179,3689.29302 DEC 2024 \cdot 02 DEC 2024DIFULEE WENJUNG [SSH]10050.6259.29305 DEC 2024 \cdot 05 DEC 2024DS DEC 2024 \cdot 02 DEC 2024DIFUPERFECT COMMERCE SDN. BHD [SSH]10050.6609.29303 DEC 2024 \cdot 03 DEC 2024 \cdot 03 DEC 2024BURSAEMPLOYEES PROVIDENT FUND BOARD [SSH]2188.39710.9303 DEC 2024 \cdot 03 DEC 2024 \cdot 03 DEC 2024EAVEMPLOYEES PROVIDENT FUND BOARD [SSH]10.00116.3849.29304 DEC 2024 \cdot 04 DEC 2024BURSAEMPLOYEES PROVIDENT FUND BOARD [SSH]2181.60210.0303 DEC 2024 \cdot 03 DEC 2024 \cdot 03 DEC 2024EAVBRIGHT MILESTONE SDN BHD [SSH]10.00116.3849.29304 DEC 2024 \cdot 04 DEC 2024BURSAEMPLOYEES PROVIDENT FUND BOARD [SSH]4488.39710.02504 DEC 2024 \cdot 04 DEC 2024EAVDATIN ERIT OH SIEW CHUON [SSH]10.010116.3849.20304 DEC 2024 \cdot 04 DEC 2024EAVDATO' TEE ENG SENG [DIR/CEO]37.1371,43.79758.2329 NOV 2024 \cdot 29 NOV 2024BURSAEMPLOYEES PROVIDENT FUND BOARD [SSH]28981.13310.02504 DEC 2024 \cdot 04 DEC 2024EAVDATO' TEE ENG SENG [DIR/CEO]31.43.79778.39859.2329 NOV 2024 \cdot 29 NOV 2024GBIPDATU LIM CHAI BENG [DIR/CEO]68201.25543.06904 DEC 2024 \cdot 04 DEC 2024EAVDATO' SERT EE ENG HO [DIR/CEO]31.43.79778.4359.2329 NOV 2024 \cdot 29 NOV 2024GBIP	02 DEC 2024 - 02 DEC 2024	BORNOIL	DATUK JOSEPH LEE YOK MIN @ AMBROSE [SSH]	2,800	1,724,647	14.382						9.494
D5 DEC 2024 \cdot 05 DEC 2024BURSAKUMPULAN WANG PERSARAAN (DIPERBADANKAN)1888,39710.92310.2024 \cdot 02 DEC 2024 \cdot 02 DEC 2024DFUPERFECT COMMERCE SDN. BHD. (SSH)10.050.5009.03 DEC 2024 \cdot 03 DEC 2024 \cdot 04 DEC 2024	03 DEC 2024 - 03 DEC 2024	BSLCORP	MR HO KEE WEE [SSH]	5,550	179,368	9.293						9.505
$\left \begin{array}{c c c c c c c c c c c c c c c c c c c $	05 DEC 2024 - 05 DEC 2024	BURSA		18	88,397	10.923						
10 Sec 2024 05 Gec 202410 Sec 2024 04 DE C202410 Sec 2024 0			[SSH]									9.493
Part De 2024 ob EC 2024 BORSA NOMPOLAN WANG PERSARAN (DIPERBARAN (DIPERBA (DA DE 2024-03 DEC 2024 (BRAN (DIPERBARAN (03 DEC 2024 - 03 DEC 2024	BURSA	EMPLOYEES PROVIDENT FUND BOARD [SSH]	21	81,602	10.083						5.597
29 NOV 2024 - 29 NOV 2024 BURSA EMPLOYEES PROVIDENT FUND BOARD [SSH] 493 81,581 9.933 04 DEC 2024 - 04 DEC 2024 EAS DATO'TEE ENG SENG [DIR/CE0] 36,137 1,437,96 56 27 NOV 2024 - 27 NOV 2024 BURSA EMPLOYEES PROVIDENT FUND BOARD [SSH] 289 81,133 10.025 04 DEC 2024 - 04 DEC 2024 EAS DATO'TEE ENG SENG [DIR/CE0] 36,137 1,437,96 58 29 NOV 2024 - 29 NOV 2024 CBIP DATUK LIM CHAI BENG [DIR/CE0] 68 201,255 43.069 04 DEC 2024 - 04 DEC 2024 EAS DATO'TEE ENG HO [DIR/CE0] 38,369 1,43,494 58 29 NOV 2024 - 29 NOV 2024 CBIP DATUK LIM CHAI BENG [SM] 68 201,255 43.069 04 DEC 2024 - 04 DEC 2024 EAS DATO'SERT EE ENG HO [SM] 38,169 1,43,494 58 29 NOV 2024 - 29 NOV 2024 CBIP DATUK LIM CHAI BENG [SM] 68 201,255 43.069 04 DEC 2024 - 04 DEC 2024 EAS DATO'SERT EE NG HO [SM] 37,137 1,43,494 58 29 NOV 2024 - 29 NOV 2024 CBIP DATUK LIM CHAI BENG [SM] 68 39,04	04 DEC 2024 - 04 DEC 2024	BURSA		44	88,379	10.92						9.425
27 NOV 2024 - 27 NOV 2024 BURSA EMPLOYEES PROVIDENT FUND BOARD [SSH] 289 81,33 10.025 04 DEC 2024 - 04 DEC 2024 EAO DATOT EE ENG SENG [SSH] 376,137 14,379 58 29 NOV 2024 - 29 NOV 2024 CBIP DATUK LIM CHAI BENG [DIR/CEO] 68 201,255 43.069 04 DEC 2024 - 04 DEC 2024 EAO DATOT EE ENG SENG [SSH] 376,137 1,43,99 58 29 NOV 2024 - 29 NOV 2024 CBIP DATUK LIM CHAI BENG [DIR/CEO] 68 201,255 43.069 04 DEC 2024 - 04 DEC 2024 EAO DATOT SERI FEE NG HO [DIR/CEO] 38,360 1,43,494 58 29 NOV 2024 - 29 NOV 2024 CBIP DATUK LIM CHAI BENG [SSH] 68 201,255 43.069 04 DEC 2024 - 04 DEC 2024 EAO DATOT SERI FEE NG HO [DIR/CEO] 38,360 1,43,494 58 29 NOV 2024 - 29 NOV 2024 CBIP DATUK LIM CHAI BENG [SSH] 68 39,041 8,355 04 DEC 2024 - 04 DEC 2024 EAO KERJAYA PROSPEK DEVELOPMENT (NS)N BHD [SSH] 14,065 45,293 18 03 DEC 2024 - 03 DEC 2024 CBIP EMPLOYEES PROVIDENT FUND BOARD [SSH] 1		DUDCI		400	01.501	0.000						30.547
29 NOV 2024 - 29 NOV 2024 CBIP DATUK LIM CHAI BENG [DIR/CEO] 68 201,25 43,069 4DEC 2024 - 04 DEC 2024 E80 DATO'SERT EE ENG HO [DIR/CEO] 31,369 1,443,49 54 29 NOV 2024 - 29 NOV 2024 CBIP DATUK LIM CHAI BENG [SISH] 68 201,255 43,069 40 DEC 2024 - 04 DEC 2024 E80 DATO'SERT EE ENG HO [DIR/CEO] 31,369 1,443,49 54 29 NOV 2024 - 29 NOV 2024 CBIP DATUK LIM CHAI BENG [SISH] 68 30,411 355 04 DEC 2024 - 04 DEC 2024 E80 DATO'SERT EE ENG HO [SISH] 36,103 1,433,494 54 29 NOV 2024 - 29 NOV 2024 CBIP DATUK LIM CHAI BENG [SISH] 68 30,401 355 04 DEC 2024 - 04 DEC 2024 E80 DATO'SERT EE ENG HO [SISH] 36,001 1,433,494 54 29 NOV 2024 - 90 NOV 2024 CBIP ZEE CAPITAL SDN BHD [SISH] 68 30,401 355 04 DEC 2024 - 04 DEC 2024 E80 NEHON SIGN KEE [DIR/CEO] 148,065 452,993 148 30 DEC 2024 - 04 DEC 2024 CBIP CBIP SENPLOY SIGN KEE [DIR/CEO] 160 1												58.266
29 NOV 2024 - 29 NOV 2024 CBIP DATUK LIM CHAI BENG [SSH] 68 201,255 43.069 4 DEC 2024 - 04 DEC 2024 E80 DATO SERI TEE ENG HO [SSH] 36,137 1,437,976 58 29 NOV 2024 - 29 NOV 2024 CBIP ZEE CAPITAL SDN BHD [SSH] 68 39.041 8.355 04 DEC 2024 - 04 DEC 2024 E80 KERJAYA PROSPEK DEVELOPMENT (M) SDN BHD [SSH] 48.065 45.998 18 30 DEC 2024 - 03 DEC 2024 CBB EMPLOYEES PROVIDENT FUND BOARD [SSH] 94.05 13.210 13.210 10.410 20.022 - 04 DEC 2024 E80 MR KHOO SIONG KEE [DIR/CEO] 10.100 26.010<												58.266
29 NOV 2024 - 29 NOV 2024 CBIP ZEE CAPITAL SDN BHD [SSH] 68 39,041 8.355 04 DEC 2024 - 04 DEC 2024 E80 KERJAYA PROSPEK DEVELOPMENT (M) SDN BHD [SS H] 148,065 452,993 18 03 DEC 2024 - 03 DEC 2024 CBB EMPLOYES PROVIDENT FUND BOARD [SSH] 94 1,210.81 1,311 04 DEC 2024 - 04 DEC 2024 E80 KERJAYA PROSPEK DEVELOPMENT (M) SDN BHD [SS H] 148,065 452,993 18							04 DEC 2024 - 04 DEC 2024	E&O	DATO' SERI TEE ENG HO [DIR/CEO]	381,369	1,443,494	58.49
O3 DEC 2024 - 03 DEC 2024 CDB EMPLOYEES PROVIDENT FUND BOARD [SSH] 948 1,210,819 10.321 04 DEC 2024 - 04 DEC 2024 E&O MR KHOO SIONG KEE [DIR/CE0] 10.10 22.6 0.10							04 DEC 2024 - 04 DEC 2024	E&O	DATO' SERI TEE ENG HO [SSH]	376,137	1,437,976	58.266
	29 NOV 2024 - 29 NOV 2024	CBIP		68	39,041	8.355	04 DEC 2024 - 04 DEC 2024	E&O	KERJAYA PROSPEK DEVELOPMENT (M) SDN BHD [SSH]	148,065	452,993	18.355
	03 DEC 2024 - 03 DEC 2024	CDB	EMPLOYEES PROVIDENT FUND BOARD [SSH]	948	1,210,819	10.321	04 DEC 2024 - 04 DEC 2024	E&O	MR KHOO SIONG KEE [DIR/CEO]	101	226	0.009
29 NOV 2024 - 29 NOV 2024 - 29 NOV 2024 - 00 MR KOK TUCK CHEONG [DIR/CE0] 4.60 5.40 5.40 0.5.	29 NOV 2024 - 29 NOV 2024	CDB	EMPLOYEES PROVIDENT FUND BOARD [SSH]	1,452	1,210,207	10.316	04 DEC 2024 - 04 DEC 2024	E&O	MR KOK TUCK CHEONG [DIR/CEO]	4,600	5,400	0.219
28 NOV 2024 - 28 NOV 2024 - 28 NOV 2024 - 02 NOV 2024 - 04 DEC 2024 - 04	28 NOV 2024 - 28 NOV 2024	CDB	EMPLOYEES PROVIDENT FUND BOARD [SSH]	2,000	1,208,885	10.305	04 DEC 2024 - 04 DEC 2024	E&O	PARAMOUNT SPRING SDN BHD [SSH]	104,107	232,604	9.425





Disclaimer: The Information in Insider Activity is extracted from www.shareinvestor.com/fundamental/insider trades. The information on this page is provided as a service to readers. It does not constitute financial advice and/or any investment recommendations. We assume no liability for damages resulting from or arising out of the use of such information. Whilst every effort is made to ensure accuracy, the information presented is not the official record of shareholder filings. Readers are advised to read the original filings on the Bursa Malaysia website at www.bursamalaysia.com



StromWatch Asia Tele :+65.9817.3378 Email : II.stromasia@gmail.com WWW.STROMWATCH.SWISS



Description <th>Notice Period is 01st Decer</th> <th>mber 2024 –</th> <th>07th December 2024</th> <th>Dere 1 a f</th> <th>N- (</th> <th></th> <th>Notice Period is 01st Dec</th> <th>ember 2024 -</th> <th>- 07th December 2024</th> <th>D 1</th> <th>N- /</th> <th></th>	Notice Period is 01st Decer	mber 2024 –	07th December 2024	Dere 1 a f	N- (Notice Period is 01st Dec	ember 2024 -	- 07th December 2024	D 1	N- /	
Description Description <thdescription< th=""> <thdescription< th=""> <</thdescription<></thdescription<>			Buyer/ Seller Name [Classification]	(Sold) ['000]	Trade	['000]	Effective Change Date		Buyer/ Seller Name [Classification]	(Sold) ['000]	Trade	
Non-star<	04 DEC 2024 - 04 DEC 2024	E&O	SUMMERCHROME SDN BHD [SSH]	104,107			27 NOV 2024 - 27 NOV 2024	HLBANK	EMPLOYEES PROVIDENT FUND BOARD [SSH]			8.323
ShareS												78.35
Image Image <t< td=""><td></td><td></td><td></td><td></td><td></td><td></td><td></td><td></td><td></td><td></td><td></td><td>3.73 0.727</td></t<>												3.73 0.727
Norm Norm </td <td></td> <td>10.892</td>												10.892
Norm Norm </td <td>28 NOV 2024 - 29 NOV 2024</td> <td>ECOFIRS</td> <td>MR CHEW HIAN TAT [SSH]</td> <td>1,720</td> <td>104,368</td> <td>8.827</td> <td>07 NOV 2024 07 NOV 2024</td> <td></td> <td></td> <td>1 100</td> <td>200.427</td> <td>10 771</td>	28 NOV 2024 - 29 NOV 2024	ECOFIRS	MR CHEW HIAN TAT [SSH]	1,720	104,368	8.827	07 NOV 2024 07 NOV 2024			1 100	200.427	10 771
Name Name <t< td=""><td></td><td></td><td></td><td></td><td></td><td></td><td>27 NOV 2024 - 27 NOV 2024</td><td>IGBREIT</td><td></td><td>1,100</td><td>389,427</td><td>10.771</td></t<>							27 NOV 2024 - 27 NOV 2024	IGBREIT		1,100	389,427	10.771
Number of the stateNumber of the												10.249
No. No. No. No. No. No.												10.248
Bir												10.251 10.318
Control Contro Contro Contro Contr	29 NOV 2024 - 29 NOV 2024	EFRAME	MADAM LIM SAW NEE [DIR/CEO]	-3,000	7,926	2.154						10.31
Image Image <t< td=""><td></td><td></td><td></td><td></td><td></td><td></td><td>05 DEC 2024 - 05 DEC 2024</td><td>INARI</td><td></td><td>643</td><td>368,386</td><td>9.723</td></t<>							05 DEC 2024 - 05 DEC 2024	INARI		643	368,386	9.723
B B							03 DEC 2024 - 03 DEC 2024	INARI		1.050	424.084	11.194
No. No. No. No. No.												9.706
No. No. No. No. No.						14.473				0.410	400 700	11.100
Sector												11.186 11.096
Image: Section of the secti												61.775
Prome Prom< Prom< <t< td=""><td></td><td></td><td></td><td></td><td></td><td></td><td>27 NOV 2024 - 29 NOV 2024</td><td>INFOM</td><td>MR YEE CHEE MENG [DIR/CEO]</td><td>232</td><td>371,418</td><td>61.775</td></t<>							27 NOV 2024 - 29 NOV 2024	INFOM	MR YEE CHEE MENG [DIR/CEO]	232	371,418	61.775
Second Mathem Second												9.761
Subset	29 NOV 2024 - 29 NOV 2024	EPMB	ENCIK HAMIDON BIN ABDULLAH [SSH]	33,042	68,268	23.838			••••			9.761 3.188
Substrate <												13.403
Process of the state of the									••••			13.399
Bar And AntioneBar A							29 NOV 2024 - 29 NOV 2024	IOICORP	EMPLOYEES PROVIDENT FUND BOARD [SSH]	1,006	830,657	13.39
Image and the set of												13.374
Second												7.4
Norm Norm <th< td=""><td></td><td></td><td></td><td>-</td><td></td><td></td><td></td><td></td><td></td><td></td><td></td><td>7.38 7.459</td></th<>				-								7.38 7.459
Control Contro Contro Contro Contro Contro Contro Contro Contr Contro Contro <th<< td=""><td></td><td></td><td></td><td></td><td></td><td></td><td></td><td></td><td></td><td></td><td></td><td>7.633</td></th<<>												7.633
Image Image <t< td=""><td></td><td></td><td></td><td></td><td></td><td></td><td></td><td></td><td></td><td></td><td></td><td>7.623</td></t<>												7.623
Normal Normal Normal Normal Normal Normal Normal Normal Normal Normal Normal Normal Normal Normal Normal Normal 												5.674
Model Model <t< td=""><td>29 NOV 2024 - 29 NOV 2024</td><td>FEYTECH</td><td>ABRDN MALAYSIA SDN BHD [SSH]</td><td>1,701</td><td>43,911</td><td>5.208</td><td></td><td></td><td></td><td></td><td></td><td>5.574 4.965</td></t<>	29 NOV 2024 - 29 NOV 2024	FEYTECH	ABRDN MALAYSIA SDN BHD [SSH]	1,701	43,911	5.208						5.574 4.965
mb mb< mb mb< mb< mb< mb mb<	29 NOV 2023 - 29 NOV 2023	FEYTECH	ABRDN PLC [SSH]	1,701	43,911	5.208						4.965
mm	05 DEC 2024 - 05 DEC 2024	FFB		-385	138,889	7.408						11.234
m m	03 DEC 2024 - 03 DEC 2024	FFB		-85	177,290	9.457	02 DEC 2024 - 02 DEC 2024	KLCC	EMPLOYEES PROVIDENT FUND BOARD [SSH]	-5	202,817	11.234
No. No. <td></td> <td>FFB</td> <td></td> <td></td> <td>118,049</td> <td>6.297</td> <td></td> <td></td> <td>· · · · · · · · · · · · · · · · · · ·</td> <td>-</td> <td></td> <td>11.234</td>		FFB			118,049	6.297			· · · · · · · · · · · · · · · · · · ·	-		11.234
Non-state <td></td> <td>11.235 11.235</td>												11.235 11.235
Control<												11.235
momentmomen												11.237
Image Image <t< td=""><td></td><td></td><td></td><td></td><td></td><td></td><td>27 NOV 2024 - 27 NOV 2024</td><td>KLCC</td><td>EMPLOYEES PROVIDENT FUND BOARD [SSH]</td><td>224</td><td>202,869</td><td>11.237</td></t<>							27 NOV 2024 - 27 NOV 2024	KLCC	EMPLOYEES PROVIDENT FUND BOARD [SSH]	224	202,869	11.237
Normal ControlNormal ControlNormal ControlNormal ControlNormal ControlNormal ControlNormal 	02 DEC 2024 - 02 DEC 2024	FFB		-315	118,134	6.301						11.237
No. No. <td></td> <td></td> <td></td> <td></td> <td>177,690</td> <td></td> <td></td> <td></td> <td></td> <td>-</td> <td></td> <td>47.951 47.951</td>					177,690					-		47.951 47.951
мнер мнер< мнер мнер <	02 DEC 2024 - 02 DEC 2024	FFB		3,000	139,274	7.429				-		47.996
Normal pinkJoing pink <td>28 NOV 2024 - 28 NOV 2024</td> <td>FFB</td> <td></td> <td>-305</td> <td>177,595</td> <td>9.473</td> <td></td> <td></td> <td></td> <td></td> <td></td> <td>48.004</td>	28 NOV 2024 - 28 NOV 2024	FFB		-305	177,595	9.473						48.004
ImageMode	29 NOV 2024 - 29 NOV 2024	FFB		385	136,274	7.269	03 DEC 2024 - 03 DEC 2024	KLK	DATO' LEE HAU HIAN [SSH]	6	526,315	48.004
ImageNormal Control ProceedingsNormal Manual ProcessNormal Manual Process	27 NOV 2024 - 27 NOV 2024	FFB		-1,000	177,900	9.49						47.996
MADDEMUNCLES MOVER MADEMADEMUNCLES MOVER MADEMUNCLES												15.666 47.996
NYM 2000 1900 (2000)MOMEN MANDER MADE MADE MADE AND		FRONTKN	EMPLOYEES PROVIDENT FUND BOARD [SSH]							-		47.996
NorwayNorw												47.996
No.N										-		47.996
Image: Sector of the sector			EMPLOYEES PROVIDENT FUND BOARD (EPF BOARD)							-		48.027
And controlMode <td></td> <td>CAMUDA</td> <td>[SSH]</td> <td></td> <td></td> <td></td> <td></td> <td></td> <td></td> <td>-</td> <td></td> <td>48.027 47.993</td>		CAMUDA	[SSH]							-		48.027 47.993
NormalManu <th< td=""><td>02 DEC 2024 - 02 DEC 2024</td><td>GAMUDA</td><td></td><td>009</td><td>205,035</td><td>7.23</td><td></td><td></td><td></td><td>-</td><td></td><td>15.665</td></th<>	02 DEC 2024 - 02 DEC 2024	GAMUDA		009	205,035	7.23				-		15.665
Index <th< td=""><td></td><td></td><td></td><td></td><td></td><td></td><td></td><td></td><td></td><td></td><td></td><td>47.951</td></th<>												47.951
NAME Conformation Standard Conformation	29 NOV 2024 - 29 NOV 2024	GAMUDA		705	204,176	7.2						47.951
Phy Pack 27 Nor 224 MAM Rest one space 20 (model 200	28 NOV 2024 - 28 NOV 2024	GAMUDA	EMPLOYEES PROVIDENT FUND BOARD (EPF BOARD)	10,708	203,471	7.21						47.995
IndexBind	27 NOV 2024 - 27 NOV 2024	GAMUDA		704	102.762	6.82						48.003 48.003
Def 2024ControlMar FER MUNDER SON DEDIAInInInNo.Mar CantonInInNo.29 MU2242-90 MC2242GEMAIN-CONTROLESS SAN DEDISHISSEC27AMAIN CONTROLESS SAN DEDISHISSAL222A29 MU2242-90 MC2242GEMAIN-ACCHNOLESS MAND DEDIAISSAL24AMAIN CONTROLESS MAIN DEDIAISSAL222A20 MU2242-90 MC2242GEMAINA CHNOLESS MAIN DEDIAISNo.AAMAIN CONTROLESS MAIN DEDIAISSAL242A20 MU2242-20 MU2242GEMAINA CHNOLESS MAIN DEDIAISNo.AAAMAIN CONTROLESS MAIN DEDIAISSAL44A20 MU2242-20 MU2242GEMAINA CHNOLESS MAIN DEDIAISNo.AAAMAIN CONTROLESS MAIN DEDIAISSAL44A20 MU2242-20 MU2242GEMAINA CHNOLESS MAIN DEDIAISNo.AAISNo.MAIN CONTROLESS MAIN DEDIAISSAL44A20 MU2242-20 MU2242GEMAINA CHNOLESS MAIN DEDIAISNo.No.No.SAL44A20 MU2242-20 MU2242MU224-20 MU2242MU224-20 MU2242MU224-20 MU2244MU224-20 MU224-20 MU2244MU224-20 MU224-20 MU2244MU224-20 MU224-20 MU	27 110 7 2024 - 27 110 7 2024	SAWODA		704	192,703	0.00						47.995
Norm Norm <th< td=""><td></td><td></td><td></td><td></td><td></td><td></td><td></td><td>KLK</td><td></td><td></td><td>526,222</td><td>47.995</td></th<>								KLK			526,222	47.995
No. No. <td></td> <td>47.995</td>												47.995
2 Nor 2024 - 2016 20246 CFUMinika CHEM (SEM)0 209 7928 Mail9 Nor 2024 - 2016 20244 KaMinika CHEM (SEM)1 5 C5 CASA4 Ka2 Nor 2024 - 2016 20240 CHEMMAHAL CHEM (SEM)200-2016-2046-2040 200 2004 KaMinika CHEM (SEM)1 5 C-2010-71771 5 C-71771 5 C-7177-71771 5 C-71777-71777-7177-71777-71777 <td></td> <td>47.995 47.995</td>												47.995 47.995
2 Nor 2024 - 2 MOV 20240 Col0 Mad Lenke Dipaction0 Mode7 Mode M												47.995
Disc Disc 2024 - 02 MC 2024 ENERTIC MARY DESPROYMENT FUND BOARD [SM] 200 42.82 446 20 NOV 2024 - 20 NOV 2024 NLX EMECUTES PROVINENT FUND BOARD [SM] 12.3												48.026
2 P M V 2024 6 MP MELVERS PROVEMENT INJUE BOARD [SM] 120 20 ADZ 14.47 0 0												47.993
Ald DE 2024 - 0. DE 2024 CLUMAC SHAPPUL CAPTLA SIN, APPL (SM) 15 9.392 19.09 000000000000000000000000000000000000												15.665
DB EC 2024 - 00 DEC 2024 CLOWNC DURING SER INCLUME SER INTERTIFUSIONABLE BIT ANS RUDATOR P< P< P<												0.017 48.014
Image: mark and stands in the stands in the stand in the sta	03 DEC 2024 - 03 DEC 2024		DATUK SERI FATEH ISKANDAR BIN TAN SRI DATO'	70	309,179	40.285				-		48.014
Image: Marking Markin	03 DEC 2024 - 03 DEC 2024	GLOMAC		70	308,677	40.219						15.665
Index Index <th< td=""><td></td><td></td><td>MOHAMED MANSOR [SSH]</td><td></td><td></td><td></td><td></td><td></td><td></td><td></td><td></td><td>37.538</td></th<>			MOHAMED MANSOR [SSH]									37.538
D DE C 2024 - 03 DEC 2024 GLOMAC TAN SRI DATO' MOHAMED MANSOR BIN FATEH DIN 70 306,677 40.219 D DE C 2024 - 03 DEC 2024 KOSSAN ABRON HOLDINGS LIMITED [SSH] 25 13.463 5. 29 NOV 2024 - 29 NOV 2024 HAILY MALIV HOLDINGS SIN BHD [SSH] 10.000 240.441 61.289 03 DEC 2024 - 03 DEC 2024 KOSSAN ABRON HOLDINGS LIMITED [SSH] 252 132.672 5. 29 NOV 2024 - 29 NOV 2024 HAILY MADAM KK ISHUE [SSH] -10.000 240.641 61.289 03 DEC 2024 - 03 DEC 2024 KOSSAN ABRON HOLDINGS LIMITED [SSH] 252 132.672 5. 29 NOV 2024 - 29 NOV 2024 HAILY MR SET IN HAI [SIH] -10.000 240.661 61.351 03 DEC 2024 - 00 DEC 2024 KOSSAN ABRON HOLDINGS LIMITED [SSH] 2387 134.393 5. 02 DEC 2024 - 02 DEC 2024 HAILY MARIA KIMPULAN WIND PERSARAN (DIPERBADANKAN) 127 20.910 61.551 02 DEC 2024 - 02 DEC 2024 KOSSAN ABRON HOLDINGS LIMITED [SSH] 2387 134.393 5. 02 DEC 2024 - 02 DEC 2024 HCK	03 DEC 2024 - 03 DEC 2024	GLOMAC		70	316,003	41.173						37.549 5.035
Image: Solution Image: Sol	03 DEC 2024 - 03 DEC 2024	GLOMAC	TAN SRI DATO' MOHAMED MANSOR BIN FATEH DIN	70	308,677	40.219						5.035
29 NOV 2024 HALV MADAM KIK SIEW LEE [SSH] 10,000 240,41 61.28 00 DEC 2024 00 DEC 2024 KOSSAN ABRON PLC [SSH] 252 134.45 5. 29 NOV 2024 - 29 NOV 2024 HALY MR SEE TIN HAL [DIR/CEO] -10,000 240,681 61.351 02 DEC 2024 02 DEC 2024 KOSSAN ABRON PLC [SSH] 2.387 134.393 5. 20 DEC 2024 - 02 DEC 2024 MATA KIMPULAN WANP PERSARAN (DIPERBADANKAN) [SSH] 127 29.410 61.351 02 DEC 2024 - 02 DEC 2024 KOSSAN ABRON PLC [SSH] 2.387 134.393 5. 05 DEC 2024 - 02 DEC 2024 DEC 2024 - 02 DEC 2024 KOSSAN ABRON PLC [SSH] 2.387 134.393 5. 05 DEC 2024 - 02 DEC 2024 MC SSAN ABRON PLC [SSH] 2.387 134.393 5. 05 DEC 2024 - 02 DEC 2024 MC SSAN ABRON PLC [SSH] 2.387 134.393 5. 04 DEC 2024 - 02 DEC 2024 MC SSAN ABRON PLC [SSH] 2.387 134.393 5. 05 DEC 2024 - 02 DEC 2024 MC SSAN ABRON PLC [SSH] 2.387 138.56	29 NOV 2024 - 29 NOV 2024	HAILY		-10,000	240.441	61.289						5.2
29 NOV 2024 HAILY MR SEE TIN HAI [DIR/CEG] 10,000 246,68 6.13 29 NOV 2024 9 NOV 2024 MAILY MR SEE TIN HAI [SNH] 10,000 240,681 6.135 10 DE C2024 02 DE C2024 KOSSAN EMPLOYEES PROVIDENT FUND BOADD [SNH] 2,387 13,433 5.3 02 DE C2024 02 DE C2024 MAR SE MAR SEE TIN HAI [SNH] 10,000 240,681 6.1351 02 DE C2024 02 DE C2024 KOSSAN ABRON HOLDINGS LIMITED [SNH] 2,387 134,393 5.3 05 DE C2024 02 DE C2024 DATO DIONG TAK CHONG @ITING TAK CHONG @IT												5.277
29 NOV 2024 - 99 NOV 2024 HARC MIN SEE IN HAR [SSH] -10000 20000 61.55 02 DEC 2024 - 02 DEC 2024 HARA KIMPULA NWANG PERSARAAN (DIPERBADANKAN) 127 209,100 61.55 02 DEC 2024 - 02 DEC 2024 KOSSAN ABRDN MALAYSIA SDN BHD [SSH] 2,387 134,393 5. 05 DEC 2024 - 02 DEC 2024 HCK DATO DIONG TAK CHONG @TIONG TAK CHONG [DIP/ CCI 1.500 7.177 4.81 02 DEC 2024 - 02 DEC 2024 KOSSAN ABRDN MALAYSIA SDN BHD [SSH] 2.100 958.08 128,507 29 NOV 2024 - 29 NOV 2024 KOSSAN ABRDN MALAYSIA SDN BHD [SSH] 2.100 958.08 128,507 20 DEC 2024 - 02 DEC 2024 KOSSAN ABRDN MALAYSIA SDN BHD [SSH] 2.100 958.08 128,507 20 NOV 2024 - 29 NOV 2024 KOSSAN ABRDN MALAYSIA SDN BHD [SSH] 2.100 91.000 128,507 128,507 128,507 128,507 128,507 128,507 128,507 128,507 129,500 129,500 29,500 2024 - 29,500 2024 KOSSAN ABRDN MALAYSIA SDN BHD [SSH] 218,007 128,007 128,007 128,007 129,007 129,007 129,007			· · ·									5.093
P2 EC 2024 - 02 DEC 2024 HARTA RUMPLICAN WANG PERSARAAN (DIFERBADAN(AN) 127 209.410 6.13 D2 DEC 2024 - 02 DEC 2024 KOSSAN ABRDN PLC [SSH] 2.387 134.393 5.3 05 DEC 2024 - 05 DEC 2024 HCK DATO DIONG TAK CHONG @ TIONG TAK CHONG [DIR/ CEO] 1,500 27,177 4.841 02 DEC 2024 - 02 DEC 2024 KOSSAN MR LIM KUANG WANG [SSH] -708 128,577 5. 05 DEC 2024 - 05 DEC 2024 HCKW DATO DIONG TAK CHONG @ TIONG TAK CHONG [DIR/ CEO] 1,500 30.05 45.908 29 NOV 2024 - 29 NOV 2024 KOSSAN ABRDN HOLINGS LIMITED [SSH] -708 128,577 5. 02 DEC 2024 - 03 DEC 2024 HEGROUP MR HAW CHEE SENG [DIR/CEO] 27 90.095 2.0476 29 NOV 2024 - 29 NOV 2024 KOSSAN ABRDN HOLINGS LIMITED [SSH] 9.2 132.006 5. 04 DEC 2024 - 05 DEC 2024 HHRG MR HAW CHEE SENG [SSH] 294 6.539 6.309 28 NOV 2024 - 29 NOV 2024 KOSSAN ABRDN HOLINGS LIMITED [SSH] 9.6 13.914 5. 04 DEC 2024 - 05 DEC 2024 HHRG MR TAU CHIN HWANG [SSH] <t< td=""><td></td><td></td><td></td><td></td><td></td><td></td><td></td><td></td><td></td><td></td><td></td><td>5.267 5.19</td></t<>												5.267 5.19
Obsec 2024 - 05 DEC 2024 HCK DATO DIONG TAK CHONG @ TIONG TAK CHONG [DIR/ CEG] 1.500 2.177 4.811 C DEC 2024 - 02 DEC 2024 KOSAN MR LIM KUANG WANG [SSH] -708 128,577 5.00 05 DEC 2024 - 05 DEC 2024 HCKW DATO DIONG TAK CHONG @ TIONG TAK CHONG [DIR/ CEG] 1.500 30.55 45.908 29 NOV 2024 - 29 NOV 2024 KOSAN ABRON HOLDINGS LIMITED [SSH] 92 132,006 5. 02 DEC 2024 - 03 DEC 2024 HEGROUP MR HAW CHEE SENG [SIN] 27 90.095 20.476 29 NOV 2024 - 29 NOV 2024 KOSSAN ABRON HOLDINGS LIMITED [SSH] 92 130,003 5. 04 DEC 2024 - 02 DEC 2024 HEGROUP MR HAW CHEE SENG [SIN] 27 90.095 20.476 28 NOV 2024 - 29 NOV 2024 KOSSAN ABRON HOLDINGS LIMITED [SSH] 92 130,003 5. 04 DEC 2024 - 02 DEC 2024 HHRG BATU KAWI CAPITAL SON BHD [SSH] 294 76,478 8.21 28 NOV 2024 - 80 NV 2024 KOSSAN ABRON HOLDINGS LIMITED [SSH] 196 131,914 5. 12 NOV 2024 - 20 DEC 2024 HHRG MR TAI CHIN HWANG [SSH] 12	02 DEC 2024 - 02 DEC 2024	HARTA		127	209,410	6.135						5.267
Op Dec 2024 - 05 Dec 2024 HCKWA Dato Diong Tak CHONG @ TIONG TAK CHONG @IDIONG #IDIONG #IDIONG #IDIONG @IDIONG #IDIONG @IDIONG #IDIONG @IDIONG #IDIONG #IDION	05 DEC 2024 - 05 DEC 2024		DATO' DIONG TAK CHONG @ TIONG TAK CHONG [DIR/	1,500	27,177	4.841						37.546
Image: CEO	05 DEC 2024 - 05 DEC 2024			1.500	33.055	45.909						5.039
102 DEC 2024 - 03 DEC 2024 HEGRODP INR HAW CHEE SENG [DISH] 27 90,095 20,476 90,095 20,476 90,095 20,476 90,095 20,476 90,095 20,476 90,095 20,476 90,095 20,476 90,095 20,476 90,095 20,476 90,095 20,476 90,095 20,476 90,095 20,476 90,095 20,476 90,095 20,476 90,095 20,476 82,42 80,092,024,022,024,022,024 KOSSAN ABRDN PLC [SSH] 91 92,093 92,083 <	00 DEC 2024 - 00 DEC 2024		CEO]		33,035	40.908						5.173
102 bec 2024 104 bec 2024<												5.096 5.173
Name Description												5.067
29 NOV 2024-02 DEC 2024 HRG BATU ANW CAPITALSON BADISM 613 6.000<												5.17
2 NOV 2024 02 DE CO200 I HRG MRAICHIN MANGESH 6 13 7 8,93 8.11 2 80 V0204 28 N0V 200 2 80 NV ABRD NELOSH 1 90 1 91,90 5.1 0 3 DE CO204 03 DE CO204 HBAN FMD/VEES NOV/DENT FUND BOARD [SM] 1 5.0 1 80,90 8.63 1 90,90												5.092
02 DEC 2024 02 DEC 2024 HLBANK EMPLOYEES PROVIDENT FUND BOARD [SSH] 1,400 17,804 8,504 02 DEC 2024-02 DEC 2024 KPJ MR CHIN KEAT CHYUAN [DIR/CE0] 50 650 02 02 DEC 2024 02 DEC 2024 HLBANK TAN SRI QUEKLENG CHAN [SSH] -0.6 1,346.027 64.508 02 02 DEC 2024-02 DEC 2024 LBS KUMPULAN WANG PERSARAAN (DIPERBADANKAN) -426 141.126 92 28 NOV 2024 - 28 NOV 2024 HLBANK EMPLOYEES PROVIDENT FUND BOARD [SSH] 3,870 177,546 8.509 500 <												5.17
D2 DEC 2024 HEARK EMPLOYEES PROVIDENT FUND BOARD (SSH) 1400 17,5946 8.596 02 DEC 2024-02 DEC 2024 HLBANK TAN SRI QUEK LENG CHAN (SSH) -0.6 1,346,027 64.508 28 NOV 2024-28 NOV 2024 HLBANK EMPLOYEES PROVIDENT FUND BOARD (SSH) 3.870 17,546 8.509 Disclaimer: The Information in Insider Activity is extracted from www.shareinvestor.com/fundamental/insider_trades. The information on this page is provided as a service to readers. It does not constitute financial advice and/or any investment recommendation 141,126 9.												5.063
Disclaimer: The Information in Insider Activity is extracted from www.shareinvestor.com/fundamental/insider_trades. The information on this page is provided as a service to readers. It does not constitute financial advice and/or any investment recommendation												0.015 9.129
Disclaimer: The Information in Insider Activity is extracted from www.shareinvestor.com/fundamental/insider_trades. The information on this page is provided as a service to readers. It does not constitute financial advice and/or any investment recommendation												
							on on this page is provided as	a service to re	aders. It does not constitute financial advice and/c	or any investment	recommenc	lations. We
assume to leaving to carriages resulting from or ansing out or the use of such mormation, whilst every error is made to ensure accuracy, the mormation presented is not the oricla record of shareholder himgs, keaders are advised to read the filings on the Bursa Malaysia website at www.bursamalaysia.com	assume no liabi	oility for dama	ages resulting from or arising out of the use of suc									



Notice Period is 01st Dece	mber 2024 –	07th December 2024	Poucht (No of ot	100 A 44	Notice Period is 01st Dece	ember 2024 –	07th December 2024	Bourst (No of O	aroc Aft
Effective Change Date	Stock Name	Buyer/ Seller Name [Classification]	Bought / (Sold) ['000]	No. of Sha Trade	['000]	Effective Change Date	Stock Name	Buyer/ Seller Name [Classification]	Bought / (Sold) ['000]	No. of Sha Trade	['000]
02 DEC 2024 - 02 DEC 2024	LBS	KUMPULAN WANG PERSARAAN (DIPERBADANKAN)	Total -87	Total 141,553	% Held 9.157	03 DEC 2024 - 05 DEC 2024	OLYMPIA	TAN SRI DATO' YAP YONG SEONG [DIR/CEO]	Total 2,375	Total 560614	% Held 54.775
29 NOV 2024 - 29 NOV 2024	LBS	[SSH] KUMPULAN WANG PERSARAAN (DIPERBADANKAN)	-480	141,640	9.162	03 DEC 2024 - 05 DEC 2024	OLYMPIA	TAN SRI DATO' YAP YONG SEONG [SSH]	2,375	560614	54.775
		[SSH]				28 NOV 2024 - 02 DEC 2024 28 NOV 2024 - 02 DEC 2024	OLYMPIA OLYMPIA	DATO' SRI YAP WEE KEAT [DIR/CEO] DATO' SRI YAP WEE KEAT [SSH]	4,571 4,571	558229 558229	54.544 54.544
29 NOV 2024 - 29 NOV 2024	LBS	TAN SRI DATO' SRI IR. (DR.) LIM HOCK SAN JP [DIR/ CEO]	150	613,317	39.676	28 NOV 2024 - 02 DEC 2024	OLYMPIA	DATUK YAP WEE CHUN [SSH]	4,571	558184	54.54
29 NOV 2024 - 29 NOV 2024 04 DEC 2024 - 04 DEC 2024	LBS LWSABAH	TAN SRI DATO' SRI IR. (DR.) LIM HOCK SAN JP [SSH] MR LIAW HEN KONG [DIR/CEO]	150 60	610,047 173,674	39.465 36.703	28 NOV 2024 - 02 DEC 2024 28 NOV 2024 - 02 DEC 2024	OLYMPIA OLYMPIA	DUTA EQUITIES SDN BHD [SSH] TAN SRI DATO' YAP YONG SEONG [DIR/CEO]	4,571 4,571	558184 558240	54.54 54.545
29 NOV 2024 - 29 NOV 2024	LWSABAH	MADAM CHIN LEE LING [DIR/CEO]	60	173,674	36.704	28 NOV 2024 - 02 DEC 2024 05 DEC 2024 - 05 DEC 2024	OLYMPIA PADINI	TAN SRI DATO' YAP YONG SEONG [SSH] KUMPULAN WANG PERSARAAN (DIPERBADANKAN)	4,571 48	558240 67000	54.545 10.184
29 NOV 2024 - 29 NOV 2024 29 NOV 2024 - 29 NOV 2024	LWSABAH LWSABAH	MADAM CHIN LEE LING [SSH] MR LIAW HEN KONG [SSH]	60 60	173,674 173,674	36.704 36.703			[SSH]			
04 DEC 2024 - 04 DEC 2024	M&A	CIK SITI NUR AISHAH BINTI ISHAK [SSH]	100	125,992	6.304	03 DEC 2024 - 03 DEC 2024 04 DEC 2024 - 04 DEC 2024	PADINI PADINI	EMPLOYEES PROVIDENT FUND BOARD [SSH] KUMPULAN WANG PERSARAAN (DIPERBADANKAN)	150 120	48484 66952	7.369 10.177
02 DEC 2024 - 02 DEC 2024 29 NOV 2024 - 29 NOV 2024	M&A M&A	CIK SITI NUR AISHAH BINTI ISHAK [SSH]	-300 10	125,892 126,192	6.299 6.314	02 DEC 2024 - 02 DEC 2024	PADINI	[SSH] EMPLOYEES PROVIDENT FUND BOARD [SSH]	200	48334	7.347
03 DEC 2024 - 05 DEC 2024	MAG	CIK SITI NUR AISHAH BINTI ISHAK [SSH] MR MELVIN LIM CHUN WOEI [DIR/CEO]	-9,651	38,000	2.029	02 DEC 2024 - 02 DEC 2024	PADINI	CHONG CHIN LIN [SSH]	55 55	301105 337	45.766
03 DEC 2024 - 03 DEC 2024	MALAKOF	EMPLOYEES PROVIDENT FUND BOARD [SSH]	667	562,693	11.514	02 DEC 2024 - 02 DEC 2024 02 DEC 2024 - 02 DEC 2024	PADINI PADINI	MR BENJAMIN YONG TZE JET [DIR/CEO] YONG PANG CHAUN [DIR/CEO]	55	301105	45.767
03 DEC 2024 - 03 DEC 2024	MALAKOF	KUMPULAN WANG PERSARAAN (DIPERBADANKAN) ("KWAP") [SSH]	-1,000	453,307	9.275	02 DEC 2024 - 02 DEC 2024 28 NOV 2024 - 28 NOV 2024	PADINI PADINI	YONG PANG CHAUN [SSH] EMPLOYEES PROVIDENT FUND BOARD [SSH]	55 25	301105 48134	45.767 7.316
29 NOV 2024 - 29 NOV 2024 27 NOV 2024 - 27 NOV 2024	MALAKOF MALAKOF	EMPLOYEES PROVIDENT FUND BOARD [SSH] EMPLOYEES PROVIDENT FUND BOARD [SSH]	438 276	562,026 561,587	11.5 11.491	29 NOV 2024 - 29 NOV 2024 29 NOV 2024 - 29 NOV 2024	PADINI	CHONG CHIN LIN [SSH]	13	301050	45.758
27 NOV 2024 - 27 NOV 2024	MAXIS	EMPLOYEES PROVIDENT FUND BOARD ('EPF BOARD') [SSH]	-81	920,063	11.746	29 NOV 2024 - 29 NOV 2024 29 NOV 2024 - 29 NOV 2024	PADINI PADINI	MR BENJAMIN YONG TZE JET [DIR/CEO] YONG PANG CHAUN [DIR/CEO]	13 13	282 301050	0.043 45.758
04 DEC 2024 - 04 DEC 2024	MAYBANK	AMANAHRAYA TRUSTEES BERHAD - AMANAH SAHAM	1,417	3,635,756	30.13	29 NOV 2024 - 29 NOV 2024	PADINI	YONG PANG CHAUN [SSH]	13	301050	45.758
03 DEC 2024 - 03 DEC 2024	MAYBANK	BUMIPUTERA [SSH] EMPLOYEES PROVIDENT FUND BOARD [SSH]	1,121	1,537,564	12.742	05 DEC 2024 - 05 DEC 2024	PANAMY	KUMPULAN WANG PERSARAAN (DIPERBADANKAN) [SSH]	5	3566	5.87
03 DEC 2024 - 03 DEC 2024	MAYBANK	AMANAHRAYA TRUSTEES BERHAD - AMANAH SAHAM BUMIPUTERA [SSH]	478	3,634,339	30.118	03 DEC 2024 - 03 DEC 2024 04 DEC 2024 - 04 DEC 2024	PANAMY PANAMY	EMPLOYEES PROVIDENT FUND BOARD [SSH] KUMPULAN WANG PERSARAAN (DIPERBADANKAN)	21 22	6272 3561	10.325 5.862
02 DEC 2024 - 02 DEC 2024	MAYBANK	EMPLOYEES PROVIDENT FUND BOARD [SSH]	2,900	1,536,444	12.733	02 DEC 2024 - 02 DEC 2024	PANAMY	[SSH] EMPLOYEES PROVIDENT FUND BOARD [SSH]	53	6251	10.29
29 NOV 2024 - 29 NOV 2024 28 NOV 2024 - 28 NOV 2024	MAYBANK MAYBANK	EMPLOYEES PROVIDENT FUND BOARD [SSH] EMPLOYEES PROVIDENT FUND BOARD [SSH]	5,628 7,175	1,533,544 1,527,916	12.709 12.662	28 NOV 2024 - 28 NOV 2024	PANAMY	EMPLOYEES PROVIDENT FUND BOARD [SSH]	1	6198	10.203
27 NOV 2024 - 27 NOV 2024	MAYBANK	EMPLOYEES PROVIDENT FUND BOARD [SSH]	14,385	1,520,740	12.603	27 NOV 2024 - 27 NOV 2024 05 DEC 2024 - 05 DEC 2024	PANAMY PAVREIT	EMPLOYEES PROVIDENT FUND BOARD [SSH] KUMPULAN WANG PERSARAAN (DIPERBADANKAN)	15 104	6197 210613	10.201 5.754
04 DEC 2024 - 04 DEC 2024 29 NOV 2024 - 29 NOV 2024	METRO METRO	MR LIM WAI KHONG [DIR/CEO] DR TAY SWI PENG @ TEE SWI PENG [DIR/CEO]	48 331	7,054 473,814	0.721	04 DEC 2024 - 04 DEC 2024	PAVREIT	[SSH] KUMPULAN WANG PERSARAAN (DIPERBADANKAN)	266	210510	5.751
29 NOV 2024 - 29 NOV 2024 29 NOV 2024 - 29 NOV 2024	METRO	DR TAY SWI PENG @ TEE SWI PENG [DIR/CEO] DR TAY SWI PENG @ TEE SWI PENG [SSH]	331	473,814	48.402	03 DEC 2024 - 03 DEC 2024	PBBANK	[SSH] EMPLOYEES PROVIDENT FUND BOARD [SSH]	1,939	2894565	14.91
28 NOV 2024 - 28 NOV 2024 03 DEC 2024 - 03 DEC 2024	METRO MFCB	MR LIM WAI KHONG [DIR/CEO] EMPLOYEES PROVIDENT FUND BOARD [SSH]	353 -102	7,007 56,372	0.716	02 DEC 2024 - 02 DEC 2024	PBBANK	EMPLOYEES PROVIDENT FUND BOARD [SSH]	923	2892626	14.9
02 DEC 2024 - 02 DEC 2024	MFCB	EMPLOYEES PROVIDENT FUND BOARD [SSH] EMPLOYEES PROVIDENT FUND BOARD [SSH]	-102 -64	56,372	5.981	04 DEC 2024 - 04 DEC 2024 04 DEC 2024 - 04 DEC 2024	PBBANK PBBANK	CONSOLIDATED TEH HOLDINGS SDN BERHAD [SSH] THE ESTATE OF THE LATE TAN SRI DATO' SRI DR. TEH	-220,294 -220,294	4200680 4324237	21.64 22.28
04 DEC 2024 - 05 DEC 2024	MGB	TAN SRI DATO' SRI IR. (DR.) LIM HOCK SAN JP [DIR/ CEO]	125	342,465	57.882	29 NOV 2024 - 29 NOV 2024	PBBANK	HONG PIOW [SSH] EMPLOYEES PROVIDENT FUND BOARD [SSH]	9,429	2891704	14.9
04 DEC 2024 - 05 DEC 2024	MGB	TAN SRI DATO' SRI IR. (DR.) LIM HOCK SAN JP [SSH]	125	342,465	57.882	28 NOV 2024 - 28 NOV 2024	PBBANK	EMPLOYEES PROVIDENT FUND BOARD [SSH]	5,335	2882275	14.85
02 DEC 2024 - 02 DEC 2024 02 DEC 2024 - 03 DEC 2024	MGB MGB	DATO' BEH HANG KONG [DIR/CEO] TAN SRI DATO' SRI IR. (DR.) LIM HOCK SAN JP [DIR/	27 120	3689 342,340	0.624 57.861	27 NOV 2024 - 27 NOV 2024 04 DEC 2024 - 05 DEC 2024	PBBANK PCCS	EMPLOYEES PROVIDENT FUND BOARD [SSH] MADAM TAN KWEE KEE [SSH]	7,901 110	2876740 101122	14.82 45.842
02 DEC 2024 - 03 DEC 2024	MGB	CEO] TAN SRI DATO' SRI IR. (DR.) LIM HOCK SAN JP [SSH]	120	342,340	57.861	04 DEC 2024 - 05 DEC 2024	PCCS	MR CHAN CHOO SING [SSH]	110	101122	45.842
29 NOV 2024 - 29 NOV 2024	MIKROMB	CARTABAN NOMINEES (TEMPATAN) SDN BHD - RHB	-64,409	317,928	29.616	05 DEC 2024 - 05 DEC 2024	PENTA	KUMPULAN WANG PERSARAAN (DIPERBADANKAN) [SSH]	-1,065	41212	5.794
		TRUSTEES BERHAD FOR KENANGA ISLAMIC ABSOLUTE RETURN FUND [SSH]				04 DEC 2024 - 04 DEC 2024	PENTA	KUMPULAN WANG PERSARAAN (DIPERBADANKAN) [SSH]	-197	42277	5.944
03 DEC 2024 - 04 DEC 2024 03 DEC 2024 - 03 DEC 2024	MINOX MISC	MR NG KUAN HUA [DIR/CEO] EMPLOYEES PROVIDENT FUND BOARD [SSH]	-600 207	2,300 539,242	0.639	29 NOV 2024 - 29 NOV 2024 27 NOV 2024 - 27 NOV 2024	PENTA PENTA	EMPLOYEES PROVIDENT FUND BOARD [SSH] EMPLOYEES PROVIDENT FUND BOARD [SSH]	-63 -178	58781 58843	8.264 8.272
02 DEC 2024 - 02 DEC 2024	MISC	EMPLOYEES PROVIDENT FUND BOARD [SSH]	1,599	539,035	12.076	02 DEC 2024 - 02 DEC 2024	PETDAG	EMPLOYEES PROVIDENT FUND BOARD ("EPF BOARD")	-100	123249	12.406
29 NOV 2024 - 29 NOV 2024 28 NOV 2024 - 28 NOV 2024	MISC		75 717	537,437 537,423	12.04 12.04	29 NOV 2024 - 29 NOV 2024	PETDAG	[SSH] EMPLOYEES PROVIDENT FUND BOARD ("EPF BOARD")	14	123349	12.416
27 NOV 2024 - 27 NOV 2024	MISC	EMPLOYEES PROVIDENT FUND BOARD [SSH]	466	536,707	12.024	28 NOV 2024 - 28 NOV 2024	PETDAG	[SSH] EMPLOYEES PROVIDENT FUND BOARD ("EPF BOARD")	37	123070	12.388
04 DEC 2024 - 04 DEC 2024 04 DEC 2024 - 04 DEC 2024	MITRA MKHOP	MISS TAN MEI YIN [DIR/CEO] TAN SRI DATO' CHEN KOOI CHIEW @ CHENG NGI	100 50	4,898 698918	0.646 68.76	27 NOV 2024 - 27 NOV 2024	PETDAG	[SSH] EMPLOYEES PROVIDENT FUND BOARD ("EPF BOARD")	54	122960	12.377
		CHONG [SSH]				05 DEC 2024 - 05 DEC 2024	PETGAS	[SSH] KUMPULAN WANG PERSARAAN (DIPERBADANKAN)	31	197383	9.975
04 DEC 2024 - 04 DEC 2024	МКНОР	TAN SRI DATO' CHEN KOOI CHIEW @ CHENG NGI CHONG [DIR/CEO]	50	698918	68.76	03 DEC 2024 - 03 DEC 2024	PETGAS	("KWAP") [SSH] EMPLOYEES PROVIDENT FUND BOARD [SSH]	19	247071	12.486
29 NOV 2024 - 02 DEC 2024 29 NOV 2024 - 29 NOV 2024	МКНОР МКНОР	CHEN CHOY & SONS REALTY SDN. BHD. [SSH] DATUK CHEN FOOK WAH [SSH]	-35 -35	696428 696,545	68.515 68.526	02 DEC 2024 - 02 DEC 2024	PETGAS	EMPLOYEES PROVIDENT FUND BOARD [SSH]	50	247078	12.487
29 NOV 2024 - 29 NOV 2024	мкнор	MKH BERHAD [SSH]	-35	662,667	65.193	29 NOV 2024 - 29 NOV 2024 28 NOV 2024 - 28 NOV 2024	PETGAS PETGAS	EMPLOYEES PROVIDENT FUND BOARD [SSH] EMPLOYEES PROVIDENT FUND BOARD [SSH]	287 -2,425	247054 246793	12.485 12.472
29 NOV 2024 - 29 NOV 2024	МКНОР	TAN SRI DATO' CHEN KOOI CHIEW @ CHENG NGI CHONG [DIR/CEO]	-35	698,868	68.755	27 NOV 2024 - 27 NOV 2024	PETGAS	EMPLOYEES PROVIDENT FUND BOARD [SSH]	236	249219	12.595
29 NOV 2024 - 29 NOV 2024	МКНОР	TAN SRI DATO' CHEN KOOI CHIEW @ CHENG NGI CHONG [SSH]	-35	698,868	68.755	02 DEC 2024 - 03 DEC 2024 02 DEC 2024 - 03 DEC 2024	PLB PLB	DATO SERI ONG CHOO HOON [DIR/CEO] DATO SERI ONG CHOO HOON [SSH]	-149 -149	64655 64655	57.525 57.525
29 NOV 2024 - 29 NOV 2024	МКНОР	TAN SRI DATUK CHEN LOK LOI [DIR/CEO]	-35	699,214	68.789	02 DEC 2024 - 03 DEC 2024 02 DEC 2024 - 02 DEC 2024	PLB PPB	LEADING BUILDERS SDN BHD [SSH] EMPLOYEES PROVIDENT FUND BOARD [SSH]	-149 33	57414 182880	51.082 12.855
29 NOV 2024 - 29 NOV 2024 29 NOV 2024 - 02 DEC 2024	MKHOP MPAY	TAN SRI DATUK CHEN LOK LOI [SSH] DATO' CHEW CHEE SENG [DIR/CEO]	-35 1,750	699,214 283,242	68.789 27.444	29 NOV 2024 - 29 NOV 2024	PPB	EMPLOYEES PROVIDENT FUND BOARD [33H]	200	182847	12.853
29 NOV 2024 - 02 DEC 2024	MPAY	DATO' CHEW CHEE SENG [SSH]	1,750	283,242	27.444	03 DEC 2024 - 03 DEC 2024 02 DEC 2024 - 03 DEC 2024	PRESTAR PTARAS	MR TOH YEW KEAT [SSH] DR CHIU HONG KEONG [DIR/CEO]	-3,000 29	100106 97259	27.88 58.638
02 DEC 2024 - 02 DEC 2024 29 NOV 2024 - 29 NOV 2024	MRDIY MRDIY	EMPLOYEES PROVIDENT FUND BOARD [SSH] EMPLOYEES PROVIDENT FUND BOARD [SSH]	266 1,705	672,061 671,796	7.104 7.101	02 DEC 2024 - 03 DEC 2024	PTARAS	DR CHIU HONG KEONG [SSH]	29	97259	58.638
28 NOV 2024 - 28 NOV 2024	MRDIY	EMPLOYEES PROVIDENT FUND BOARD [SSH]	3,000	670,091	7.083	02 DEC 2024 - 03 DEC 2024 02 DEC 2024 - 03 DEC 2024	PTARAS PTARAS	MADAM KHOO YOK KEE [DIR/CEO] MADAM KHOO YOK KEE [SSH]	29 29	97259 97259	58.638 58.638
29 NOV 2024 - 29 NOV 2024 03 DEC 2024 - 04 DEC 2024	MSNIAGA MUDA	SHAPADU CAPITAL SDN. BHD. [SSH] MADAM SIN POAY SIM [SSH]	2 18	16,944 118,468	28.053 38.837	02 DEC 2024 - 03 DEC 2024	PTARAS	PINTARAS BINA SDN BHD [SSH]	29	60493	36.471
03 DEC 2024 - 04 DEC 2024	MUDA	MISS LIM SIEW LING [DIR/CEO]	18	118,498	38.845	04 DEC 2024 - 04 DEC 2024 04 DEC 2024 - 04 DEC 2024	PWRWELL PWRWELL	MADAM WONG YOKE YEN [DIR/CEO] MR SOH WEI WEI [DIR/CEO]	-53,344 16,005	27914 16005	4.808 2.757
03 DEC 2024 - 04 DEC 2024 02 DEC 2024 - 02 DEC 2024	MUDA MUDA	MISS LIM SIEW LING [SSH] MADAM SIN POAY SIM [SSH]	18 13	118,498 118,450	38.845 38.83	02 DEC 2024 - 04 DEC 2024	RESINTC	MISS WEI HWEI HONG [DIR/CEO]	76 76	16773 16733	8.628
29 NOV 2024 - 02 DEC 2024	MUDA	· · ·	43	118,450	38.83	02 DEC 2024 - 04 DEC 2024 02 DEC 2024 - 04 DEC 2024	RESINTC RESINTC	MISS WEI HWEI HONG [SSH] MR TEH LENG KANG [DIR/CEO]	76 76	16733 16773	8.628 8.628
29 NOV 2024 - 02 DEC 2024	MUDA	MISS LIM SIEW LING [SSH]	43 50	118480	38.84	02 DEC 2024 - 04 DEC 2024 03 DEC 2024 - 03 DEC 2024	RESINTC RHBBANK	MR TEH LENG KANG [SSH] EMPLOYEES PROVIDENT FUND BOARD [SSH]	76 8,500	16773 1682269	8.628 38.589
02 DEC 2024 - 02 DEC 2024 29 NOV 2024 - 02 DEC 2024	MUDA MUDA	MADAM SIN POAY SIM [SSH] MISS LIM SIEW LING [DIR/CEO]	50 80	118487 118517	38.842 38.852	02 DEC 2024 - 02 DEC 2024	RHBBANK	EMPLOYEES PROVIDENT FUND BOARD [SSH]	6,000	1673769	38.394
29 NOV 2024 - 02 DEC 2024	MUDA	MISS LIM SIEW LING [SSH]	80	118517	38.852	29 NOV 2024 - 29 NOV 2024 28 NOV 2024 - 28 NOV 2024	RHBBANK RHBBANK	EMPLOYEES PROVIDENT FUND BOARD [SSH] EMPLOYEES PROVIDENT FUND BOARD [SSH]	13,125 15,036	1667769 1654644	38.256 37.955
05 DEC 2024 - 05 DEC 2024 28 NOV 2024 - 29 NOV 2024	NATGATE NATGATE	DATO' SERI WONG SIEW HAI [DIR/CEO] DATIN TAN AH GEOK [SSH]	-25 770	5521 1245390	0.242 54.703	27 NOV 2024 - 27 NOV 2024	RHBBANK	EMPLOYEES PROVIDENT FUND BOARD [SSH]	-63,581	1639608	37.61
28 NOV 2024 - 29 NOV 2024	NATGATE	DATO' OOI ENG LEONG [DIR/CEO]	770	1245392	54.703	28 NOV 2024 - 28 NOV 2024 28 NOV 2024 - 28 NOV 2024	RL RL	DATO' WAN HASSAN BIN MOHD JAMIL [DIR/CEO] DATO' WAN HASSAN BIN MOHD JAMIL [SSH]	-10,000 -10,000	51926 51926	15.507 15.507
28 NOV 2024 - 29 NOV 2024 02 DEC 2024 - 04 DEC 2024	NATGATE NCT	DATO' OOI ENG LEONG [SSH] CHONG KEAT SDN. BHD. [SSH]	770 -580	1245390 106480	54.703 5.812	28 NOV 2024 - 28 NOV 2024	RL	ENCIK MAD HAIMI BIN ABU HASSAN [SSH]	-10,000	47836	14.285
29 NOV 2024 - 29 NOV 2024	NCT	DATO' SRI YAP NGAN CHOY [DIR/CEO]	210	983088	53.655	28 NOV 2024 - 28 NOV 2024 28 NOV 2024 - 28 NOV 2024	RL RL	MR THIEN CHIET CHAI [DIR/CEO] MR THIEN CHIET CHAI [SSH]	-4,000 -4,000	79300 79300	23.681 23.681
29 NOV 2024 - 29 NOV 2024 29 NOV 2024 - 29 NOV 2024	NCT NCT		210 210	983088 957280	53.655 52.247	28 NOV 2024 - 28 NOV 2024	RL SALUTE	RESERVOIR LINK HOLDINGS SDN. BHD. [SSH] MR CHIA CHEE HOONG [DIR/CEO]	-10,000	45210 900	13.501 0.21
29 NOV 2024 - 29 NOV 2024	NCT	DATO' YAP FOOK CHOY [SSH]	210	957280	52.247	03 DEC 2024 - 03 DEC 2024 02 DEC 2024 - 02 DEC 2024	SALUTE	MR CHIA CHEE HOONG [DIR/CEO] MR CHIA CHEE HOONG [DIR/CEO]	-200 -200	900 1100	0.21
29 NOV 2024 - 29 NOV 2024 02 DEC 2024 - 02 DEC 2024	NCT NE	YBG YAP CONSOLIDATED SDN. BHD. [SSH] MR NG CHAY CHIN [DIR/CEO]	210 1,679	921448 429710	50.291 58.069	29 NOV 2024 - 29 NOV 2024 28 NOV 2024 - 28 NOV 2024	SAM SAM	EMPLOYEES PROVIDENT FUND BOARD [SSH] EMPLOYEES PROVIDENT FUND BOARD [SSH]	81 80	43515 43435	6.428 6.416
02 DEC 2024 - 02 DEC 2024 02 DEC 2024 - 02 DEC 2024	NE	MR NG CHAY CHIN [SSH]	1,679	429710	58.069	27 NOV 2024 - 27 NOV 2024	SAM	EMPLOYEES PROVIDENT FUND BOARD [SSH]	59	43354	6.404
03 DEC 2024 - 03 DEC 2024 02 DEC 2024 - 02 DEC 2024	NESTLE NESTLE	EMPLOYEES PROVIDENT FUND BOARD [SSH] EMPLOYEES PROVIDENT FUND BOARD [SSH]	9 13	28976 28967	12.356 12.353	04 DEC 2024 - 04 DEC 2024 03 DEC 2024 - 03 DEC 2024	SAPIND SAPIND	MR KOH KOK HOOI [SSH] MR KOH KOK HOOI [SSH]	6 6	7919 7913	10.881 10.873
02 DEC 2024 - 02 DEC 2024 29 NOV 2024 - 29 NOV 2024	NESTLE	EMPLOYEES PROVIDENT FUND BOARD [SSH] EMPLOYEES PROVIDENT FUND BOARD [SSH]	13 28	28967 28961	12.353 12.35	02 DEC 2024 - 02 DEC 2024	SAPIND	MR KOH KOK HOOI [SSH]	8	7907	10.864
28 NOV 2024 - 28 NOV 2024	NESTLE		12	28933	12.338	29 NOV 2024 - 29 NOV 2024 28 NOV 2024 - 28 NOV 2024	SAPIND SAPIND	MR KOH KOK HOOI [SSH] MR KOH KOK HOOI [SSH]	11 5	7899 7888	10.853 10.838
27 NOV 2024 - 27 NOV 2024 05 DEC 2024 - 05 DEC 2024	NESTLE NOTION	EMPLOYEES PROVIDENT FUND BOARD [SSH] MR CHOO WING YEW [DIR/CEO]	34 300	28911 8200	12.329 1.561	04 DEC 2024 - 05 DEC 2024	SBH	MR TAN YOK JIN [DIR/CEO]	146	57797	6.509
28 NOV 2024 - 29 NOV 2024	OASIS		3,580	17235	11.711	04 DEC 2024 - 05 DEC 2024 02 DEC 2024 - 03 DEC 2024	SBH SBH	MR TAN YOK JIN [SSH] MR TAN YOK JIN [DIR/CEO]	146 165	57797 57651	6.509 6.492
28 NOV 2024 - 29 NOV 2024 28 NOV 2024 - 29 NOV 2024	OASIS OASIS		3,580 3,580	35285 35285	23.976 23.976	02 DEC 2024 - 03 DEC 2024 05 NOV 2024 - 05 NOV 2024	SBH	MR TAN YOK JIN [SSH]	165	57651	6.492
03 DEC 2024 - 05 DEC 2024	OLYMPIA	DATO' SRI YAP WEE KEAT [DIR/CEO]	2,375	560603	54.774	05 NOV 2024 - 05 NOV 2024	SCGM SCGM	DATO' SRI LEE HOCK SENG [DIR/CEO] DATO' SRI LEE HOCK SENG [SSH]	1	10323 10323	5.361 5.361
03 DEC 2024 - 05 DEC 2024 03 DEC 2024 - 05 DEC 2024	OLYMPIA OLYMPIA	DATO' SRI YAP WEE KEAT [SSH] DATUK YAP WEE CHUN [SSH]	2,375 2,375	560603 560559	54.774 54.77	05 NOV 2024 - 05 NOV 2024 05 NOV 2024 - 05 NOV 2024	SCGM SCGM	MISS LEE LIH CHYONG [DIR/CEO] MISS LEE LIH CHYONG [SSH]	1	10323 10323	5.361 5.361
03 DEC 2024 - 05 DEC 2024	OLYMPIA		2,375	560559	54.77	00 110 Y 2024 - 00 110 Y 2024					0.001

Disclaimer: The Information in Insider Activity is extracted from <u>www.shareinvestor.com/fundamental/insider_trades</u>. The information on this page is provided as a service to readers. It does not constitute financial advice and/or any investment recommendations. We assume no liability for damages resulting from or arising out of the use of such information. Whilst every effort is made to ensure accuracy, the information presented is not the official record of shareholder filings. Readers are advised to read the original filings on the Bursa Malaysia website at www.bursamalaysia.com



Notice Period is 01st Decem	nber 2024 –	07th December 2024				Notice Period is 01st Dece	ember 2024 –	07th December 2024	ļr		
	Stock Name	Buyer/ Seller Name [Classification]	Bought / (Sold) ['000] Total	No. of Sha Trade Total		Effective Change Date	Stock Name	Buyer/ Seller Name [Classification]	Bought / (Sold) ['000] Total	No. of Sha Trade Total	
05 DEC 2024 - 05 DEC 2024 S		SAMARANG UCITS - SAMARANG ASIAN PROSPERITY [SSH]	-0.7	19045	5.432	28 NOV 2024 - 28 NOV 2024	SUNWAY	ACTIVE EQUITY SDN BHD [SSH]	-50,000	2676149	47.04
04 DEC 2024 - 04 DEC 2024 S	SCIPACK	SAMARANG UCITS - SAMARANG ASIAN PROSPERITY	-2	19045	5.432	28 NOV 2024 - 28 NOV 2024 28 NOV 2024 - 28 NOV 2024	SUNWAY SUNWAY	MADAM SARENA CHEAH YEAN THE [DIR/CEO]	-100,000	3304313	58.08
03 DEC 2024 - 03 DEC 2024 S		[SSH] SAMARANG UCITS - SAMARANG ASIAN PROSPERITY	-0.3	19048	5.433	28 NOV 2024 - 28 NOV 2024 28 NOV 2024 - 28 NOV 2024	SUNWAY	MADAM SARENA CHEAH YEAN TIH [SSH] MR ADRIAN CHEAH YEAN SUN [SSH]	-100,000	3304313 3298199	58.08 57.97
		[SSH]				28 NOV 2024 - 28 NOV 2024	SUNWAY	MR EVAN CHEAH YEAN SHIN [DIR/CEO]	-100,000	3303084	58.06
			1,571 1,000	59087 470132	6.87 6.798	28 NOV 2024 - 28 NOV 2024 28 NOV 2024 - 28 NOV 2024	SUNWAY SUNWAY	MR EVAN CHEAH YEAN SHIN [SSH] PUAN SRI DATIN SERI DR. SUSAN CHEAH SEOK CHENG	-100,000	3303084 3309195	58.06 58.17
		[SSH]						[SSH]			
			500 305	1132070 469132	16.37 6.783	28 NOV 2024 - 28 NOV 2024 28 NOV 2024 - 28 NOV 2024	SUNWAY SUNWAY	SUNGEI WAY CORPORATION SDN BHD [SSH] TAN SRI SIR DR. JEFFREY CHEAH FOOK LING KBE AO	-50,000	2507503 3309195	44.08 58.17
		[SSH]	941	1131726				[DIR/CEO]			
			856	468827	16.364 6.779	28 NOV 2024 - 28 NOV 2024	SUNWAY	TAN SRI SIR DR. JEFFREY CHEAH FOOK LING KBE AO [SSH]	-100,000	3309195	58.17
27 NOV 2024 - 28 NOV 2024 S		[SSH] EMPLOYEES PROVIDENT FUND BOARD [SSH]	600	1130785	16.351	27 NOV 2024 - 27 NOV 2024	SUNWAY	EMPLOYEES PROVIDENT FUND BOARD [SSH]	241	370884	6.52
	SDG	KUMPULAN WANG PERSARAAN (DIPERBADANKAN)	832	467971	6.766	04 DEC 2024 - 04 DEC 2024 04 DEC 2024 - 04 DEC 2024	SUNWAY-PA SUNWAY-PA	MADAM SARENA CHEAH YEAN TIH [DIR/CEO] MR EVAN CHEAH YEAN SHIN [DIR/CEO]	360,139 360,029	360139 360029	73.67 73.65
28 NOV 2024 - 28 NOV 2024 S		[SSH] KUMPULAN WANG PERSARAAN (DIPERBADANKAN)	-89	467138	6.755	04 DEC 2024 - 04 DEC 2024	SUNWAY-PA	TAN SRI DATO' (DR.) CHEW CHEE KIN [DIR/CEO]	4,609	4609	0.95
		[SSH]				04 DEC 2024 - 04 DEC 2024	SUNWAY-PA	TAN SRI SIR DR. JEFFREY CHEAH FOOK LING KBE AO [DIR/CEO]	360,554	360554	73.75
		MR TAN KIM CHAI [DIR/CEO] MR TAN KIM CHAI [SSH]	-200 -200	100377 98886	24.504 24.504	29 NOV 2024 - 29 NOV 2024	SYSTECH	DATO' HOOI JIA HAO [DIR/CEO]	-1,355	260630	40.557
03 DEC 2024 - 03 DEC 2024 S		DATO LEE HEAN GUAN [SSH]	152	23626	29.723	29 NOV 2024 - 29 NOV 2024	SYSTECH	DATO' HOOI JIA HAO [SSH]	-1,355	260630	40.557
			152 152	10373 10778	13.05 13.56	05 DEC 2024 - 05 DEC 2024 03 DEC 2024 - 03 DEC 2024	TAANN TAKAFUL	UMANG NANGKU JABU [DIR/CEO] EMPLOYEES PROVIDENT FUND BOARD [SSH]	10 482	10 154164	0.002
			152	10778	13.56	02 DEC 2024 - 02 DEC 2024	TECHBND	MADAM TAN SIEW GEAK [DIR/CEO]	500	611	0.089
			152	10812	13.602	02 DEC 2024 - 02 DEC 2024	TECHBND	MR LEE SENG THYE [DIR/CEO]	1,350	345781	50.334
			152 196	10826 63102	13.62 5.278	02 DEC 2024 - 02 DEC 2024 02 DEC 2024 - 02 DEC 2024	TECHBND TECHBND	MR LEE SENG THYE [SSH] SONICBOND SDN BHD [SSH]	1,350 1,350	345781 345781	50.334 50.334
		[SSH]				03 DEC 2024 - 03 DEC 2024	TENAGA	EMPLOYEES PROVIDENT FUND BOARD [SSH]	2,733	1039341	17.88
04 DEC 2024 - 04 DEC 2024 S		KUMPULAN WANG PERSARAAN (DIPERBADANKAN) [SSH]	498	62905	5.261	02 DEC 2024 - 02 DEC 2024	TENAGA	EMPLOYEES PROVIDENT FUND BOARD [SSH]	1,062	1036608	17.83
05 DEC 2024 - 05 DEC 2024 S		KUMPULAN WANG PERSARAAN (DIPERBADANKAN) [SSH]	320	446884	6.556	29 NOV 2024 - 29 NOV 2024 28 NOV 2024 - 28 NOV 2024	TENAGA TENAGA	EMPLOYEES PROVIDENT FUND BOARD [SSH] EMPLOYEES PROVIDENT FUND BOARD [SSH]	7,021 6,923	1035545 1028524	17.81 17.69
03 DEC 2024 - 03 DEC 2024 S			3,131	1106794	16.239	27 NOV 2024 - 27 NOV 2024	TENAGA	EMPLOYEES PROVIDENT FUND BOARD [SSH]	6,000	1021601	17.57
04 DEC 2024 - 04 DEC 2024		KUMPULAN WANG PERSARAAN (DIPERBADANKAN) [SSH]	392	446564	6.552	27 NOV 2024 - 29 NOV 2024	TENAGA	KUMPULAN WANG PERSARAAN (DIPERBADANKAN) [SSH]	-269	405759	6.98
02 DEC 2024 - 03 DEC 2024 S	SIME	AMANAHRAYA TRUSTEES BERHAD - AMANAH SAHAM	4,135	2428557	35.632	29 NOV 2024 - 29 NOV 2024	THETA	ENCIK ZAINAL 'ABIDIN BIN ABD JALIL [DIR/CEO]	-2,000	10000	8.477
29 NOV 2024 - 02 DEC 2024		BUMIPUTERA [SSH] EMPLOYEES PROVIDENT FUND BOARD [SSH]	2,784	1103663	16.193	29 NOV 2024 - 29 NOV 2024	THETA THETA	ENCIK ZAINAL 'ABIDIN BIN ABD JALIL [SSH]	-2,000	10000 10000	8.477 8.477
02 DEC 2024 - 02 DEC 2024 S		KUMPULAN WANG PERSARAAN (DIPERBADANKAN) [SSH]	685	446172	6.546	29 NOV 2024 - 29 NOV 2024 29 NOV 2024 - 29 NOV 2024	THETA	PUAN HASLINAH HASSAN [SSH] THREADSTONE CAPITAL SDN. BHD. [SSH]	-2,000	10000	8.477
28 NOV 2024 - 28 NOV 2024 S			1,000	1101110	16.156	05 DEC 2024 - 05 DEC 2024	TIMECOM	KUMPULAN WANG PERSARAAN (DIPERBADANKAN) [SSH]	32	133410	7.216
28 NOV 2024 - 28 NOV 2024 S		KUMPULAN WANG PERSARAAN (DIPERBADANKAN) [SSH]	500	445487	6.536	03 DEC 2024 - 03 DEC 2024	TIMECOM	EMPLOYEES PROVIDENT FUND BOARD [SSH]	63	243809	13.187
27 NOV 2024 - 28 NOV 2024	SIME	AMANAHRAYA TRUSTEES BERHAD - AMANAH SAHAM	7,000	2424421	35.572	04 DEC 2024 - 04 DEC 2024	TIMECOM	KUMPULAN WANG PERSARAAN (DIPERBADANKAN) [SSH]	83	133378	7.214
26 NOV 2024 - 26 NOV 2024 S		BUMIPUTERA [SSH] EMPLOYEES PROVIDENT FUND BOARD [SSH]	300	1100110	16.141	03 DEC 2024 - 03 DEC 2024	TIMECOM	KUMPULAN WANG PERSARAAN (DIPERBADANKAN)	93	133295	7.21
	SIMEPROP	KUMPULAN WANG PERSARAAN (DIPERBADANKAN)	99	415693	6.113	28 NOV 2024 - 28 NOV 2024	TIMECOM	[SSH] EMPLOYEES PROVIDENT FUND BOARD [SSH]	14	243746	13.184
04 DEC 2024 - 04 DEC 2024 S		[SSH] AMANAHRAYA TRUSTEES BERHAD - AMANAH SAHAM	-7,000	2560000	37.642	27 NOV 2024 - 27 NOV 2024	TIMECOM	EMPLOYEES PROVIDENT FUND BOARD [SSH]	107	243732	13.183
		BUMIPUTERA [SSH]				03 DEC 2024 - 03 DEC 2024	тм	EMPLOYEE PROVIDENT FUND BOARD (EPF BOARD) [SSH]	3,000	604558	15.735
		EMPLOYEES PROVIDENT FUND BOARD [SSH] KUMPULAN WANG PERSARAAN (DIPERBADANKAN)	-4,350 251	698094 415594	10.265 6.111	04 DEC 2024 - 04 DEC 2024	ТМ	KUMPULAN WANG PERSARAAN (DIPERBADANKAN)	1,209	354233	9.231
03 DEC 2024 - 03 DEC 2024 S	SIMEPROP	[SSH] AMANAHRAYA TRUSTEES BERHAD - AMANAH SAHAM	-10,000	2567000	37.745	02 DEC 2024 - 02 DEC 2024	ТМ	[KWAP] [SSH] EMPLOYEE PROVIDENT FUND BOARD (EPF BOARD)	-336	601558	15.675
		BUMIPUTERA [SSH]						[SSH]			
		EMPLOYEES PROVIDENT FUND BOARD [SSH] EMPLOYEES PROVIDENT FUND BOARD [SSH]	-2,100 2,279	702444 704544	10.329 10.36	29 NOV 2024 - 29 NOV 2024	тм	EMPLOYEE PROVIDENT FUND BOARD (EPF BOARD) [SSH]	3,200	601894	15.684
	SIMEPROP	KUMPULAN WANG PERSARAAN (DIPERBADANKAN)	-751	415343	6.107	02 DEC 2024 - 02 DEC 2024	тм	KUMPULAN WANG PERSARAAN (DIPERBADANKAN) [KWAP] [SSH]	1,000	353024	9.199
29 NOV 2024 - 29 NOV 2024 S		[SSH] AMANAHRAYA TRUSTEES BERHAD - AMANAH SAHAM	-3,300	2577000	37.892	28 NOV 2024 - 28 NOV 2024	ТМ	EMPLOYEE PROVIDENT FUND BOARD (EPF BOARD)	3,071	598694	15.6
		BUMIPUTERA [SSH]				03 DEC 2024 - 04 DEC 2024	ТОМУРАК	[SSH] MR YONG KWET ON [DIR/CEO]	92	103609	24.033
28 NOV 2024 - 28 NOV 2024 S		AMANAHRAYA TRUSTEES BERHAD - AMANAH SAHAM BUMIPUTERA [SSH]	-12,200	2580300	37.941	03 DEC 2024 - 04 DEC 2024	ТОМУРАК	MR YONG KWET ON [SSH]	92	103609	24.033
		EMPLOYEES PROVIDENT FUND BOARD [SSH]	-284 -233	702264	10.326 5.997	05 DEC 2024 - 05 DEC 2024	TOPGLOV	KUMPULAN WANG PERSARAAN (DIPERBADANKAN) [SSH]	500	621097	7.753
		CIMB COMMERCE TRUSTEE BERHAD [SSH] KUMPULAN WANG PERSARAAN (DIPERBADANKAN)	-233	12808 143866	9.208	04 DEC 2024 - 04 DEC 2024	TOPGLOV	KUMPULAN WANG PERSARAAN (DIPERBADANKAN) [SSH]	622	620597	7.746
29 NOV 2024 - 29 NOV 2024 S		[SSH] EMPLOYEES PROVIDENT FUND BOARD [SSH]	59	155883	9.977	03 DEC 2024 - 03 DEC 2024	TOPGLOV	KUMPULAN WANG PERSARAAN (DIPERBADANKAN)	450	619975	7.739
		NORGES BANK [SSH]	-2,484	78830	5.046	02 DEC 2024 - 03 DEC 2024	TRC	[SSH] DATO RICHARD KHOO TENG SAN [DIR/CEO]	50	12611	2.68
			2,000	81313 79313	5.205 5.077	02 DEC 2024 - 03 DEC 2024	TRIMODE	DATIN SAM CHOI LAI [DIR/CEO]	100	28626	17.244
		NORGES BANK [SSH] NORGES BANK [SSH]	1,249	81313	5.205	02 DEC 2024 - 03 DEC 2024	TRIMODE	DATIN SAM CHOI LAI [SSH]	100	28626	17.244
		NORGES BANK [SSH]	1,407	80064	5.125	02 DEC 2024 - 03 DEC 2024 02 DEC 2024 - 03 DEC 2024	TRIMODE	DATO' HEW HAN SENG [DIR/CEO] DATO' HEW HAN SENG [SSH]	174 174	112005 112005	67.472 67.472
29 NOV 2024 - 29 NOV 2024 S		KUMPULAN WANG PERSARAAN (DIPERBADANKAN) [SSH]	121	144598	9.255	02 DEC 2024 - 02 DEC 2024	UCHITEC	MISS HAN CHIN LING [DIR/CEO]	80	220	0.048
			-92	50846	7.044	03 DEC 2024 - 03 DEC 2024	UOADEV	EMPLOYEES PROVIDENT FUND BOARD ("EPF BOARD") [SSH]	500	329446	12.556
		EMPLOYEES PROVIDENT FUND BOARD [SSH] DATIN CHUA SHOK TIM @ CHUA SIOK HOON [SSH]	-432 4	50939 166373	0.706	03 DEC 2024 - 03 DEC 2024	UTDPLT	EMPLOYEES PROVIDENT FUND BOARD [SSH]	-250	23424	5.647
			4	166373	52.257	02 DEC 2024 - 02 DEC 2024	UTDPLT	EMPLOYEES PROVIDENT FUND BOARD [SSH]	-184 -74	23674	5.708
			40 40	3280 3240	1.03 1.018	29 NOV 2024 - 29 NOV 2024 28 NOV 2024 - 28 NOV 2024	UTDPLT	EMPLOYEES PROVIDENT FUND BOARD [SSH] EMPLOYEES PROVIDENT FUND BOARD [SSH]	38	23858 23932	5.752 5.77
	SPSETIA	KUMPULAN WANG PERSARAAN (DIPERBADANKAN)	-632	400929	8.015	27 NOV 2024 - 27 NOV 2024	UTDPLT	EMPLOYEES PROVIDENT FUND BOARD [SSH]	87	23894	5.761
03 DEC 2024 - 03 DEC 2024 S		[SSH] EMPLOYEES PROVIDENT FUND BOARD [SSH]	2,300	457749	9.15	03 DEC 2024 - 03 DEC 2024 02 DEC 2024 - 02 DEC 2024	UWC	EMPLOYEES PROVIDENT FUND BOARD [SSH] EMPLOYEES PROVIDENT FUND BOARD [SSH]	-700	92302 93002	8.376 8.439
			773	455449	9.104	29 NOV 2024 - 29 NOV 2024	UWC	EMPLOYEES PROVIDENT FUND BOARD [SSH]	-94	93025	8.441
			549	454676	9.089	27 NOV 2024 - 27 NOV 2024	UWC	EMPLOYEES PROVIDENT FUND BOARD [SSH]	-111	93119	8.45
			46 6	46 100357	0.018 7.784	29 NOV 2024 - 29 NOV 2024 28 NOV 2024 - 28 NOV 2024	VS VS	EMPLOYEES PROVIDENT FUND BOARD [SSH] EMPLOYEES PROVIDENT FUND BOARD [SSH]	-223	336127 336350	8.683 8.689
			2	100351	7.783	27 NOV 2024 - 27 NOV 2024	VS	EMPLOYEES PROVIDENT FUND BOARD [SSH]	-302	336572	8.694
			1,119 368	100350 99230	7.783	03 DEC 2024 - 03 DEC 2024	WELLCHIP	MISS NG HOOI LANG [DIR/CEO]	50	6505	1.119
			10,108	98862	7.668	03 DEC 2024 - 03 DEC 2024 03 DEC 2024 - 03 DEC 2024	WELLCHIP WPRTS	MISS TANG SOO YEN [DIR/CEO] EMPLOYEES PROVIDENT FUND BOARD [SSH]	30 312	10412 291377	1.731 8.545
05 DEC 2024 - 05 DEC 2024 S		KUMPULAN WANG PERSARAAN (DIPERBADANKAN) ("KWAP") [SSH]	31	203015	5.928	04 DEC 2024 - 04 DEC 2024	WPRTS	KUMPULAN WANG PERSARAAN (DIPERBADANKAN)	-178	224187	6.575
03 DEC 2024 - 03 DEC 2024 S			298	553773	16.169	02 DEC 2024 - 02 DEC 2024	WPRTS	[SSH] EMPLOYEES PROVIDENT FUND BOARD [SSH]	1,054	291066	8.536
04 DEC 2024 - 04 DEC 2024 S	SUNREIT	KUMPULAN WANG PERSARAAN (DIPERBADANKAN) ("KWAP") [SSH]	215	202984	5.927	29 NOV 2024 - 29 NOV 2024	WPRTS	EMPLOYEES PROVIDENT FUND BOARD [SSH]	-116	290011	8.505
		EMPLOYEES PROVIDENT FUND BOARD [SSH]	150	553475	16.161	28 NOV 2024 - 28 NOV 2024	WPRTS	EMPLOYEES PROVIDENT FUND BOARD [SSH]	812	290127	8.508
			320,129 360,139	2996278 3664452	48.5 59.32	27 NOV 2024 - 27 NOV 2024 03 DEC 2024 - 04 DEC 2024	WPRTS XIN	EMPLOYEES PROVIDENT FUND BOARD [SSH] MR TAN BOON WOOI [DIR/CEO]	-220 610	289315 36310	8.484 7.582
		MADAM SARENA CHEAH YEAN TIH [DIR/CEO] MADAM SARENA CHEAH YEAN TIH [SSH]	360,139 360,139	3664452 3664452	59.32 59.32	03 DEC 2024 - 04 DEC 2024	XIN	MR TAN BOON WOOI [SSH]	610	36310	7.582
	SUNWAY	MR ADRIAN CHEAH YEAN SUN [SSH]	359,609	3657808	59.21	28 NOV 2024 - 28 NOV 2024 28 NOV 2024 - 28 NOV 2024	XINHWA	MR NG AIK CHUAN [DIR/CEO] MR NG AIK CHUAN [SSH]	-3,000	156136	61.072
		MR EVAN CHEAH YEAN SHIN [DIR/CEO] MR EVAN CHEAH YEAN SHIN [SSH]	360,029 360,029	3663112 3663112	59.3 59.3	28 NOV 2024 - 28 NOV 2024 02 DEC 2024 - 02 DEC 2024	XINHWA XL	MR NG AIK CHUAN [SSH] MITSUBISHI UFJ FINANCIAL GROUP INC [SSH]	-3,000 100	156136 23746	61.072 5.453
	SUNWAY	PUAN SRI DATIN SERI DR. SUSAN CHEAH SEOK CHENG		3669749	59.4	02 DEC 2024 - 02 DEC 2024	XL	MORGAN STANLEY [SSH]	100	23746	5.453
04 DEC 2024 - 04 DEC 2024 S		[SSH] SUNGEI WAY CORPORATION SDN BHD [SSH]	304,474	2811978	45.52	29 NOV 2024 - 29 NOV 2024 29 NOV 2024 - 29 NOV 2024	XL XL	MITSUBISHI UFJ FINANCIAL GROUP INC [SSH] MORGAN STANLEY [SSH]	280 280	23646 23646	5.424 5.424
	SUNWAY	TAN SRI SIR DR. JEFFREY CHEAH FOOK LING KBE AO	360,554	3669749	59.4	02 DEC 2024 - 02 DEC 2024	YINSON	EMPLOYEES PROVIDENT FUND BOARD [SSH]	500	509127	17.337
04 DEC 2024 - 04 DEC 2024 S	SUNWAY		360,554	3669749	59.4	29 NOV 2024 - 29 NOV 2024	YINSON	EMPLOYEES PROVIDENT FUND BOARD [SSH]	600	508627	17.32
		AO [SSH]	1,253	440081	7.12	29 NOV 2024 - 29 NOV 2024	YINSON	KUMPULAN WANG PERSARAAN (DIPERBADANKAN) [SSH]	333	224878	7.657
			3,637	11660	0.18	27 NOV 2024 - 27 NOV 2024	YINSON	EMPLOYEES PROVIDENT FUND BOARD [SSH]	1,614	508027	17.294
		EMPLOYEES PROVIDENT FUND BOARD [SSH]	2,052	436828	7.07	30 OCT 2024 - 30 OCT 2024 02 DEC 2024 - 02 DEC 2024	YTLPOWR ZENTECH	DATO' YEOH SOO KENG [DIR/CEO] MR WONG KOK FONG [DIR/CEO]	20 15,100	37427 15100	0.456
28 NOV 2024 - 28 NOV 2024 S	SUNWAY	EMPLOYEES PROVIDENT FUND BOARD [SSH]	63,893	434777	7.64						



Swan Consultancy marked a successful 2024 with an unforgettable year-end networking event themed 'Hollywoodland.' Held recently at the elegant Florentine La Bisteccheria Steakhouse, at Jalan Doraisamy, Kuala Lumpur, the

event brought together industry leaders, clients, and partners for an evening of celebration and camaraderie.

The night was a culinary and musical delight, featuring a lavish Italian-



Top: Jazzmin Wan, Xinyi Ching, Melanie Toh, Renee Toh, Joel Teruya, Stefani Wan, Mandy Tan, Stephanie Chow, Nazaruddin Azmi
 Bottom: Kahjin Gan, Chris Ser, William Yeo and Asyraf Hakimi from Swan Consultancy

inspired menu, including Caprese, Pizzette, Bruschette, Quinoa Salad, Risotto, Costata Di Manzo, Bigne, Cannoli, and Tiramisu.



Xinyi Ching and Datuk Benson Lau



Min Yuan Fong and Laurine Pereira-Fong



Bingley Sim and Stefani Wan



Sze Chiah Tee and Yan Jin Loh

The evening's ambiance was further elevated by a curated soundtrack of iconic movie themes spun by the talented DJ Jai Khan, creating a festive atmosphere reminiscent of classic Hollywood glamour.

The event featured a "Best Dressed Oscars" competition, awarding two main prizes and four consolation prizes to guests who embraced the theme with style. Additionally,



Raymond Hew, Mandy Tan, Prof. Dato Sri Dr. How Kok Choong J.P., Joel Teruya and JJ Teo



Jayden Pang, Max Tan and HY Tan



Wong Yih Ming and Xinyi Ching



Mohd Ariff bin Abdul Gani, Yusoff Iskandar Mohd Zaki, Fakhrul Haziq Mohd Setia, Sr. Muhammad Haziq Bahari, Sr Anuar Husin, YM Tunku Rozita Tunku Abdul Malek, Ahmad Marzuki Abu Manshor, Nazatul Syima Khairuddin, Suryani Baharudin, Noor Atiyya Mahmud



Mandy Tan and Jonathan Edward



Amber Ang and Chee Wai Ching



Heng Hooi Tan and Yao Yen Goh



Jia Hui Tan and Yi Ching Low

Jayden Pang and Steven Koh

guests were treated to 150 thoughtfully curated giveaways, ensuring everyone left with a piece of the night's magic.

Swan's Hollywoodland, its XV such

event, was cosponsored by its clients





Jia Ying Lee and JL Lee



George Low and Shin Kao Jack

AL



NAH

Tony Goh



NAHRAYA .

ASIA

YC Lee



Letticia Wong



Fintan Ng

and partners including AmanahRaya **REIT, Amazfit,** Arkwood Trustee, Agape ATP Corp, Central Café, Eco Asia Capital Advisory,



Kahjin Gan, Pui Yee Liew, Jeslyn Tee Zhi Lyn, Suzanne Leong and Jia Yu Wong



Shiok Mei Yew and Ivy Yong



Eunice Ling, Wayne Oh and Sabrina Halim



Kelly Neng and Woon Soon Fai



Adrian Chen, Dawne Chin and Steven Khoo



Inveșt |49

Kahjin Gan and Ryan Liang



Xinyi Ching, Shin See Tho Pey and Evelynn Kit



Wong Yoke Hoe, Simon Lim and Yap Kai Jie

FGCM Sdn. Bhd., Hektar REIT, Izen Event Management, JBL, Magma Group Berhad, Mercury Securities Group Berhad, Ni Hsin Group Berhad, Propel Global Berhad,



Edwin Lau, Monica Fung and Henry Yap



Wong Yoke Hoe, Kahjin Gan, Sunny Yeo and Chee Pun Ching

Sarawak Consolidated Industries Berhad, ShareInvestor Malaysia, SSF Home Group Berhad, Taghill Holdings Berhad, and Vanry Communications Sdn. Bhd.



Letticia Wong, Edward Stanislaus and Fintan Ng



Jia Hui Tan, Eunice Ng, Zing Sheng Khoo and Cai Yu Lee



Kahjin Gan and Mun Fong Ku



Aileen Tan and Christine Lee



Sabrina Halim and Bro Framestone

INVESTOR RELATIONS



Axiata Group Berhad (AXIATA) had announced the signing of a definitive agreement with Sinar Mas to progress the proposed merger of PT XL Axiata Tbk, PT Smartfren Telecom Tbk, and

Smartfren's subsidiary – PT Smart Telcom – in Indonesia. The transaction marks a major milestone in advancing Axiata's long-standing READ MORE commitment to the Indonesian market.



Cypark Resources Berhad (CYPARK), and

Terengganu Incorporated Sdn Bhd, the strategic investment arm of the Terengganu State Government, have signed a Heads of Agreement to establish a joint venture for the development of a 500MW Hybrid Hydro Floating Solar plant at Tasik Kenyir, Terengganu, Malaysia. This groundbreaking project, set to begin design in 2025, combines hybrid hydro and floating solar photovoltaic- technologies, marking a major milestone in Malaysia's transition to renewable energy.



The Board of Directors of Feytech Holdings Berhad (FEYTECH) wishes to announce that it had on 10 December 2024 entered into a joint venture

agreement with Wuhu Ruitai Auto Parts Co., Ltd. to jointly engage in the design, manufacturing and assembly of any components and/

or parts relating to automotive seats for the supply within Malaysia or overseas.





FSBM Holdings Berhad (FSBM), through its wholly owned subsidiary FSBM I-Centre Sdn. Bhd is partnering with Synergies Intelligent Systems, Inc., a US based leader in AI-driven solutions, to

technologically revolutionise the manufacturing landscape in Malaysia and Southeast Asia. This collaboration will introduce an innovative Consumer-to-Manufacturer (C2M) Platform,

transforming how custom-machining parts are designed, produced, and delivered.





The Board of Directors of **Gamuda Berhad (GAMUDA)** wishes to inform that its wholly-owned subsidiary, Gamuda Technologies Sdn Bhd has entered into a Joint Venture and Shareholders

Agreement with DNeX Solutions Sdn Bhd, a wholly-owned subsidiary of Dagang NeXchange Berhad on 10 December 2024

pertaining to the setting up of a joint venture company with equal shareholding of 50% (JV Company).







The Board of Directors of **MBSB** is pleased to announce that a Single-Tier Interim Cash Dividend of 2.75 sen per share has been declared for the financial year ending 31 December 2024 to be payable on 6 January 2025 to shareholders whose names appear in the Records of Depositors at the closure of business on 24 December 2024.

INVESTOR RELATIONS





World TRANSFORMING CITIES

SkyWorld Development Berhad (SKYWLD), an urban property developer, today entered into two strategic agreements with Penang Development

Corporation and PDC Properties Sdn Bhd to jointly develop more than 35,000 affordable housing units worth an estimated gross development value of RM13 billion in Penang. The joint development agreement stipulates that the three parties will jointly develop both Rumah Mampu Milik and the newly announced Rumah Bakat Baru MADANI schemes with homes priced between RM225,000 and a maximum of RM420,000, making home-ownership more accessible for READ MORE the B40 and M40 segments.

NAME OF COMPANY	OFFER	PERIOD	ISSUE PRICE	LISTING	DATE OF							
	OPENING	CLOSING	(Per Ordinary Share)	SOUGHT	LISTING							
SWIFT ENERGY TECHNOLOGY BERHAD	9 Dec 2024	23 Dec 2024	RM0.28	ACE MARKET	8 Jan 2025							
WINSTAR CAPITAL BERHAD	26 Nov 2024	3 Dec 2024	RM0.35	ACE MARKET	19 Dec 2024							
CARLO RINO GROUP BERHAD	28 Nov 2024	5 Dec 2024	RM0.27	ACE MARKET	18 Dec 2024							
VANZO HOLDINGS BERHAD	27 Nov 2024	4 Dec 2024	RM0.15	ACE MARKET	17 Dec 2024							
TOPVISION EYE SPECIALIST BERHAD	25 Dec 2024	3 Dec 2024	RM0.33	MAIN MARKET	16 Dec 2024							
HYDROPIPES BERHAD	-	-	RM0.25	LEAP MARKET	13 Dec 2024							

The information in the Investor Relations page is extracted from individual companies' announcements in www.bursamalaysia.com. The information on this page is provided as a service to readers. We assume no Disclaimer: liability for damages resulting from or arising out of the use of such information. Whilst every effort is made to ensure accuracy, the information presented has been simplified for your reading pleasure. Readers are advised to read the original and complete filings on the Bursa Malaysia website at https://www.bursamalaysia.com/market_information/announcements/company_announcement