

# MARKET SENTIMENTS

- Overnight Policy Rate (OPR) maintained at 3.0% - BNM
- SC'S Fikra Ace Seeks Fintech **Startups to Enhance Islamic Capital Market**
- Malaysia's wholesale and retail sales growth accelerates to 7.1% in May 2024 - DOSM See more on page 28-33
- **PLUS** See more on pages 19-26 **MSWG** Is PROTASCO Be Aware of an investment **ESG Bogus** opportunity? See more on pages 35-42 **13** VALUE STOCKS **REGIONAL MARKETS** 34 **GROWTH STOCKS INSIDER ACTIVITY** 43 14
  - 48

04 LEADERBOARD

**ALSO** 

COMPANY

**SPOTLIGHT** 

**Ekovest Berhad** 

See more on page **07** 

- **06** SHARIAH HOT STOCKS
- **08** SHARIAH MOMENTUM UP STOCKS
- **10** NON SHARIAH HOT STOCKS
- **12** UP TRENDING STOCKS

- 15 DIVIDEND STOCKS
- **BROKERS' CALL** 16
- 17 LONG COMPANIES
- **INVESTOR RELATIONS**

FRIDAY JULY 12 2024 Invest |2

# **SHAREINVESTOR**<sup>®</sup>

An AlphaInvest Company

Invest with Knowledge

### **INVESTOR PLATFORMS** Director

Darren Chong darren.chong@shareinvestor.com

**Business Development Manager** Jay Cheong jay.cheong.@shareinvestor.com

**Product & Marketing Manager** Daniel Wong daniel.wong@shareinvestor.com

### **ADMIN & OPERATIONS**

**Senior Executive** Watie Nordin watie.nordin@shareinvestor.com

Executive Silas Emmanuel Joseph silas.joseph@shareinvestor.com

### **PROCESS AUTOMATION & DATA ANALYTICS** Data Analyst

Tan Yong Sheng

### **INVESTOR RELATIONS**

**Group Managing Director & Publisher** Edward Stanislaus edward@shareinvestor.com

Senior Manager Letticia Wong letticia.wong@shareinvestor.com

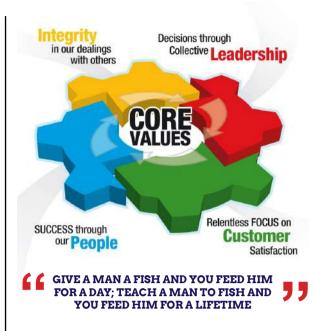
Manager Aida Norzeti Talib aida.norzeti@shareinvestor.com

### Inve\$t WEEKLY

**Senior Manager Advertising Sales & Marketing** Mark Rodrigues mark.rodrigues@shareinvestor.com

### **ALPHAINVEST HOLDINGS BOARD OF DIRECTORS**

- Chairman **Group CEO** Group COO Group MD
- | Patrick Daniel | Christopher Lee | Lim Dau Hee Shanison Lin Т



### ShareInvestor Malaysia Sdn. Bhd. (200001023956) (526564-M) Unit No. DF2-07-03A. Level 7, Persoft Tower, 6B Persiaran Tropicana, 47410 Petaling Jaya, Selangor Darul Ehsan.

Hotline : 603 7803 1791 Mobile : 011 6343 8939 Website : www.ShareInvestor.com.my www.alphainvestholdings.com www.Facebook.com/ShareInvestorMalaysia

**ADVERTISEMENT ENQUIRY** 

bulthaup takes care of the details so that you can enjoy a harmonious environment.



fb.com/bulthaupmalaysia











# **LEADERBOARD**

### www.shareinvestor.com - market data at your fingertips



# ShareInvestor WebPro (<u>www.shareinvestor.com/my</u>) Prices > Stock Prices > Bursa > click Stocks tab

- mouse over Ranking > select Top Active > all Shariah stocks are denoted with an [S] > mouse over Column Layout > select Edit Customs > select Name > select Volume > select Last Done Price > Mouse Over Column Layout > select Custom
- mouse over Ranking > select Top Turnover > all Shariah stocks are denoted with an [S] > mouse over Column Layout > select Edit Customs > select Name > select Last Done Price > select Value > Mouse Over Column Layout > select Custom

### Shariah Top Actives (as at Yesterday)

Name	Price (RM)	Volume
NOVAMSC [S]	0.200	2,042,407.000
ATAIMS [S]	0.520	1,366,376.000
DATAPRP [S]	0.225	929,707.000
G3 [S]	0.035	803,170.000
AIMFLEX [S]	0.195	769,306.000
EKOVEST [S]	0.475	701,410.000
WCT [S]	1.100	633,011.000
SPSETIA [S]	1.570	565,078.000
TECHBASE [S]	0.215	500,767.000
CABNET [S]	0.705	459,903.000

### **Top Gainers** (over 5 Trading days as at Yesterday)

Name	Price (RM)	Change (RM)
MPI	41.000	+1.300
MCEMENT	5.700	+0.700
GAMUDA	7.880	+0.590
VITROX	4.510	+0.480
SUNCON	4.590	+0.460
AFFIN	2.890	+0.410
TENAGA	14.600	+0.360
BURSA	9.400	+0.340
MSC	3.000	+0.340
GREATEC	5.830	+0.320

### Top Losers (over 5 Trading days as at Yesterday)

Name	Price (RM)	Change (RM)
DLADY	33.800	-1.880
NESTLE	120.800	-1.200
F&N	31.120	-0.660
KLK	19.760	-0.520
AYER	7.000	-0.300
MISC	8.600	-0.240
ANNJOO	1.150	-0.220
TOYOVEN	0.840	-0.220
SYNERGY	1.390	-0.190
PANAMY	20.000	-0.180

- mouse over Ranking > select Top Gainers (Over 5 Trading Days) > mouse over Column Layout > select Edit Customs
   select Name > select Last Done Price > select 5 Days Change > select 5 Days % Change > Mouse Over Column Layout > select Custom
- mouse over Ranking > select Top Losers (Over 5 Trading Days)
- 5. mouse over Ranking > select Top % Gainers (Over 5 Trading Days)
- 6. mouse over Ranking > select Top % Losers (Over 5 Trading Days)

Name	Price (RM)	Value (RM)
GAMUDA [S]	7.880	219,867,793
TENAGA [S]	14.600	173,012,228
TM [S]	7.020	132,784,367
SUNWAY [S]	4.100	125,385,390
IJM [S]	3.390	92,357,079
SPSETIA [S]	1.570	88,055,333
ATAIMS [S]	0.520	78,065,444
WCT [S]	1.100	69,610,993
PMETAL [S]	6.000	69,542,318
INARI [S]	4.000	69,434,620

### **Shariah Top Turnover** (as at Yesterday)

### Top % Gainers (over 5 Trading days as at Yesterday)

Name	Price (RM)	Change (%)
BORNOIL	0.010	+100.00
СННВ	0.395	+31.67
CABNET	0.705	+29.36
HUBLINE	0.075	+25.00
WAJA	0.080	+23.08
CRG	0.270	+22.73
BINTAI	0.110	+22.22
HAILY	0.735	+21.49
UUE	0.860	+21.13
AWC	1.280	+20.75

Top % Losers	(over 5	Trading	days a	s at Y	(esterday)
--------------	---------	---------	--------	--------	------------

Name	Price (RM)	Change (%)		
EAH	0.005	-50.00		
РНВ	0.005	-50.00		
HONGSENG	0.010	-33.33		
MQTECH	0.010	-33.33		
XOX	0.010	-33.33		
TOYOVEN	0.840	-20.75		
CME	0.020	-20.00		
SALUTE	0.545	-19.85		
HEXCARE	0.230	-17.86		
REACH	0.025	-16.67		

Disclaimer: The information on this page is provided as a service to readers. It does not constitute financial advice and/or any investment recommendations. Past performance is not indicative of future results. We assume no liability for damages resulting from or arising out of the use of such information. It would be best if you did your own research to make your personal investment decisions wisely or consult a licenced investment advisor.



# What's new on WebPro (Stable Release 12.1.0)

In our effort to keep our platform at the forefront of trading technology, we have added on some new features onto our C2 Chart in WebPro

### ADDITIONAL NEW FEATURES:

- Anchor selector for AVWAP, PVAT, and PAV indicators
- Volume profile indicator by date range
- Moving Average Cross indicator
- Guppy Multiple Moving Average (GMMA) indicator
- GoNoGo Trend Signal indicators
- SignallQ

So what are you waiting for? Head to our platform today and check out our new trading chart features and indicators. We're confident that you'll love the improvements we've made and that they'll help you become a more successful trader.

Click here to start your 9 days FREE trial (Valued at RM10)



# **SHARIAH HOT STOCKS**

## Price & Volume Distribution Charts (as at Yesterday)

DEFINITION: Shariah compliant stocks with Technical Analysis showing 5-days & 10-days Moving Average Price below Yesterday's Close over past 3 days and with Volume Spike.

CHART GUIDE: Volume Distribution Chart is a statistical interpretation of the current sentiment on each stock in graphical format. The highest bar categorized as >150k is likely to be traded by institutions or super dealers, while the lowest bar categorized as <15k usually represents retail investors. "Buy Up" refers to more buyers snatching up the lots queued at selling price. "Sell Down" refers to sellers selling their shares to the buying queue



A. Criteria > click Add Criteria

TA)>select BURSA>add criteria

• Technical Analysis Conditions tab select (i) Moving Average Below Close (ii) Volume Spike

ShareInvestor WebPro > Screener > Market Screener (FA &

- Fundamental Analysis Conditions tab >select (iii) Revenue
  Prices & Other Conditions tab > select (iv) Is Shariah Compliant
- Technical Analysis Conditions tab select (v) Moving Average Below Close
- Technical Analysis Conditions tab select (vii) Moving Average Below Close

### B. Conditions (Criteria Filters)

- 1. Moving Average Below Close select (MA) type (5) below close price
- for type (3) days 2. Volume Spike - Volume type (1) greater than type (5) days average
- 3. Revenue ("000) select (more than) type (1) for the past select (1) financial year(s)
- 4. Is Shariah Compliant select Yes
- 5. Moving Average Below Close select (MA) type (10) below close price for type (3) days
- Last Done Price select (more than) type (0.3) 7. Moving Average Below Close - select (EMA) type (5) below close price for type (3) days
- > click Save Template > Create New Template type

**Technical Analysis** 

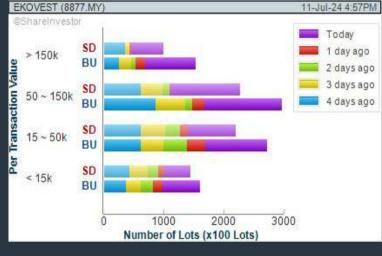
TUTORIAL VIDEO

- (Shariah Hot Stocks) > click Create > click Save Template as > select Shariah Hot Stocks >
- > click Screen Now (may take a few minutes)
- > Sort By: Select (Vol) Select (Desc) > Mouse over stock name > Charts > click C<sup>2</sup> Charts or
- Volume Distribution

Analysis

**EKOVEST BERHAD (8877)** C<sup>2</sup> Chart

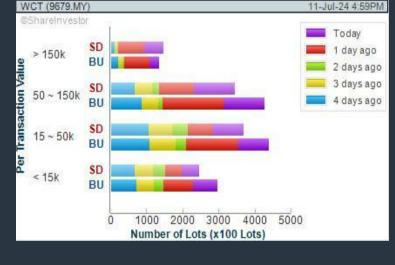




# WCT HOLDINGS BERHAD (9679)

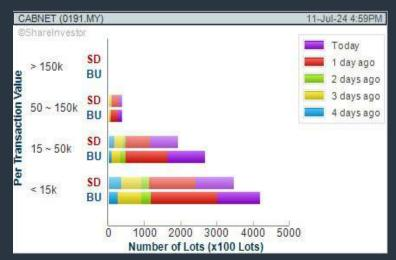
C<sup>2</sup> Chart





### **CABNET HOLDINGS BERHAD (0191)** C<sup>2</sup> Chart





Disclaimer: The information on this page is provided as a service to readers. It does not constitute financial advice and/or any investment recommendations. Past performance is not indicative of future



6

Analysis

Analysis

# **COMPANY SPOTLIGHT**

FRIDAY JULY 12 2024 Invest |7

## **COMPANY BACKGROUND**

**Ekovest Berhad** is principally engaged in civil engineering and building construction works such as turnkey, design and build projects and project management. It is also in property, construction and infrastructure business.



EKOVESTEROVESTEND					Updated at 11 Jul 2024 17
Last (MYR): 0.475 👚	Change: +0.010		High: 0,480	Remarks, s 😰	
Last (MYR): 0.47 3	Change (%): +2.15		Low: 0.460	Homerka, a 🔛	
Open	0.470		Yesterday's Close	0.465	
Buy Price	0.470		Sell Price	0.475	
Buy Volume (100)	35,337		Sell Volume ('00)	20,919	
Cumulative Volume (100)	701,410		Cumulative Value	33,140,869	
Piotroski F Score The company has below average financial strength (Piot	Piotroski F Score The company has below average financial strength (Piotroski F-Score of 3-4)		ilim .	o Assets to assets for most recent year	
Debt to Cashflow High debt to cash flow for most recent year			0.5.0	o Equity to equity for most recent year	(
Gross Profit Margin Consistently good gross profit margin of 20%-40% for 3	vears	$\odot$	5 100	rnings Margin r is losing money but net profit margin is improving by 5% a year over the past 60 r	months.
Return on Assets (ROA)			Return	n on Equity (ROE)	(



Watch Out

### Key Statistics with Total Shareholder Returns

e Excellent









Disclaimer: The information on this page is provided as a service to readers. It does not constitute financial advice and/or any investment recommendations. Past performance is not indicative of future results. We assume no liability for damages resulting from or arising out of the use of such information. It would be best if you did your own research to make your personal investment decisions wisely or consult a licenced investment advisor.

# **SHARIAH MOMENTUM UP STOCKS**

# Price & Volume Distribution Charts (as at Yesterday)

DEFINITION: Shariah compliant stocks with Technical Analysis showing Bullish Momentum and Price Uptrend. The share price closed at the highest price yesterday. The typical price was higher than the previous day's typical price.

CHART GUIDE: Volume Distribution Chart is a statistical interpretation of the current sentiment on each stock in graphical format. The highest bar categorized as >150k is likely to be traded by institutions or super dealers, while the lowest bar categorized as <15k usually represents retail investors. "Buy Up" refers to more buyers snatching up the lots queued at selling price. "Sell Down" refers to sellers selling their shares to the buying queue.



### ShareInvestor WebPro > Screener > Market Screener (FA & TA)>select BURSA>add criteria A. Criteria

> click Add Criteria Fundamental Analysis Conditions tab >select (i) Revenue Technical Analysis Conditions tab select (ii) Average Volume

### Prices & Other Conditions tab > select (iii) Last Done Price Prices & Other Conditions tab > select (iv) Is Shariah Compliant

- Technical Analysis Conditions tab select (v) RSI Overbought Technical Analysis Conditions tab select (vi) Moving Average
- **Below Close** Technical Analysis Conditions tab select (vii) CCI Overbought

### **B. Conditions (Criteria Filters)**

- 1. Revenue ("000) select (more than) type (1) for the past select (1) financial year(s)
- 2. Average Volume type (1) days average volume greater than type (10000) lots
- 3. Last Done Price select (more than) type (0.3)
- 4. Is Shariah Compliant select Yes 5. RSI Overbought select RSI 1 above 99 for 1 days
- 6. Moving Average Below Close select (MA) type (10) below close price for type (1) days
- 7. CCI Overbought select CCI (2) above (0) for (1) days
- > click Save Template > Create New Template type (Shariah Momentum Up Stocks) > click Create
- click Save Template as > select Shariah Momentum

Invest

**Technical Analysis** 

8

- Up Stocks > click Save click Screen Now (may take a few minutes)
- Sort By: Select (Vol) Select (Desc)
- or Volume Distribution

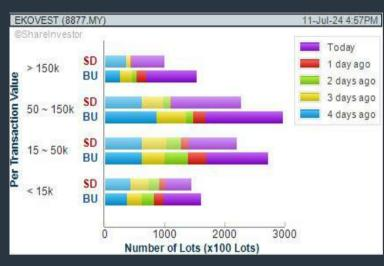
Analysis

Analysis

Analysis

### **EKOVEST BERHAD (8877)**

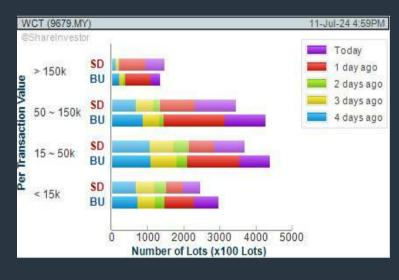




# WCT HOLDINGS BERHAD (9679)

C<sup>2</sup> Chart





### SP SETIA BERHAD (8664) C<sup>2</sup> Chart







Disclaimer: The information on this page is provided as a service to readers. It does not constitute financial advice and/or any investment recommendations. Past performance is not indicative of future

# MAKE BETTER TRADING STRATEGIES with SHAREINVESTOR STATION

# 8 Markets Data

 Get access to data from Bursa, NYSE, Nasdaq, HKEX, SGX, IDX, SET & ASX

 $\odot$ 

 $\odot$ 

# Intraday Data

- Market Depth
- Frade Summary Matrix & Chart

 $\odot$ 

CORDEN CER Brown Proto BW

- Times & Sales
- Intraday Market Ticker

## Market Screener

- ▶ 96 criteria ranging from FA,
- TA, Consensus Estimate
- Real-time Data

# **Technical Analysis**

# **Fundamental Analysis**

### Financial Analysis Statement

- Profit & Loss
- Balance Sheet
- Cash Flow Statement
- More than 20 Financial Ratios
- Dividend Analysis

Start your 18 days FREE trial now (Valued at RM82)



# **Dynamic Chart**

Candlestick Pattern Recognition

FRIDAY JULY 12 2024 Invest 9

111 Indicators

 $\odot$ 

0

0

- ▶ 39 Drawing Tools
- Performance Comparison Chart

## Power Frame

 Combining few Dynamic Charts together with intraday information in one frame

 $\odot$ 

- FactSheet
- Key Stock Information
- Ownership
- Consensus Estimates
- Annual Report
- Historical Price
- Insider Trades

# **NON SHARIAH HOT STOCK**

## Price & Volume Distribution Charts (as at Yesterday)

DEFINITION: Stocks with Technical Analysis showing 5-days & 10-days Moving Average Price below Close over past 1 days and with Volume Spike

**CHART GUIDE:** Volume Distribution Chart is a statistical interpretation of the current sentiment on each stock in graphical format. The highest bar categorized as >150k is likely to be traded by institutions or super dealers, while the lowest bar categorized as <15k usually represents retail investors. "Buy Up" refers to more buyers snatching up the lots queued at selling price. "Sell Down" refers to sellers selling their shares to the buying queue.



### select BURSA > add criteria A. Criteria

### > click Add Criteria

 Technical Analysis Conditions tab select (i) Moving Average Below Close (ii) Volume Spike
 Fundamental Analysis Conditions tab >select (iii) Revenue
 Prices & Other Conditions tab > select (iv) Is Shariah Compliant
 Technical Analysis Conditions tab select (v) Moving Average Below Close
 Prices & Other Conditions tab > select (vi) Last Done Price

ShareInvestor WebPro > Screener > Market Screener (FA & TA) >

Technical Analysis Conditions tab Select (vi) Last Dolle Frice Below Close

### B. Conditions (Criteria Filters) 1. Moving Average Below Close - select (MA) type (5) below close price for two (3) days

- for type (3) days
- Volume Spike Volume type (1) greater than type (5) days average
   Revenue ("000) select (more than) type (1) for the past select (1) financial year(s)
- 4. Is Shariah Compliant select NO 5. Moving Average Below Close - select (MA) type (10) below close
- price for type (1) days
- Last Done Price select (more than) type (0.3)
   Moving Average Below Close select (EMA) type (5) below close price for type (1) days

 > click Save Template > Create New Template type (Non-Shariah Hot Stocks) > click Create

**Technical Analysis** 

- click Save Template as > select Non-Shariah Hot Stocks > click Save
   click Screen Now (may take a few minutes)
- Sort By: Select (Vol) Select (Desc)
- Mouse over stock name > Charts > click C<sup>2</sup> Charts tab or Volume Distribution

Analysis

# **CIMB GROUP HOLDINGS BERHAD (1023)**

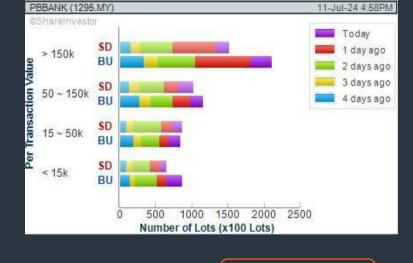


### CIMB (1023.MY) 11-Jul-24 4:58PM Today SD 1 day ago > 150k e BU 2 days ago **Fransaction Val** 3 days ago SD 50~150k 4 days ago BU SD 15~50k BU Per SD < 15k BU 500 1000 1500 2000 2500 0 Number of Lots (x100 Lots)

# **PUBLIC BANK BERHAD (1295)**

C<sup>2</sup> Chart

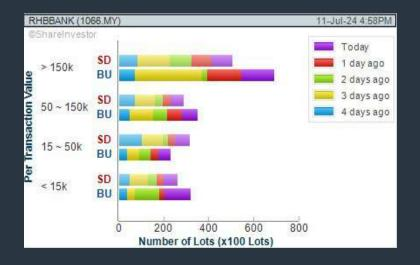




# RHB BANK BERHAD (1066)







Disclaimer: The information on this page is provided as a service to readers. It does not constitute financial advice and/or any investment recommendations. Past performance is not indicative of future results. We assume no liability for damages resulting from or arising out of the use of such information. It would be best if you did your own research to make your personal investment decisions wisely or consult a licenced investment advisor.

Analysis 🕥

Analysis









**XTRA FURNITURE SDN BHD** The Gardens Mall, Mid Valley City, Lot S-236 & 237 Lingkaran Syed Putra, 59200 Kuala Lumpur T. +603 2282 9088 | living@xtrafurniture.com | xtrafurniture.com • XTRAfurniture | • xtrafurnituremsia usm.com

# **UP TRENDING STOCKS**

FRIDAY JULY 12 2024 Invest | 12

### Price & Volume Distribution Charts (Over 3 trading days as at Yesterday)

DEFINITION: Stocks with Technical Analysis showing Bullish Momentum and Price Uptrend

**CHART GUIDE:** Volume Distribution Chart is a statistical interpretation of the current sentiment on each stock in graphical format. The highest bar categorized as >150k is likely to be traded by institutions or super dealers, while the lowest bar categorized as <15k usually represents retail investors. "Buy Up" refers to more buyers snatching up the lots queued at selling price. "Sell Down" refers to sellers selling their shares to the buying queue.



### ShareInvestor WebPro > Screener > Market Screener (FA & TA) > select BURSA > add criteria A. Criteria > click Add Criteria

 Fundamental Analysis Conditions tab >select (i) Revenue
 Technical Analysis Conditions tab select (ii) Moving Average Below Close
 Technical Analysis Conditions tab select (iii) Average Volume
 Prices & Other Conditions tab > select (iv) Last Done Price
 Technical Analysis Conditions tab select (v) Moving Average Below Close

 Technical Analysis Conditions tab select (v) Moving Average Bullish Crossover

### **B. Conditions** 1. Revenue - select (more than) type (1) for the past select (1) financial year(s) 2. Moving Average Below Close - select (MA) type (20) below close

a. Average Volume - type (5) days average volume type (10000) lots
4. Last Done Price - select (more than) type (0.3)

5. Moving Average Below Close - select (MA) type (10) below close price for type (1) days

6. Moving Average Bullish Crossover - select (MA) type (5) crossed above select (MA) type (10)

> click Save Template > Create New Template type (Non-Shariah Up-Trending Stocks) > click Create Click Save Template As > select Non-Shariah Up Trending Stocks > click Save

**Technical Analysis** 

> click Screen Now (may take a few minutes) Sort By: Select (Vol) Select (Desc)

Mouse over stock name > Charts > click C<sup>2</sup> Charts tab or Volume Distribution

Analysis

MST GOLF GROUP BERHAD (5316) C<sup>2</sup> Chart





# HAILY GROUP BERHAD (0237)

C<sup>2</sup> Chart





# **CORAZA INTEGRATED TECHNOLOGY BERHAD (0240)**

C<sup>2</sup> Chart





Disclaimer: The information on this page is provided as a service to readers. It does not constitute financial advice and/or any investment recommendations. Past performance is not indicative of future results. We assume no liability for damages resulting from or arising out of the use of such information. It would be best if you did your own research to make your personal investment decisions wisely or consult a licenced investment advisor.

Analysis

Analysis

# VALUE STOCKS

# Price & Total Shareholder Return (as at Yesterday)

DEFINITION: Share price of a company trading at a lower price as compared to its fundamentals (FA) such as financial performance and dividend, allowing it to be attractive to value investors.

CHART GUIDE: Total Shareholder Return (TSR) combines share price appreciation and dividend distributions paid to show the total return to the shareholder expressed as a percentage.



### ShareInvestor WebPro > Screener > Market Screener (FA & TA) > select BURSA > add criteria A. Criteria

> click Add Criteria · Fundamental Analysis Conditions tab (i) Price Earnings Ratio

· Fundamental Analysis Conditions tab >select (ii) CAGR of Net Earn-• Fundamental Analysis Conditions tab >select (iii) Net Debt To Equity

• Fundamental Analysis Conditions tab >select (iv) Return On Equity

### B. Conditions

- 1. Price Earnings Ratio select (less than) type (15) times now 2. CAGR of Net Earnings - select (more than) type (10) % for the
- past type (3) financial year(s)
- 3. Net Debt To Equity select (less than) type (1) for the past
- select (1) financial year(s) 4. Return On Equity (ROE) - select (more than) type (10) % for the
- past select (1) financial year(s)

> click Save Template > Create New Template type (Value Stock) > click Create > click Save Template as > select Value Companies >

- click Save > click Screen Now (may take a few minutes)
- Sort by: Select (PE Ratio) Select (Ascending) > Mouse over stock name > Factsheet > looking for
- Total Shareholder Return

Analysis

**SYNERGY HOUSE BERHAD (0279)** 



# AJINOMOTO (M) BERHAD (2658)

C<sup>2</sup> Chart



# **TEO SENG CAPITAL BERHAD (7252)**

C<sup>2</sup> Chart







Period		Dividend Received	Capital Appreciation	Total Shareholder Return	
	5 Days	81	-0.320		-2.08 *
Short Term Return	10 Days	81	-0.200	0.0	-4.313
	20 Days	81	-0.500		-3.21 9
Medium Term Return 6 Mor	3 Months	- 81	-2.402		-13.72
	6 Months	81	+0.903		+6.36 %
	1 Year	81	+1.454	<b>K</b> ennen	+10.66
	2 Years	4	+4.350	8 <sub>1</sub>	+40.47
Long Term Return	3 Years	0.383	+1.152	<b>Constant</b>	+11.01
	5 Years	1.346	-0.252		+7.13 5
Annualised Return	Annualised	- 14	6		+1.39 5



Period		Dividend Received	Capital Appreciation	Total Shareholder Raturn	
	5 Days	8	-0 040	1	-2.26 %
Short Term Return	10 Days	8	+0.010		+0.58 %
	20 Days	8	+0.010		+0,58 %
	3 Months	8	-0.160		-8.47 %
Medium Term Return	6 Months	8	-0.132		-7.09 %
	1 Year	8	+0.769		+80.02 %
	2 Years	*	+0.961		+124.97
Long Term Retarn	3 Years	*	+1.021		+144,31 9
	5 Years	0.030	+0.567		+51.33 %
Annualised Return	Annualised				+8,64 %

Disclaimer: The information on this page is provided as a service to readers. It does not constitute financial advice and/or any investment recommendations. Past performance is not indicative of future

**Fundamental Analysis** 

# <u>GROWTH STOCKS</u>

## Price & Total Shareholder Return (as at Yesterday)

**DEFINITION:** Company revenue is growing and making good quality of earnings with positive Free Cash Flow.

CHART GUIDE: Total Shareholder Return (TSR) combines share price appreciation and distributions paid to show the total return to the shareholder expressed as a percentage.



### ShareInvestor WebPro > Screener > Market Screener (FA & TA) > select BURSA > add criteria A.Criteria

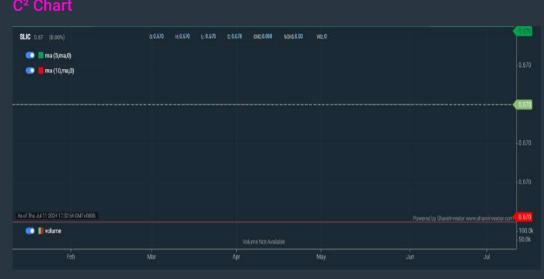
- 1.Fundamental Analysis Conditions tab >select (i) Free Cash Flow, (ii) <u>Revenue Growth</u>, (iii) <u>Gross Profit (Earnings)</u> Margin, (iv) Quality of Earnings, (v) Total Shareholder Returns,
- > click Add Criteria 2. Fundamental Analysis Conditions tab >select (vi) Total Shareholder Returns
- **B.Conditions (Criteria Filters)**
- 1.Free Cash Flow select (more than) type (1) for the past select (1) financial year(s) 2.Revenue Growth - select (more than) type (1) for the past select (1)
- financial year(s) 3.Gross Profit (Earnings) Margin - select (more than) type (30) % for the past select (1) financial year(s)
- 4. Quality of Earnings select (more than) type (1) for the past select (1) financial year(s) 5.Total Shareholder Return - – select (more than) type (5) % for the
- past select (3) financial year(s)
- 6. Total Shareholder Return - select (more than) type (5) % for the past select (5) financial year(s)

**Fundamental Analysis** 

- > click Save Template > Create New Template type (Growth Companies) > click Create > click Save Template as > select Growth Companies > click Save
- > click Screen Now (may take a few minutes) > Sort By: Select (Revenue Growth) Select (Desc)
- > Mouse over stock name > Factsheet > looking for **Total Shareholder Return**

Analysis

# **SL INNOVATION CAPITAL BERHAD (03008)**



Period		Dividend Capital Received Appreciation		Total Shareholder Return	
	5 Days	+	800 C		
Short Tenn Return	10 Days		32		ι,
	20 Days	82	8.1		10
Medium Term Return	3 Wonths	12	194.0		
	6 Months		80)		
	1 Year		-0.015	1.1	-2.19
	2 Years	54	+0.265		+65.4
Long Term Return	3 Years		+0.265		+65.4
	5 Years	0.015	+0.250	<i>a</i> ==	+63.1
Annualised Raturn	Annualised		26.1		+10.2

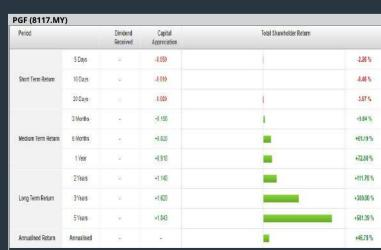
# **MALAYSIA AIRPORTS HOLDINGS BERHAD (5014)**



**PGF CAPITAL BERHAD (8117)** 







# Analysis

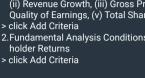
Analysis

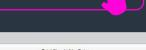
+3.61%

Annualised Return

Annualised

Disclaimer: The information on this page is provided as a service to readers. It does not constitute financial advice and/or any investment recommendations. Past performance is not indicative of future





Invest |14

# **DIVIDEND STOCKS**

# Price & Total Shareholder Return (as at Yesterday)

**DEFINITION:** Company is paying out dividend with low or moderate leverage.

**CHART GUIDE:** Total Shareholder Return (TSR) combines share price appreciation and distributions paid to show the total return to the shareholder expressed as a percentage.



### ShareInvestor WebPro > Screener > Market Screener (FA & TA) > select BURSA > add criteria A. Criteria > click Add Criteria

- Fundamental Analysis Conditions tab >select (i) Dividend Yield
   Fundamental Analysis Conditions tab >select (ii) Dividend Payout
- (Historical) Fundamental Analysis Conditions tab >select (iii) Total Debt To
- Equity • Fundamental Analysis Conditions tab >select (iv) Total Share-
- holder Returns
- Fundamental Analysis Conditions tab >select (v) Total Share holder Returns
- Fundamental Analysis Conditions tab / >select (vi) CAGR of Dividend Per Share
- Fundamental Analysis Conditions tab >select (vii) CAGR of Dividend Per Share

### **B. Conditions (Criteria Filters)** 1. Dividend Yield - select (more than) type (1) % for the past select (1)

- Dividend Paget (Historical) select (between) type (0.5) to type (1)
   Dividend Payout (Historical) select (between) type (0.5) to type (1)
- times for the past select (1) financial year(s) 3. Total Debt to Equity – select (less than) type (1) for the past select (1) financial year(c)
- (1) financial year(s)
  4. Total Shareholder Return – select (more than) type (5) % for the past select (3) financial year(s)
- past select (3) financial year(s) 5. Total Shareholder Return - – select (more than) type (5) % for the past select (5) financial year(s)

TUTORIAL VIDEO

Invest |15

**Fundamental Analysis** 



- 6. CAGR of Dividend Per Share - select (less than) type (30) % for the past select (5) financial year(s)
  7. CAGR of Dividend Per Share - select (more than) type (1) % for the past select (5) financial year(s)
- > click Save Template > Create New Template type (Dividend Companies) > click Create
- > click Save Template as > select Dividend Companies > click Save
   > click Screen Now (may take a few minutes)
- Sort By: Select (Dividend Yield) Select (Desc)
- Mouse over stock name > Factsheet > looking for Total Shareholder Return

Analysis

 $(\bigcirc)$ 

# AMWAY (M) HOLDINGS BERHAD (6351)



Period		Dividend Capital Received Appreciation		Total Shareholder Return	
	5 Days	12	+0.040		+0.57
Short Term Return	10 Days	64	+0.030	10	+0.42
	20 Daye		-0.140		-1.04 9
	3 Months		-0.410	-	-5.479
	6 Months	10	+0.950		+15.47
	1 Year		+1.790		+33.77
	2 Years		+2.000		+41.52
Long Term Return	3 Years		+1.590		+20.91
	5 Years	0.300	+1.056		+22.47
Annualised Return	Annualised	12	41		+4.14

# **CSC STEEL HOLDINGS BERHAD (5094)**

### C<sup>2</sup> Chart



### TA ANN HOLDINGS BERHAD (5012) C<sup>2</sup> Chart






### TAANN (5012.MY) Capital Total Shareholder Return Dividend Received +1.57 % 5 Days +0.060 +0.080 +2.11 % 10 Days -0.77% 20 Days -0.030 3 Months -0.380 -8.92 % Medium Term Return 6 Months +0.300 +10.86 % 1 Year +0.400 +14.12% 2 Years +0.170 +4.58% 3 Years 0.300 +1.230 +57.74 % Long Term Return 51/ears 0.500 +1.610 +92.95 %

Disclaimer: The information on this page is provided as a service to readers. It does not constitute financial advice and/or any investment recommendations. Past performance is not indicative of future results. We assume no liability for damages resulting from or arising out of the use of such information. It would be best if you did your own research to make your personal investment decisions wisely or consult a licenced investment advisor.

Annualised Return

Annualised



 $\bigcirc$ 

+14.85 %

Analysis

# **BROKERS' CALL**

FRIDAY JULY 12 2024 Invest | 16

Week: 5 July 2024 - 11 July 2024

More	Brokers	' Call	6
INDIC	DIORCIS		9

AMINVESTMENT BANK	See More	Call	Target Price	Release Date
Malayan Banking Berhad (1155)		HOLD	RM10.80	05 Jul 2024
Glomac Berhad (5020)		HOLD	RM0.40	09 Jul 2024
Vestland Berhad (0273)		BUY	RM0.70	10 Jul 2024
APEX	See More	Call	Target Price	Release Date
Kucingko Berhad (0315)		BUY	RM0.54	09 Jul 2024
Seng Fong Holdings Berhad (5308)		BUY	RM1.90	10 Jul 2024
EPB Group Berhad (0317)		BUY	RM0.66	11 Jul 2024
BIMB SECURITIES SDN BHD	See More	Call	Target Price	Release Date
MISC Berhad (3816)		BUY	RM10.30	08 Jul 2024
KENANGA	See More	Call	Target Price	Release Date
Tenaga Nasional Berhad (5347)			RM14.50	09 Jul 2024
Aeon Co. (M) Berhad (6599)			RM14.30	10 Jul 2024
CTOS Digital Berhad (5301)		MARKET PERFORM OUTPERFORM	RM1.21	10 Jul 2024
Aeon Credit Service (M) Berhad (5139)		OUTPERFORM	RM8.55	11 Jul 2024
Acon orean octvice (m) bernau (0103)		OUTFERFORM	1110.00	110012024
MALACCA SECURITIES SDN	BHD See More	Call	Target Price	Release Date
Smelting Corporation Berhad (5916)		BUY	RM3.40	09 Jul 2024
MIDF	See More	Call	Target Price	Release Date
Glomac Berhad (5020)		NEUTRAL	RM0.43	05 Jul 2024
QL Resources Berhad (7084)		BUY	RM7.25	11 Jul 2024
UOB KAYHIAN	See More	Call	Target Price	Release Date
Berjaya Land Berhad (4219)		BUY	RM0.50	09 Jul 2024
Hiap Teck Venture Berhad (5072)		BUY	RM0.60	10 Jul 2024
Matrix Concepts Holdings Berhad (523	6)	BUY	RM3.10	10 Jul 2024
Pharmaniaga Berhad (7081)		BUY	RM0.50	10 Jul 2024

Disclaimer: Inve\$t does not accept any liability whatsoever for any direct, indirect or consequential losses (including loss of profit) or damages that may arise from the use of information or opinions in this publication. The information and opinions in Inve\$t are not to be considered as an offer to sell or buy any of the securities discussed. Opinions expressed are subject to change without notice. The Brokers may, from time to time, have interests or positions in the securities mentioned. For the full report on each item listed on this page, please visit <a href="https://www.shareinvestor.com/my/brokers\_call">https://www.shareinvestor.com/my/brokers\_call</a>.

# LONG COMPANIES

**DEFINITION:** Top 9 stocks with Technical Analysis plus Pattern Matching by 60 pre-defined indicators by the system showing a higher probability of bullish sentiment on the share price.

# FRIDAY JULY 12 2024 Invest | 17



ShareInvestor WebPro > Screener > Predefined TA Screens > select market BURSA > Most Long Signals > click Scan Results or mouse over each company

### FRONTKEN CORPORATION BERHAD (0128.MY)

FRONTI Price updated		24 17:31				
	Change:	Change: -0.070		Volume: <b>27,759</b>		
Last: <b>4.670</b>	Change	(%): -1.	48	Range: <b>4.660 - 4.780</b>		
TA Scanner Re	esults based	on histori	cal data	a up to 11 Jul 2024		
Cond	ition	Signal		Explanation		
Long Term Vol	Bollinger Band: Bullish Long Term Volatility Breakout and Trending		band(3 2. Volu	<ol> <li>Close price above upper bollinger band(33,1).</li> <li>Volume above average volume(50).</li> <li>Average volume(50) is above 300,000.</li> </ol>		
Bollinger Band: Bullish Short Term Volatility Breakout and Trending		Long	<ol> <li>Close price above upper bollinger band(33,1).</li> <li>Volume above average volume(10).</li> <li>Average volume(10) is above 300,000.</li> </ol>			
Bollinger Band: High Above Upper Bollinger Band		Neutral	<ol> <li>High above upper bollinger band(14,2)</li> <li>Average volume(5) is above 100,000.</li> </ol>			
Candlestick: Bullish Engulfing		Long	Bullish: Engulfing			
Donchian Channels: High Above Upper Donchian Channels		Long	High crossed above the upper Donchia Channel(14,4)			
MACD: Bullish MACD Crossover		Long	1. MACD(12,26) diff line crossed abo the MACD(12,26) signal line. 2. MACD Histogram(12,26) is above (			
Parabolic SAR: Bearish Parabolic SAR Reversal		Neutral	<ol> <li>Parabolic SAR 1 day ago above clos price 1 day ago for the last 5 days.</li> <li>Parabolic SAR below close price</li> </ol>			
Williams %R: Bearish		Short		iams %R(26) between 0 and -20.		

### NATIONGATE HOLDINGS BERHAD (0270.MY)

### NATGATE

Williams %R

Price updated at 11 Jul 2024 17:31

Last 2.2/0	Change: +0.120	Volume: <b>93,385</b>		
	Change (%): +5.58	Range: <b>2.150 - 2.300</b>		

2. Average volume(5) is above 100,000.

Condition	Signal	Explanation
Bollinger Band: High Above Upper Bollinger Band	Neutral	<ol> <li>High above upper bollinger band(14,2).</li> <li>Average volume(5) is above 100,000.</li> </ol>
CCI: Bearish CCI Overbought And Reversing	Short	<ol> <li>CCI(26) above 100 and CCI(26) 1 day ago increasing for the last 3 days.</li> <li>CCI(26) below CCI(26) 1 day ago</li> </ol>
MA: Short Term Bullish Moving Average Crossover	Long	MA(10) crossed above MA(15) within the last 1 day.
Price: Consecutive Days Gains	Long	<ol> <li>Close price has been increasing over the last 5 days.</li> <li>Average volume(5) above 100,000.</li> </ol>
Price: New 52 Week High	Long	<ol> <li>Stock reach a new 52 week high.</li> <li>Average volume(30) is above 50000.</li> </ol>
Volume: 10 Days large value Buy Up trade	Long	<ol> <li>1. 150K value Buy Up greater than Sell Down by 20% for 10 days.</li> <li>2. 50K-100K value Buy Up greater than Sell Down by 20% for 10 days.</li> <li>3. Average volume(10) is above 1000000</li> </ol>
Volume: 5 Days large value Buy Up trade	Long	<ol> <li>1. 150K value Buy Up greater than Sell Down by 20% for 5 days.</li> <li>2. 50K-100K value Buy Up greater than Sell Down by 20% for 5 days.</li> <li>3. Average volume(10) is above 1000000</li> </ol>
Williams %R: Bearish Williams %R	Short	<ol> <li>Williams %R(26) between 0 and -20.</li> <li>Average volume(5) is above 100,000.</li> </ol>

**Disclaimer:** The information on this page is provided as a service to readers. It does not constitute financial advice and/or any investment recommendations. Past performance is not indicative of future results. We assume no liability for damages resulting from or arising out of the use of such information. It would be best if you did your own research to make your personal investment decisions wisely or consult a licenced investment advisor.

	BURSA MALAYSIA BERHAD (1818.MY)
--	------------------------------------

### BURSA

0.400	Change: +	0.220		Volume: <b>40,182</b>
Last: <b>9.400</b>	Change (%)		)	Range: <b>9.210 - 9.400</b>
TA Scanner Resu				a up to 11 Jul 2024
Conditi	on	Signal		Explanation
Bollinger Band: Hi Upper Bollinger Ba		Neutral	ban	ligh above upper bollinger Id(14,2). werage volume(5) is above 100,000.
MACD: Bullish MACD Crossover		Long	1. MACD(12,26) diff line crossed above the MACD(12,26) signal line. 2. MACD Histogram(12,26) is above 0.	
Price: New 52 Week High		Long	<ol> <li>Stock reach a new 52 week high.</li> <li>Average volume(30) is above 50000</li> </ol>	
Volume: 10 Days large value Buy Up trade		Long	Dov 2.5 Sell 3. A	50K value Buy Up greater than Sell vn by 20% for 10 days. i0K-100K value Buy Up greater than Down by 20% for 10 days. werage volume(10) is above
Volume: 5 Days la Buy Up trade	rge value	Long	Dov 2.5 Sell 3. A	50K value Buy Up greater than Sell wn by 20% for 5 days. i0K-100K value Buy Up greater than Down by 20% for 5 days. werage volume(10) is above
Williams %R: Bearish Williams Sho %R		Short		Villiams %R(26) between 0 and -20. werage volume(5) is above 100,000.

	MATRIX CONCEPTS HOLDINGS BERHAD (5236.MY)
--	--

### MATRIX

Price updated at 11 Jul 2024 17:31					
1 000	Change:	+0.030	0	Volume: <b>21,134</b>	
Last: <b>1.920</b>	Change	(%): <b>+1.</b>	59	Range: <b>1.890 - 1.950</b>	
TA Scanner Resu	lts based	on historie	cal data	a up to 11 Jul 2024	
Condition	ı	Signal		Explanation	
Bollinger Band: Hi Upper Bollinger Ba		Neutral		n above upper bollinger band(14,2). rage volume(5) is above 100,000.	
CCI: Bearish CCI Overbought And R	Short 1. CCI(26) above 100 and CCI(2 ago increasing for the last 3 da		(26) above 100 and CCI(26) 1 day creasing for the last 3 days. (26) below CCI(26) 1 day ago		
Candlestick: Beari Shooting Star	sh	Short	Bearis	h: Shooting Star	
	MA: Short Term Bullish Moving Average Crossover		MA(10) crossed above MA(15) within the last 1 day.		
Price: Consecutive Days Gains		Long	<ol> <li>Close price has been increasing over the last 5 days.</li> <li>Average volume(5) above 100,000.</li> </ol>		
Price: New 52 Week High		Long		ck reach a new 52 week high. rage volume(30) is above 50000.	
Volume: 10 Days large value Buy Up trade		Long	<ol> <li>1. 150K value Buy Up greater than Sell Down by 20% for 10 days.</li> <li>2. 50K-100K value Buy Up greater than Sell Down by 20% for 10 days.</li> <li>3. Average volume(10) is above 1000000</li> </ol>		
Volume: 5 Days large value Long Buy Up trade		Long	Down 2. 50K Sell Do	K value Buy Up greater than Sell by 20% for 5 days. -100K value Buy Up greater than own by 20% for 5 days. rage volume(10) is above 1000000	
Williams %R: Bearish Williams %R		Short		iams %R(26) between 0 and -20. rage volume(5) is above 100,000.	



### **TELEKOM MALAYSIA BERHAD M** (4863.MY)

### ТМ

### Price updated at 11 Jul 2024 17:31

Last: <b>7.020</b>	Change:	+0.08	0	Volume: <b>189,320</b>	
Last: <b>7.020</b>	Change (%): +1.15		15	Range: 6.960 - 7.060	
TA Scanner Resul	ts based	on histori	cal data	up to 11 Jul 2024	
Condition	1	Signal	Explanation		
Bollinger Band: Hig Upper Bollinger Ba				gh above upper bollinger band(14,2). erage volume(5) is above 100,000.	
Donchian Channel Above Upper Donc Channels		Long	High crossed above the upper Donchi Channel(14,4)		
MACD: Bullish MACD Crossover		Long	<ol> <li>MACD(12,26) diff line crossed above the MACD(12,26) signal line.</li> <li>MACD Histogram(12,26) is above 0.</li> </ol>		
Price: New 52 Week High		Long		k reach a new 52 week high. age volume(30) is above 50000.	
Volume: 5 Days large value I Buy Up trade		Long	<ol> <li>1. 150K value Buy Up greater than Sell Down by 20% for 5 days.</li> <li>2. 50K-100K value Buy Up greater than Sell Down by 20% for 5 days.</li> <li>3. Average volume(10) is above 1000000</li> </ol>		
Williams %R: Bearish Williams %R		Short		ams %R(26) between 0 and -20. age volume(5) is above 100,000.	

### SALUTICA BERHAD (0183.MY) Mĩ

### SALUTE

Price updated at 11 Jul 2024 17:31

Price updated at 11 Jul 2024 17:31									
0 545	Change:	+0.010	0	Volume: <b>34,433</b>					
Last: <b>0.545</b>	Change	(%): <b>+1.</b>	87 Range: 0.525 - 0.545						
TA Scanner Resul	ts based	on historio	cal data	up to 11 Jul 2024					
Condition	I	Signal		Explanation					
Bollinger Band: Bu Lower Bollinger Ba Support	Long	<ol> <li>Low 1 day ago below lower bollinger band(20,2).</li> <li>Close above close 1 day ago.</li> <li>Average volume(5) is above 100,000.</li> </ol>							
Bollinger Band: Lo Lower Bollinger Ba		Neutral	<ol> <li>Low below lower bollinger band(14,2).</li> <li>Average volume(5) is above 100,000.</li> </ol>						
Candlestick: Bullis Harami	h	Long	Bullish: Harami						
Volume: 10 Days I value Buy Up trade	Long	Down b 2. 50K-´ Down b	C value Buy Up greater than Sell y 20% for 10 days. 100K value Buy Up greater than Sell y 20% for 10 days. age volume(10) is above 1000000						
Volume: 5 Days lan Buy Up trade	Long	<ol> <li>1. 150K value Buy Up greater than Sell Down by 20% for 5 days.</li> <li>2. 50K-100K value Buy Up greater than Se Down by 20% for 5 days.</li> <li>3. Average volume(10) is above 1000000</li> </ol>							
Williams %R: Bullis Williams %R	sh	Long		ams %R(26) between -80 and -100. age volume(5) is above 100,000.					

### KUALA LUMPUR KEPONG BERHAD (2445.MY) MĨ

### **KLK**

Price updated at 11 Jul 2024 17:31

10.760	Change:	-0.260		Volur	ne: <b>6,9</b>	19	
Last: <b>19.760</b>	Change	(%): <b>-1.</b>	30	Rang	e: <b>19.7</b>	<b>60</b>	- 20.100
TA Scanner Resu	lts based	on historio	cal data	up to	11 Jul 2	024	
Condition	ı	Signal			Explana	tion	

Bollinger Band: Bullish Lower Bollinger Band Support	Long	<ol> <li>Low 1 day ago below lower bollinger band(20,2).</li> <li>Close above close 1 day ago.</li> <li>Average volume(5) is above 100,000.</li> </ol>
CCI: Bullish CCI Oversold And Reversing	Long	<ol> <li>CCI(26) below -100 and CCI(26) 1 day ago decreasing for the last 3 days.</li> <li>CCI(26) above CCI(26) 1 day ago</li> </ol>
Candlestick: Bullish Harami	Long	Bullish: Harami

### SUNWAY REAL ESTATE INVT **M** RUST (5176.MY)

### **SUNREIT**

Price updated at 11 Jul 2024 17:31

Last: <b>1.610</b>	Change: <b>+0.010</b>			Volume: <b>1,719</b>					
	Change	(%): <b>+0.</b>	63	Range: <b>1.600 - 1.610</b>					
TA Scanner Resu	lts based	on historio	cal data	a up to 11 Jul 2024					
Condition	1	Signal		Explanation					
Bollinger Band: Hi Upper Bollinger Ba	-	Neutral		n above upper bollinger band(14,2). rage volume(5) is above 100,000.					
Donchian Channel Above Upper Donc Channels	-	Long		rossed above the upper Donchian el(14,4)					
MA: Short Term Bu Moving Average C		Long	ong MA(10) crossed above MA(15) within last 1 day.						
Volume: 10 Days I value Buy Up trade		Long	Down 2. 50K Sell Do	K value Buy Up greater than Sell by 20% for 10 days. -100K value Buy Up greater than own by 20% for 10 days. rage volume(10) is above 1000000					
Volume: 5 Days large value Buy Up trade		Long	<ol> <li>1. 150K value Buy Up greater than Sell Down by 20% for 5 days.</li> <li>2. 50K-100K value Buy Up greater than Sell Down by 20% for 5 days.</li> <li>3. Average volume(10) is above 100000</li> </ol>						
Williams %R: Bear Williams %R	ish	Short		iams %R(26) between 0 and -20. rage volume(5) is above 100,000.					

### PERDANA PETROLEUM BERHAD (7108.MY) Mĩ

### PERDANA

Price updated at 11 Jul 2024 17:31

Last: <b>0.485</b>	Change:	+0.010	)	Volume: <b>284,160</b>
Last: <b>U.483</b>	Change	(%): <b>+2.</b>	11	Range: <b>0.455 - 0.500</b>
FA Scanner Resu	lts based	on historio	cal data	up to 11 Jul 2024
Conditio	n	Signal		Explanation
Bollinger Band: Hi Upper Bollinger B		Neutral		above upper bollinger band(14,2). age volume(5) is above 100,000.
CCI: Bearish CCI Overbought And F	Reversing	Short	ago inc	26) above 100 and CCI(26) 1 day reasing for the last 3 days. 26) below CCI(26) 1 day ago
Price: Consecutiv Gains	e Days	Long	the last	e price has been increasing over : 5 days. age volume(5) above 100,000.
Price: New 52 We	ek High	Long		k reach a new 52 week high. age volume(30) is above 50000.
Volume: 10 Days value Buy Up trad		Long	Down b 2. 50K- Sell Dov	Cvalue Buy Up greater than Sell by 20% for 10 days. 100K value Buy Up greater than wn by 20% for 10 days. age volume(10) is above 1000000
Volume: 5 Days la Buy Up trade	irge value	Long	Down b 2. 50K- Sell Dov	C value Buy Up greater than Sell by 20% for 5 days. 100K value Buy Up greater than wn by 20% for 5 days. age volume(10) is above 1000000
Williams %R: Bear Williams %R	rish	Short		ams %R(26) between 0 and -20. age volume(5) is above 100,000.

Disclaimer: The information on this page is provided as a service to readers. It does not constitute financial advice and/or any investment recommendations. Past performance is not indicative of future results. We assume no liability for damages resulting from or arising out of the use of such information. It would be best if you did your own research to make your personal investment decisions wisely or consult a licenced investment advisor.

Condition	Signal	Explanation
MA: Short Term Bearish Moving Average Crossover	Short	MA(10) crossed below MA(15) within the last 1 day.
Price: New 52 Week Low	Short	<ol> <li>Stock reach a new 52 week low.</li> <li>Average volume(30) is above 50000.</li> </ol>
Williams %R: Bullish Williams %R	Long	<ol> <li>Williams %R(26) between -80 and -100.</li> <li>Average volume(5) is above 100,000.</li> </ol>

### **BEHIND THE TICKER: DECODING COMPANY FUNDAMENTALS**



**Dato' Eu Hong Chew** Former Group CEO i-Berhad Non-Executive Director

He has been associated with the Sumurwang Group for many years charting the path for its manufacturing arm, firstly under Dreamland Holdings Berhad and the subsequent acquisition of I-Berhad.

Before that, he was with PA Management Consulting for a decade where he was the Director of Studies for the Cranfield PA MBA Programme in Malaysia.

Educated at the Royal Military College, Dato' Eu has an engineering degree from the University of Glasgow, and a MBA from the University of Bradford, UK.

# Is PROTASCO an investment opportunity?

# **SUMMARY**

 Although Protasco Berhad (Protasco or the Group) (PRTASCO:5070:MY) reported its performance under 11 business segments in 2023, the legacy maintenance segment was the main revenue and earnings contributor.

Disclaimer: This article is written for informational purposes only. It does not constitute a solicitation, offer, advice, counseling or recommendation to buy or sell. As such it is not intended to promote the purchase of shares in any way. As a reminder, any type of asset has a risk factor and needs to be evaluated from multiple perspectives. Therefore, any investment decision and the associated risk remains with the investor. The views expressed here are entirely the writer's own.

- Over the past 12 years, revenue grew at a 3.3% CAGR, while PAT was volatile and declined. This led to diminishing returns from operating profit, ROE, and ROA perspectives.
- Despite poor operating performance, Protasco is financially sound. My valuation showed that there is more than a 30% margin of safety.

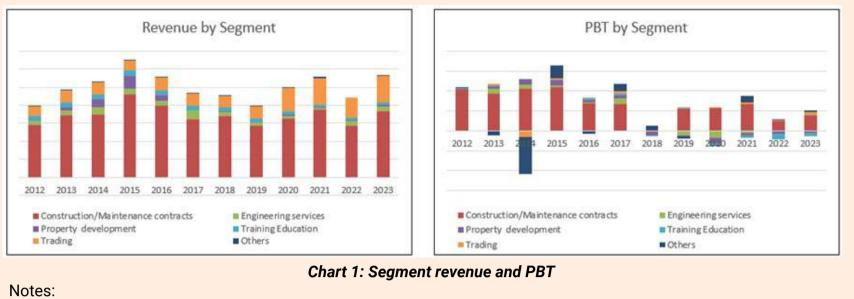
# **INVESTMENT THESIS**

Protasco's performance had declined over the past 12 years. Although the Group had tried to diversify into other businesses, the road maintenance business is still the main revenue and profit contributor. The Group is undergoing a turnaround. This would depend on it improving its road maintenance margin and finding a profitable venture. While there is a margin of safety, the business fundamentals are not that good. I think there are construction companies with similar margins of safety but better business fundamentals.

# BACKGROUND

The history of the Group can be traced back to the 1990s when its founders started the road maintenance business. Since then, Protasco has diversified and restructured so that in 2023 it reported its performance under 11 business segments. Despite having many business segments, the bulk of the revenue and earnings came from 2 segments – Maintenance and Construction as can be seen from Chart 1.

### **BEHIND THE TICKER: DECODING COMPANY FUNDAMENTALS**



a) I have combined the Maintenance and Construction revenue and PBT in the charts. b) The Others included the Clean Energy, Hotel, and hospitality segments

The Maintenance segment continued to be the largest revenue and profit contributor to the Group.

- In 2023, the Maintenance segment alone contributed about 63% of the Group's revenue. This declined from 73% in 2012.
- In 2023, the Maintenance segment achieved RM46.4 million PBT compared to the Group's consolidated PBT of RM34.8 million. The consolidated PBT was smaller than the Maintenance segment PBT due to losses from the other segments.

While the Group had been trying to diversify its earnings base for more than a decade, its revenue and profit track record from the diversification was not good. Refer to Table 1.

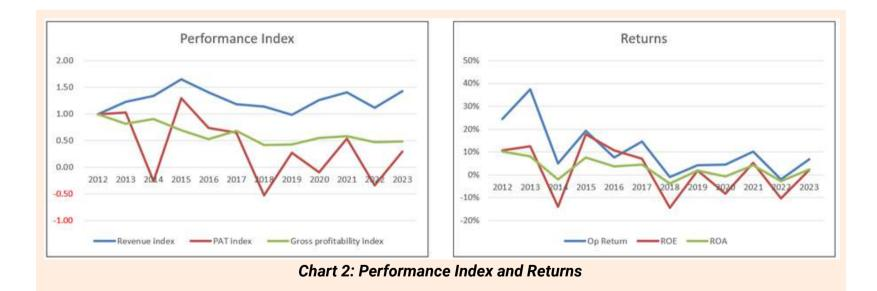
Segment	Net Assets	PBT
	RM '000	RM '000
Maintenance	110,634	28,865
Construction	84,141	-5,099
Property	1,667	-8,749
Engineering services	-14,930	-8,449
Trading & Mfg	25,324	926
Education	9,143	-15,697
Clean Energy	-3,436	-1,038
Hotel & hospitality	5,143	-118
Others	258,438	-1,499
Consol elimination	-148,270	-4,492
Total	327,854	-15,350
Table 1: Table 1: S	Segment Performance	2022

The other deduction from Table 1 is that 2/3 of the Group's funds have not been generating returns. You can either see this as a terrible performance or an opportunity for the Group to turn around.

# **OPERATING TRENDS**

I would not rate Protasco's performance over the past 12 years as good. Refer to Chart 2.

- From 2012 to 2023 revenue grew at 3.3% CAGR. You can see that revenue showed a cyclical pattern with at least 2 peaks during the past 12 years.
- PAT was very volatile with a declining trend. The PAT in 2023 was lower than that in 2012. There were even 4 years where the Group incurred losses.
- Gross profitability reduced by about half over the past 12 years from 30% in 2012 to 14% in 2023.



Given the profit picture, you should not be surprised to see declining returns from the Operating Return (Operating Profit/Total Capital Employed), ROE, and ROA perspectives. Refer to the right part of Chart 2. Over the past 12 years, the Group achieved:

- An average Operating Return of 11%.
- An average ROE of 2%.

# **FINANCIAL POSITION**

Despite its poor business performance, I would rate Protasco as financially sound based on the following:

- As of the end of Dec 2023, it had RM170 million in cash and short-term investments. This is about 19% of its total assets.
- It has a DE of 0.67 as of Dec 2023 compared to my cut-off of 1.0.
- It currently has an interest coverage ratio of 3.4. I defined this as EBIT/interest. This is equal to a BB (Fitch) synthetic rating as per the Damodaran approach.
- During these 12 years, it generated a cumulative RM613 million cash flow from operations compared to a cumulative PAT of RM327 million. This is a very good cash conversion ratio.
- It had a good capital allocation track record. As can be seen from Table 2, its cash flow from operations was sufficient to fund its CAPEX & Acquisitions, dividends, and buybacks.

		1
Item	Sources	Uses
	RM m	RM m
Cash flow from Ops	613	
New shares	74	
Net Debt	60	
CAPEX & Acquisitions		308
Dividends		215
Buybacks		21
Others		203
Total	747	747

Table 2: Sources and Uses of Funds 2012 to 2023

The key negative point is that it only generated positive cash flow from operations annually for half of the past 12 years.

But looking at Table 2, I would consider it a good cash cow. The only concern I have is that over the past 12 years, some of the funds were badly deployed into ventures with dubious returns such as the Oil & Gas and coal ventures.

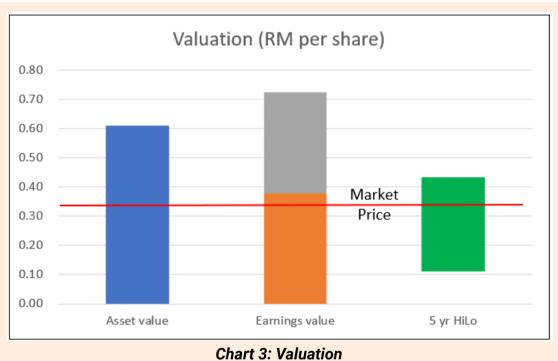
# VALUATION

I triangulated Protasco's Intrinsic Value based on both its Asset Value and Earnings Value.

- The Asset Value was based on its Book Value of RM0.61 per share.
- The Earnings Value of RM0.70 per share was based on its Earning Power Value (EPV). I broke this down into non-operating assets and the value of the operating assets. I adopted the EPV approach because Protasco was undergoing a turnaround. In such a case, it was more conservative to assume zero growth.

The market price of Protasco as of 28 Jun 2024 was RM0.33 per share.

Chart 3 illustrates the valuation. You can see that there is more than a 30% margin of safety under both the Asset Value and EPV.



# **VALUATION MODEL**

My Earnings Value of the company was derived based on the average values from 2 valuation approaches:

- Free Cash Flow to the Firm model as per Damodaran.
- Residual Income model as per Penman.

For both models, I used the past 12 years' time-weighted average value to represent the normalized value. The cost of capital used in the model was based on the Capital Asset Pricing Model. I followed Damodaran's approach to determine the Beta and the risk premiums. These resulted in a 9.6% cost of equity and a 6.7% WACC. Note that part of the reason for the high Earnings Value is because it included RM0.38 per share of non-operating assets. These comprise mostly cash. If you ignore the non-operating assets, there will not be any margin of safety. In other words, the margin of safety did not come from its operations.

# CONCLUSION

There are two general questions value investors ask before investing in a company:

- Is it a good company? In other words, is it fundamentally strong?
- Is it a good investment? I assess this by looking at whether there is a sufficient margin of safety (> 30%) at the current price.

Protasco did not meet the first test. But it did well on the second test. From a fundamental perspective, while it is a cash cow and financially sound, it had a declining performance. It is dependent on the road maintenance contract for most of its earnings. I suspect its future would depend very much on how it develops the other non-road maintenance business. But its diversification track record has not been good.

You can see the various challenges to rebuilding back to its historical peak performance. However, my valuation is not based on Protasco matching its historical peak performance. Rather it was based on the past 12 years' performance covering the peak and decline. Even on such a basis, there is a sufficient margin of safety.

### BEHIND THE TICKER: DECODING COMPANY FUNDAMENTALS

From a value investment perspective, this can be an opportunity. However, you should not look at Protasco in isolation. Rather look at other construction companies to see whether there are companies with better business fundamentals and similar margins of safety.

I am a long-term value investor who has held onto stocks for more than 5 years. My analysis and valuation are from such a perspective. I consider quarterly results "noisy" and focus on long-term trends.

This article was re-purposed from <u>"Is Protasco an investment</u> <u>opportunity?"</u> which was first published on i4value. Asia. Refer to the article for more detailed fundamental analysis and valuation.

FRIDAY JULY 12 2024 Invest | 26

Disclaimer: This article is written for informational purposes only. It does not constitute a solicitation, offer, advice, counseling or recommendation to buy or sell. As such it is not intended to promote the purchase of shares in any way. As a reminder, any type of asset has a risk factor and needs to be evaluated from multiple perspectives. Therefore, any investment decision and the associated risk remains with the investor. The views expressed here are entirely the writer's own.



# UNLOCK THE SECRET OF WEALTH

# DO YOU REALLY WANT TO MASTER VALUE INVESTING



SEE HOW TO GET HIGHER RETURNS WITH LOWER RISK



# OVERNIGHT POLICY RATE (OPR) MAINTAINED AT 3.0% - BNM

he Monetary Policy Committee (MPC) of Bank Negara Malaysia (BNM) decided to maintain the Overnight Policy Rate (OPR) at 3%. The MPC, in a statement, said that the global economy continues to expand amid resilient labour markets and continued recovery in global trade.

Looking ahead, global growth is expected to be sustained, as headwinds from tight monetary policy and reduced fiscal support will be cushioned by positive labour market conditions and moderating inflation. Global trade continues to strengthen as the global tech upcycle gains momentum. Global headline and core inflation continued to edge downwards in recent months with some central banks commencing monetary policy easing. The growth outlook remains subject to downside risks, mainly from further escalation of geopolitical tensions, higher-than-anticipated inflation outturns, and volatility in global financial markets.

For the Malaysian economy, the latest indicators point towards sustained strength in economic activity in the second quarter of 2024, driven by resilient domestic expenditure and better export performance. Going forward, exports are expected to be further lifted by the global tech upcycle given Malaysia's position in the semiconductor supply chain, as well as continued strength in non-

FRIDAY JULY 12 2024 Invest | 29

electrical and electronics goods. Tourist arrivals and spending are also poised to rise further. Continued employment and wage growth, as well as policy measures, will continue to support household spending.

Investment activity would be supported by the ongoing progress of multi-year projects in both the private and public sectors, the implementation of catalytic initiatives under the national master plans, as well as the higher realisation of approved investments. The growth outlook is subject to downside risks from weakerthan-expected external demand and larger declines in commodity production. Meanwhile, upside risks to growth mainly emanate from greater spillover from the tech upcycle, more robust tourism activity, and faster implementation of existing and new projects.

Both headline and core inflation averaged 1.8% in the first five months of the year. As expected, inflation will trend higher in the second half of 2024, amid the recent rationalisation of diesel subsidies. Nevertheless, the increase in inflation will remain manageable given the mitigation measures to minimise the cost impact on businesses.

Going forward, the upside risk to inflation would be dependent on the extent of spillover effects of further domestic policy measures on subsidies and price controls to broader price trends, as well as global commodity prices and financial market developments. For the year as a whole, headline and core inflation are expected to average within the earlier projected ranges of 2.0% - 3.5% and 2.0% - 3.0% respectively.

The Ringgit continues to be primarily driven by external factors, namely expectations of major economies' monetary policy paths and ongoing geopolitical tensions. The positive impact of the coordinated initiatives by the Government and BNM with the GLCs and GLICs, and corporate engagements have continued to cushion the pressure on the Ringgit. BNM will continue to manage risks arising from heightened financial market volatility. Over the medium term, domestic structural reforms will provide more enduring support to the ringgit.

FRIDAY JULY 12 2024 Invest 30

At the current OPR level, the monetary policy stance remains supportive of the economy and is consistent with the current assessment of inflation and growth prospects. The MPC remains vigilant to ongoing developments to inform the assessment on the domestic inflation and growth trajectories. The MPC will ensure that the monetary policy stance remains conducive to sustainable economic growth amid price stability.

# SC'S FIKRA ACE SEEKS FINTECH STARTUPS TO ENHANCE ISLAMIC CAPITAL MARKET

he Securities Commission Malaysia (SC) is inviting applications for the second cohort of its FIKRA ACE Accelerator programme, part of the FIKRA ACE initiative. Launched in 2023, FIKRA ACE is a three-year initiative aimed at advancing the Islamic Capital Market (ICM) through innovative Islamic fintech solutions. The programme comprises an Accelerator, Circle and Excel components.

Following the success of the first cohort last year, the SC is now inviting applications for its 2024 cohort. FIKRA Accelerator provides a platform for startups to develop innovative solutions, from ideation to minimum-viable product. The eight-week structured programme consists of workshops, mentorship, networking activities, and funding facilitation. The Accelerator programme is expected to start in August. It is opened to individuals or companies with less than three years market presence. Applications are open to both local and international applicants.

The Malaysia Digital Economy Corporation (MDEC) is the strategic local ecosystem partner for the programme. MDEC will continue to support startups participating in the programme with the infrastructure, resources, and market knowledge to scale their businesses more effectively.

The SC will also collaborate with the Islamic Development Bank as the global ecosystem partner, to help enrich contents of the programme with international insights and perspectives. Those interested are encouraged to register <u>here</u> from today until 31 July 2024. For more information on the FIKRA ACE Accelerator programme, please visit <u>https://www.sc.com.my/fikra</u>.



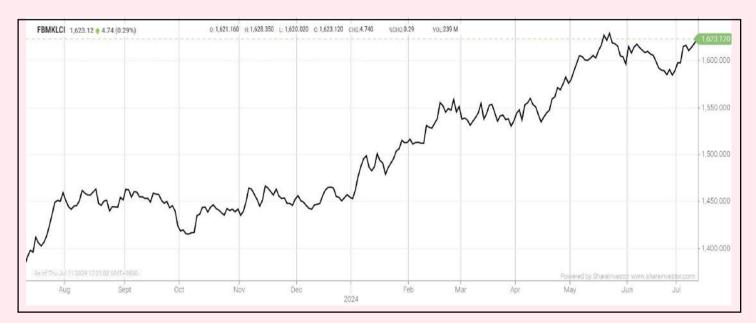
# MALAYSIA'S WHOLESALE AND RETAIL SALES GROWTH ACCELERATES TO 7.1% IN MAY 2024 - DOSM

A coording to the Department of Statistics Malaysia (DOSM), official data showed Malaysia's wholesale and retail sales accelerated to 7.1% in May this year, from a year earlier, led by higher retail sales in non-specialised stores. Wholesale and retail trade totalled RM147.9 billion in May. The pace of sales growth was faster than April's 6.6% YOY growth. On a month-on-month basis, distributive trade climbed 2.0% in May. Overall retail trade grew 8.7% to RM64.0 billion and the wholesale sector expanded 4.7% to RM65.1 billion. Sales of motor vehicles gained 10.5% to RM18.8 billion.

The retail sector rose 7.1% to RM62.8 billion and the wholesale segment expanded 4% to RM64.1 billion. Meanwhile, sales in the motor vehicle industry increased 3.2% to RM18.8 billion in March. The growth in retail was mainly led by sales in non-specialised stores, which expanded 10.7%. In the wholesale sector, other specialised wholesale was up 4.0%. The motor vehicle segment growth, meanwhile, was fuelled by an 11.1% increase in sales of motor vehicles, followed by parts and accessories. On a month-on-month basis, the retail sector inched up 0.3%, while wholesale trade was up 2% and motor vehicle sales climbed 8.8%.

# **EYE ON THE MARKETS**

On Thursday (11July), the Ringgit closed at 4.6885 against the USD and 3.4786 to the Sing Dollar. On Tuesday (09July), the FBM KLCI opened at 1617.14. As at Thursday (11July) 5:00pm, the FBM KLCI closed up 5.98 points at 1623.12. Over in US, the overnight Dow Jones Industrial Average closed up 32.39 points (+0.08%) to 39,753.75 whilst the NASDAQ shed 358.82 points (-1.92%) to 18,288.62.



KLCI 1 Year Chart

# **REGIONAL MARKETS**



# **Over 5 trading days**



Price > Stock Prices
 Select Market: NASDAQ / NYSE / IDX / SET / HKEX / SGX (One bourse at a time)
 select Stocks Tab

ShareInvestor WebPro (www.shareinvestor.com/my)

select Ranking Top Gainers or Top Losers (Over 5 Trading Days)
 Mouse over Column Layout > select Edit Customs > select Name > select Last Done Price > select 5 Days Change > select 52 Weeks High > select 52 Weeks Low > Mouse Over Column Layout > select Custom

NASDAQ (USD)												
	Top Gainers				т	op Losers						
Name	Last Done	Change Over 5 Days	52 Weeks High	52 Weeks Low	Name	Last Done	Change Over 5 Days	52 Weeks High	52 Weeks Low			
MERCADOLIBRE INC	1,708.650	+117.210	1,825.000	1,081.370	WINGSTOP INC	383.600	-34.890	431.034	150.080			
MICROSTRATEGY	1,358.560	+56.470	1,999.990	307.110	INTUIT INC	629.410	-30.490	676.620	455.560			
REGENERON PHARMACEUTICALS INC	1,080.270	+56.180	1,081.170	705.030	NETFLIX INC	652.750	-29.760	697.490	344.730			
EQUINIX INC	797.800	+48.800	914.930	677.800	HELEN OF TROY CORP	64.475	-27.145	143.680	60.000			
LANTHEUS HOLDINGS INC	123.620	+44.060	91.810	50.200	BROADCOM INC	1,705.950	-23.270	1,851.620	795.090			

				NYS	E (USD)				
	Top Gaine	ers				Top Losers	:		
Name	Last Done	Change Over 5 Days	52 Weeks High	52 Weeks Low	Name	Last Done	Change Over 5 Days	52 Weeks High	52 Weeks Low
BERKSHIRE HATHAWAY INC	629,080.000	+17,705.000	741,971.390	502,000.000	HUBSPOT INC	489.770	-102.540	693.850	407.230
NVR INC	8,069.890	+612.900	8,211.400	5,210.490	DECKERS OUTDOOR CORP	888.640	-47.050	1,106.890	484.020
AUTOZONE INC	2,881.900	+66.900	3,256.370	2,375.350	SERVICENOW INC	749.140	-36.780	815.320	527.240
TOPBUILD CORP	423.400	+44.210	452.870	217.080	BIGLARI HOLDINGS INC	909.880	-29.990	1,077.200	700.000
FAIR ISAAC CORP	1,567.520	+37.460	1,575.010	804.280	TRANSDIGM GROUP INC	1,255.640	-27.860	1,369.575	802.460

	IDX (Rupiah)													
	Top Gaiı	ners				Top Lose	s							
Name	Last Done	Change Over 5 Days	52 Weeks High	52 Weeks Low	Name	Last Done	Change Over 5 Days	52 Weeks High	52 Weeks Low					
DIAN SWASTATIKA SENTOSA TBK	280,000.000	+11,300.000	292,200.000	42,500.000	BARITO RENEWABLES ENERGY TBK	9,425.000	-975.000	12,200.000	975.000					
SIANTAR TOP	13,800.000	+2,575.000	16,900.000	7,500.000	PETRINDO JAYA KREASI TBK	9,150.000	-750.000	13,750.000	925.000					
INDOSAT(PT INDOSAT TBK)	11,500.000	+1,050.000	12,250.000	8,350.000	INDO TAMBANGRAYA MEGAH TBK	25,500.000	-650.000	31,425.000	23,575.000					
NFC INDONESIA TBK	2,650.000	+965.000	7,375.000	1,000.000	LIPPO GENERAL INSURANCE	3,000.000	-500.000	6,275.000	2,780.000					
PANTAI INDAH KAPUK DUA TBK	5,300.000	+460.000	6,150.000	1,590.000	PABRIK KERTAS TJIWI KIMIA	8,575.000	-350.000	10,375.000	6,125.000					

				SET (	(Thai Baht)							
	Top Gainers					Top Losers						
Name	Last Done	Change Over 5 Days	52 Weeks High	52 Weeks Low	Name	Last Done	Change Over 5 Days	52 Weeks High	52 Weeks Low			
ADVANC	222.000	+12.000	231.000	193.000	STANLY	204.00	-14.000	233.000	171.500			
кwс	275.000	+12.000	362.000	240.000	AEONTS	118.00	-7.500	179.000	113.500			
JTS	66.500	+7.000	93.500	23.200	ТОРР	168.50	-5.500	180.000	130.000			
SCC	233.000	+7.000	330.000	217.000	FE	185.00	-5.000	199.500	137.500			
DELTA	90.750	+6.250	119.500	63.250	GYT	176.50	-3.500	212.000	174.000			

HKEX (HKD)												
	Top Gainers					Top Losers						
Name	Last Done	Change Over 5 Days	52 Weeks High	52 Weeks Low	Name	Last Done	Change Over 5 Days	52 Weeks High	52 Weeks Low			
BIDU-SW (9888)	97.200	+9.900	155.800	83.400	UBTECH ROBOTICS (988	80) 110.000	-40.000	328.000	69.800			
BIDU-SWR (89888)	90.700	+9.150	143.000	78.050	ROBOSENSE (2498)	16.580	-34.370	137.500	14.300			
BILIBILI-W (9626)	134.300	+8.800	151.300	67.800	OOIL (316)	116.300	-16.000	146.200	91.700			
CONCORD HC GP (2453)	48.050	+6.850	55.000	9.700	SKB BIO-B (6990)	142.200	-9.700	195.000	62.000			
BYD COMPANY (1211)	241.400	+6.800	280.600	167.800	REMEGEN (9995)	15.760	-5.590	50.300	13.340			

SGX (SGD)											
Top Gainers						Top Losers					
Name	Last Done	Change Over 5 Days	52 Weeks High	52 Weeks Low	Name	Name		Change Over 5 Days	52 Weeks High	52 Weeks Low	
VENTURE	14.830	+0.630	15.250	11.360	AZEUS		9.970	-0.470	10.800	7.400	
HAW PAR	10.460	+0.540	10.490	9.170	JARDINE C	C&C	25.860	-0.290	34.790	23.760	
DBS	38.380	+0.400	38.550	28.191	IFAST		7.490	-0.180	8.510	4.620	
JMH USD	35.710	+0.400	50.490	33.720	YZJ SHIPBI	BLDG SGD	2.280	-0.160	2.530	1.370	
UOB	32.960	+0.390	33.330	26.820	17LIVE GRO	ROUP	0.475	-0.135	4.790	0.470	

Disclaimer: The information on this page is provided as a service to readers. It does not constitute financial advice and/or any investment recommendations. Past performance is not indicative of future results. We assume no liability for damages resulting from or arising out of the use of such information. It would be best if you did your own research to make your personal investment decisions wisely or consult a licenced investment advisor.

# **BE AWARE OF ESG BOGUS**



## **KEY HIGHLIGHTS**

- Companies must exercise caution when engaging 'ESG experts' due to risks of inadequate expertise.
- Developing internal ESG capacities is crucial for tailored, sustainable long-term strategies and compliance.

he global push for sustainability is becoming increasingly urgent. According to the World Economic Forum, sustainability has become critical for organisations to remain relevant and competitive in today's world. Much like digital transformation, driving sustainability requires organisations to transform every division of their business. The Paris Climate Agreement has made it clear that governments must be stricter. Countries like Sweden and Germany have legally binding net-zero targets for 2045, while the UK, Canada, Japan, and others have a 2050 net-zero commitment. The EU's taxonomy, which regulates businesses based on their environmental sustainability, affects not only EU businesses but also global firms that do business in the EU. Considering the move by many governments toward sustainability, organisations should start transforming their operations to become more sustainable. Being proactive about sustainability will lead to better relations with regulatory bodies.

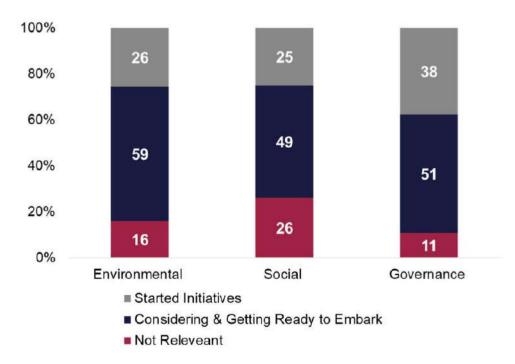
Investor pressure is one of the most powerful factors shaping the shift towards sustainability. Investors increasingly pay attention to environmental, social, and governance (ESG) factors when making investment decisions. Companies that demonstrate a commitment to sustainability are often seen as more attractive investment opportunities. Gartner research finds that 85% of investors considered ESG factors in their investments in 2020, while 91% of banks monitor the ESG performance of investments. Moreover, minority shareholders are recognising that addressing sustainability is equally important as financial and operational performance, as these issues can significantly impact a company's overall performance. Therefore, minority shareholders should ask and challenge the board and management at AGMs on how the company addresses sustainability risks and opportunities and what their sustainability strategies and plans are.

The pressure for better sustainable practices has landed on our shores. Increasing pressure from trade partners has led to an obligation to comply with growing domestic regulations for better ESG practices. Malaysia's exports amount to RM129.7B, primarily to Singapore, China, the USA, and the EU. This immense trade volume means that Malaysian companies must adhere to international standards and expectations regarding ESG practices. A notable example is the Malaysian glove industry, where exports were halted due to issues related to social compliance. This incident underscores the importance of robust ESG practices, as failures in these areas can lead to significant business disruptions and loss of market access.

Locally, regulators have implemented numerous requirements to strengthen practices, including moving towards the adoption of IFRS S1 and IFRS S2, emphasising the need for robust ESG practices. These initiatives reflect a broader global trend where regulatory bodies increasingly prioritise sustainability. Companies that fail to comply with these regulations risk facing penalties, losing investor confidence, and damaging their reputation.

With an increasing number of millennials and Gen-Z consumers, demand for sustainable products is also rising. According to the Institute of Capital Market Research, in Malaysia, 70% of investors are more likely to invest in options that promote ESG, while 74% will invest in options that enable good causes. This generational wealth transfer represents a significant opportunity for companies prioritising ESG, as younger investors are more inclined to support businesses that align with their values.

According to the UN Global Compact, despite growing demands for ESG requirements, only one-third of Malaysian companies have started with the initiative. One reason may be the need for more capacity to understand the subject matter, build in the



FRIDAY JULY 12 2024 Invest | 37

Source: The Malaysian Sustainability Pulse Report, 2022

FRIDAY JULY 12 2024 Invest | 38


requirements, identify risks, and develop further. Many companies need help navigating the complex and evolving landscape of ESG, which encompasses many issues, from carbon emissions and waste management to human rights and corporate governance.

# THE TRAJECTORY OF ESG CONSULTING

Companies may resort to external parties to facilitate advising, strategising, and managing ESG matters. The trajectory of ESG consulting is undeniably upward. As regulatory requirements tighten and investor scrutiny intensifies, companies recognise that ESG is not a passing trend but a fundamental aspect of business strategy. ESG consultants will continue to play a pivotal role in this transformation, helping companies navigate the complexities of sustainability, ethical governance, and social responsibility. Verdantix's latest research shows that the ESG and sustainability consulting market is expected to grow to \$16 billion by 2027. It will grow at a compound annual growth rate (CAGR) of 17% per year until the end of 2027, meaning the market will have grown 156% from its 2021 size. Several factors drive this growth, including increasing regulatory requirements, investor expectations, and consumer demand for sustainable products and services.

# THE RISE OF SELF-PROCLAIMED ESG EXPERTS

However, the rapid growth of the ESG consulting market has also led to the rise of self-proclaimed ESG experts. Some of these consultants, primarily from boutique firms, are merely self-proclaimed ESG experts with no proper technical capacity to understand the complexity of the issues that relate to the company. One can't be an expert on overall ESG matters. You may be technically sound in policy compliance, reporting, carbon trading, or emission data collection, but only ESG partially. This field is still new, and people are still settling down with the concept and finding ways to implement it effectively. We want to avoid the pitfalls described by John Godfrey Saxe in his parable "The Blind Men and the Elephant."



The presence of unqualified consultants poses a significant risk for companies. Engaging with a consultant needing more expertise can lead to effective or harmful ESG strategies. Companies may invest in initiatives that do not deliver the expected benefits or fail to meet regulatory requirements. Additionally, relying on poor advice can damage a company's reputation and erode stakeholder trust.

## **CHOOSING THE RIGHT ESG CONSULTANT**

Given the importance of ESG and the potential pitfalls of engaging an unqualified consultant, companies should consider several factors when identifying a suitable consultant for advising on ESG or sustainability matters.

**Credentials and Experience:** Look for consultants with relevant credentials and a proven track record in ESG. This includes academic qualifications, professional certifications, and practical experience with other companies in your industry. Verifying the consultant's claims and ensuring they have the expertise needed to address your specific ESG challenges is essential.

**Specialisation:** Ensure the consultant has expertise in the specific ESG areas most relevant to your business. A one-size-fits-all approach is rarely practical, and specialised knowledge can make a significant difference. For example, a company in the manufacturing sector may require expertise in environmental management and supply chain sustainability. At the same time, a financial services firm may need advice on governance and ethical investing.

**Reputation and References:** Check the consultant's reputation in the market. Seek references from other businesses that have used their services and ask about their experiences and outcomes. Positive testimonials and case studies can provide valuable insights into the consultant's capabilities and the results they have achieved for other clients.

**Transparency and Methodology:** Understand the consultant's methodology and ensure they are transparent about their processes. A good consultant should be able to explain their approach clearly and how it will be tailored to meet your company's needs. Transparency in methodology ensures that the consultant's recommendations are based on sound principles and can be effectively implemented.

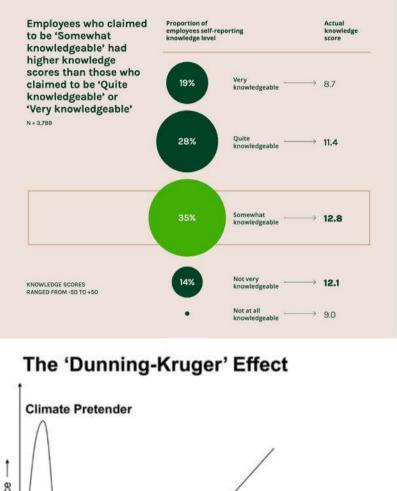
**Integration with Business Strategy:** The consultant should demonstrate how ESG practices can be integrated into your overall business strategy rather than being treated as an isolated set of activities. ESG initiatives should align with your company's goals and objectives, enhancing long-term value creation and competitive advantage.

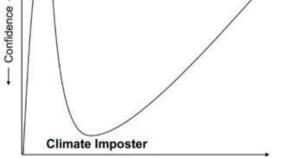
External experts will undoubtedly know more than you do, but that doesn't mean they know what you need to know. This is why we believe incorporating ESG expertise into a company's operations is crucial. Engaging external ESG consultants can provide the necessary knowledge and strategies to jump-start ESG initiatives. However, relying solely on external experts is not a sustainable long-term strategy. Companies must develop internal capacities, as internal teams possess a deeper understanding of the business, its culture, and its unique challenges. This dual approach allows companies to leverage external expertise while building a solid internal foundation for ongoing ESG efforts.

A recent survey by Kite Insight of over 7,000 employees from different industries revealed a surprising finding: respondents who claimed to be only 'somewhat' knowledgeable about climate change had higher knowledge scores than those who claimed to be 'quite' or 'very' knowledgeable. This highlights a critical issue: overconfidence in one's knowledge about ESG and climate change can lead to ineffective solutions.

According to Professor Andreas Rasche, many people are overconfident regarding their climate knowledge, a phenomenon psychologists call the "Dunning-Kruger" effect. This cognitive bias means that those with lower levels of competence in an area tend to overestimate their expertise. In the context of sustainability, this overconfidence can be particularly dangerous, as ESG-related problems often require testing new knowledge and acknowledging that some existing solutions need to be revised in specific contexts.







Competence -----

sustainability knowledge underscores the importance of building internal ESG capacity within companies. By developing their teams' expertise, companies can ensure that their ESG strategies are current and tailored to their specific needs. Overreliance on external consultants can result in generic solutions that may not fully address a company's unique challenges. Moreover, an internal team continuously updating its knowledge and skills will be better equipped to adapt to emerging trends and regulations. While external ESG consultants can provide valuable short-term assistance, investing in internal capacity building is essential for long-term sustainability success. As the global focus on sustainability intensifies, companies must navigate the complexities of ESG with care and strategic foresight. While external ESG consultants can provide valuable expertise and guidance, it is essential to be wary of self-proclaimed experts and ensure thorough vetting. Equally important is developing internal ESG capabilities, enabling organisations to implement tailored, effective, and sustainable strategies that align with their unique needs and long-term goals. By balancing external support with robust internal capacity, companies can achieve compliance, enhance their market position, and drive meaningful progress in their sustainability journey.

### Sources:

- 1) <u>https://www.icmr.my/wp-content/uploads/2023/08/ESG-</u> Integration-in-Malaysia.pdf
- 2) <u>https://kiteinsights.com/hubfs/Every-Job-Is-A-Climate-Job-Kite-Insights.pdf</u>
- 3) <u>https://www.verdantix.com/insights/blogs/verdantix-</u> <u>forecasts-17-annual-growth-rate-in-esg-and- sustainability-</u> <u>consulting-spend-between-2022-and-2027.pdf</u>
- 4) <u>https://www.icmr.my/wp-content/uploads/2021/10/FINAL-</u> <u>VERSION-The-Rise-of-Millennial-and-Gen-Z-Investors.pdf</u>



**DEFINITION:** Insider Activity shows the trades made by substantial shareholders or directors of the company. Purchases by the directors and company share buyback may indicate the share price is undervalued and brings confidence to the price trend of the share price.



ShareInvestor WebPro > Fundamental > Insider Trades > click Search tab > Select Bursa > click Stock name > scroll up and leave at <Select Counter> Type Date Range for Announcement Date > click Search

Number of the state	Notice Period is 30th June 2024 – 06th July 2024												
Betw         Betw <thw< th="">         Betw         Betw         Be</thw<>		ne 2024 - 00	ti july 2024	<b>D</b> 1.1.4			Notice Period is Sotil Ju	ne 2024 - 00	ti july 2024			~1	
		Stock						Stock					
	Effective Change Date	Name	Buyer/ Seller Name [Classification]				Effective Change Date		Buyer/ Seller Name [Classification]				
	03 JUL 2024 - 03 JUL 2024	3A	MR TEO KWEE HOCK [SSH]	33	50,730	10.374	02 JUL 2024 - 02 JUL 2024	CDB	EMPLOYEES PROVIDENT FUND BOARD [SSH]	250	1,160,697	9.894	
	02 JUL 2024 - 02 JUL 2024	AMBANK	EMPLOYEES PROVIDENT FUND BOARD [SSH]	-826	531,573	16.081	28 JUN 2024 - 28 JUN 2024	CDB	EMPLOYEES PROVIDENT FUND BOARD [SSH]	1,000	1,160,447	9.892	
	01 JUL 2024 - 01 JUL 2024	AMBANK	EMPLOYEES PROVIDENT FUND BOARD [SSH]	-160	532,400	16.106	28 JUN 2024 - 28 JUN 2024	CHGP	CHIN HIN GROUP BERHAD [SSH]	595	406,510	61.555	
	28 JUN 2024 - 28 JUN 2024	AMBANK	EMPLOYEES PROVIDENT FUND BOARD [SSH]	-1,210	532,560	16.111	28 JUN 2024 - 28 JUN 2024	CHGP	DATUK SERI CHIAU BENG TEIK [DIR/CEO]	595	422,300	63.946	
	26 JUN 2024 - 26 JUN 2024	AMBANK	EMPLOYEES PROVIDENT FUND BOARD [SSH]	-3,000	533,770	16.147	28 JUN 2024 - 28 JUN 2024	CHGP	DATUK SERI CHIAU BENG TEIK [SSH]	595	422,300	63.946	
			MR SIEW KA KHEONG [DIR/CEO]				28 JUN 2024 - 28 JUN 2024		MR CHIAU HAW CHOON [SSH]				
	02 JUL 2024 - 02 JUL 2024	APB	MR LIAW WAY GIAN [DIR/CEO]	280	2,173	1.925	28 JUN 2024 - 28 JUN 2024	CHGP	PP CHIN HIN REALTY SDN BHD [SSH]	595	422,300	63.946	
	04 JUL 2024 - 04 JUL 2024	APPASIA	PELABURAN MARA BERHAD [SSH]	-2,000	70250	6.217	02 JUL 2024 - 04 JUL 2024	CHINHIN	DATUK SERI CHIAU BENG TEIK JP [DIR/CEO]	5,375	2,076,571	58.679	
	28 JUN 2024 - 28 JUN 2024	ASTINO	MADAM LIM MEE HWA [SSH]	50	24487	5.051	02 JUL 2024 - 04 JUL 2024	CHINHIN	DATUK SERI CHIAU BENG TEIK JP [SSH]	5,375	2,076,571	58.679	
	28 JUN 2024 - 28 JUN 2024	ASTINO	MR YEO SENG CHONG [SSH]	50	24487	5.051	27 JUN 2024 - 28 JUN 2024	CHINHIN	DATUK SERI CHIAU BENG TEIK JP [DIR/CEO]	4,150	2,071,196	58.528	
					32 522								
??													
Add	28 JUN 2024 - 28 JUN 2024	ATECH	EMPLOYEES PROVIDENT FUND BOARD [SSH]	-37	33,982	7.84	24 JUN 2024 - 26 JUN 2024	CHINHIN	DATUK SERI CHIAU BENG TEIK JP [SSH]	5,726	2,067,046	58.41	
Add<	27 JUN 2024 - 27 JUN 2024	ATECH	EMPLOYEES PROVIDENT FUND BOARD [SSH]	-89	34,019	7.848	19 JUN 2024 - 21 JUN 2024	CHINHIN	DATUK SERI CHIAU BENG TEIK JP [DIR/CEO]	7,816	2,061,319	58.248	
NAME         NAME <t< td=""><td>02 JUL 2024 - 02 JUL 2024</td><td>AXIATA</td><td>EMPLOYEES PROVIDENT FUND BOARD [SSH]</td><td>3,000</td><td>1,686,572</td><td>18.368</td><td>19 JUN 2024 - 21 JUN 2024</td><td>CHINHIN</td><td>DATUK SERI CHIAU BENG TEIK JP [SSH]</td><td>7,816</td><td>2,061,319</td><td>58.248</td></t<>	02 JUL 2024 - 02 JUL 2024	AXIATA	EMPLOYEES PROVIDENT FUND BOARD [SSH]	3,000	1,686,572	18.368	19 JUN 2024 - 21 JUN 2024	CHINHIN	DATUK SERI CHIAU BENG TEIK JP [SSH]	7,816	2,061,319	58.248	
	01 JUL 2024 - 01 JUL 2024	AXIATA	EMPLOYEES PROVIDENT FUND BOARD [SSH]	1,117	1,683,572	18.336	27 JUN 2024 - 28 JUN 2024	CHINHIN	DATUK SERI CHIAU BENG TEIK JP [DIR/CEO]	4,150	2,066,181	58.386	
ADM         SMM         Control         SMM         SM													
And 													
лима         лима <t< td=""><td></td><td></td><td></td><td></td><td></td><td></td><td>03 30L 2024 - 03 JUL 2024</td><td>CIWD</td><td></td><td>1,000</td><td>007,044</td><td>0.25</td></t<>							03 30L 2024 - 03 JUL 2024	CIWD		1,000	007,044	0.25	
mail mail			EMPLOYEES PROVIDENT FUND BOARD [SSH]				02 JUL 2024 - 02 JUL 2024	CIMB	EMPLOYEES PROVIDENT FUND BOARD [SSH]	841	1,604,781	15.03	
лидия         мом         мом        мом </td <td>01 JUL 2024 - 01 JUL 2024</td> <td>AXREIT</td> <td>EMPLOYEES PROVIDENT FUND BOARD [SSH]</td> <td>500</td> <td>308,435</td> <td>17.65</td> <td>01 111 2024 - 01 111 2024</td> <td>CIMB</td> <td></td> <td>-11 487</td> <td></td> <td>15.02</td>	01 JUL 2024 - 01 JUL 2024	AXREIT	EMPLOYEES PROVIDENT FUND BOARD [SSH]	500	308,435	17.65	01 111 2024 - 01 111 2024	CIMB		-11 487		15.02	
2ллан         2ллан         1000000000000000000000000000000000000	28 JUN 2024 - 28 JUN 2024	AXREIT	EMPLOYEES PROVIDENT FUND BOARD [SSH]	474	307,935	17.622							
NumberNum	27 JUN 2024 - 27 JUN 2024	AXREIT	EMPLOYEES PROVIDENT FUND BOARD [SSH]	120	307,461	17.594	02 JUL 2024 - 02 JUL 2024	CIMB		-683	668,644	6.26	
NumberNumb	03 JUL 2024 - 03 JUL 2024	BAHVEST	MR CHONG TZU KHEN [DIR/CEO]	50	1,850	0.149	28 JUN 2024 - 28 JUN 2024	CIMB	EMPLOYEES PROVIDENT FUND BOARD [SSH]	-5.814	1.615.427	15.13	
DALADEL-COM         INM         INM        INM         INM <th< td=""><td>04.1111.2024 - 04.1111.2024</td><td>BAUTO</td><td>LEMBAGA TABUNG HAJII (SSH)</td><td>250</td><td>58 859</td><td>5.036</td><td></td><td></td><td></td><td></td><td></td><td></td></th<>	04.1111.2024 - 04.1111.2024	BAUTO	LEMBAGA TABUNG HAJII (SSH)	250	58 859	5.036							
DescriptionNomeNo<							28 JUN 2024 - 28 JUN 2024	CIMB		206	009,327	0.27	
Diabe         Diabe <t< td=""><td></td><td></td><td></td><td></td><td></td><td></td><td>27 JUN 2024 - 27 JUN 2024</td><td>СІМВ</td><td>EMPLOYEES PROVIDENT FUND BOARD [SSH]</td><td>-5.995</td><td>1.621.240</td><td>15.18</td></t<>							27 JUN 2024 - 27 JUN 2024	СІМВ	EMPLOYEES PROVIDENT FUND BOARD [SSH]	-5.995	1.621.240	15.18	
Balance         <	03 JUL 2024 - 03 JUL 2024	BAUTO	DATO' LEE KOK CHUAN [SSH]	80	178,161	15.243							
Balance and and any	03 JUL 2024 - 03 JUL 2024	BAUTO	TAN SRI DATO' SRI YEOH CHOON SAN [DIR/CEO]	96	178,180	15.245							
OmburgerNumberNu	03 JUL 2024 - 03 JUL 2024	BAUTO	TAN SRI DATO' SRI YEOH CHOON SAN [SSH]	96	178,180	15.245	04 JUL 2024 - 04 JUL 2024	CLMT		-1,500	296,350	10.456	
91.000         91.000	02 JUL 2024 - 02 JUL 2024	BAUTO	EMPLOYEES PROVIDENT FUND BOARD [SSH]	409	153,310	13.123	01.111 2024 - 01.111 2024	CLMT		-794	297 850	10 508	
ленност         <	01 JUL 2024 - 01 JUL 2024	BAUTO	EMPLOYEES PROVIDENT FUND BOARD [SSH]	73	152,901	13.088	010022024 010022024	OLMI1		134	257,000	10.000	
Participant         Matrix         M						13.082	04 JUL 2024 - 04 JUL 2024	CTOS		477	164,113	7.104	
And and any and any									[SSH]				
Partial <							03 JUL 2024 - 03 JUL 2024	CTOS	ABRDN HOLDINGS LIMITED [SSH]	1,269	302,950	13.115	
And and any and any	26 JUN 2024 - 26 JUN 2024	BAUTO	EMPLOYEES PROVIDENT FUND BOARD [SSH]		153,124		03 JUL 2024 - 03 JUL 2024	CTOS	ABRDN MALAYSIA SDN BHD [SSH]	1,265	300,530	13.01	
And and any and any	28 JUN 2024 - 28 JUN 2024	BERTAM	PERFECT LINK VENTURES SDN. BHD. [SSH]	40	39,956	12.388	03 JUL 2024 - 03 JUL 2024	CTOS	ABRDN PLC [SSH]	1,269	302,950	13.115	
101.002101.003<	02 JUL 2024 - 02 JUL 2024	BIMB	EMPLOYEES PROVIDENT FUND BOARD [SSH]	764	396,900	17.511	02 JUL 2024 - 02 JUL 2024	CTOS	EMPLOYEES PROVIDENT FUND BOARD [SSH]	2.779	374.811	16.226	
Ball Problem         Ball Problem         Image Problem         Ball Proble	01 JUL 2024 - 01 JUL 2024	BIMB	EMPLOYEES PROVIDENT FUND BOARD [SSH]	203	396,136	17.478							
Automation         Bund         Mand         Main	28 JUN 2024 - 28 JUN 2024	BIMB	EMPLOYEES PROVIDENT FUND BOARD [SSH]	445	395,933	17.469	03 302 2024 - 03 302 2024	0103		249	103,030	7.073	
Automation         Bund         Mand         Main	27 JUN 2024 - 27 JUN 2024	BIMB	EMPLOYEES PROVIDENT FUND BOARD [SSH]	120	395.488	17.449	02 JUL 2024 - 02 JUL 2024	CTOS	ABRDN HOLDINGS LIMITED [SSH]	3,692	301,680	13.06	
Out 2004 0.0000IMTE OLY BAY (SPI)Orace							02.101.2024 - 02.101.2024	CTOS	ABRDN MALAYSIA SDN BHD [SSH]	3.678	299.266	12,955	
IndIn													
And BalanceAnswer													
and Bund <b< td=""><td>01 JUL 2024 - 01 JUL 2024</td><td>BJCORP</td><td>MISS CHRYSEIS TAN SHEIK LING [DIR/CEO]</td><td>-6,000</td><td>52,444</td><td>0.898</td><td></td><td></td><td></td><td></td><td></td><td></td></b<>	01 JUL 2024 - 01 JUL 2024	BJCORP	MISS CHRYSEIS TAN SHEIK LING [DIR/CEO]	-6,000	52,444	0.898							
28.108.202 sub 202 su	28 JUN 2024 - 01 JUL 2024	BJCORP	TAN SRI DATO' SERI VINCENT TAN CHEE YIOUN [SSH]	2,200	957,964	16.401	02 JUL 2024 - 02 JUL 2024	CTOS		724	163,387	7.073	
28 JUN 2024       8 JEROM       6 BEROM REMARK SRUPPENHOLESSHUP       9 000       100000       100000       100000       1000	28 JUN 2024 - 28 JUN 2024	BJFOOD	BERJAYA CORPORATION BERHAD [SSH]	9,090	1,101,341	62.159	01 111 0004 01 111 0004	0700		1.150	007.000	10.0	
2 JUN 2024 - 2 JUN 2024BIFOOMJUNARA SEARTISON BHD [SSH]9,09021,47024,247101,42024 - 0 JUL 2024101,40020 ABRON MALX/SS XDN BHD [SSH]1,16029,78029,780C0 JUL 2024 - 0 JUL 2024JUL 2024 - 0 JUL 2024 - 0 JUL 2024JUL 2024 - 0 JUL 2024 - 0 JUL 2024	28 JUN 2024 - 28 JUN 2024	BJFOOD	BERJAYA GROUP BERHAD [SSH]	9,090	1,000,355	56.459							
Qual Qual Qual Qual Qual Qual Qual Qual	28 JUN 2024 - 28 JUN 2024	BJFOOD	JUARA SEJATI SDN BHD [SSH]	9,090	221,247	12.487							
OUTLOWUNISAEMPLOYEES PROVIDENT FUND BOARD [SSH]OPAL <th< td=""><td></td><td></td><td></td><td></td><td></td><td></td><td>01 JUL 2024 - 01 JUL 2024</td><td>CTOS</td><td>ABRDN PLC [SSH]</td><td>1,150</td><td>297,988</td><td>12.9</td></th<>							01 JUL 2024 - 01 JUL 2024	CTOS	ABRDN PLC [SSH]	1,150	297,988	12.9	
Inductational Data Services Provident Fund Board Services Provident Fund Boa							28 JUN 2024 - 28 JUN 2024	CTOS	EMPLOYEES PROVIDENT FUND BOARD [SSH]	1,129	371,147	16.067	
29 JUN 2024 -							01 JUL 2024 - 01 JUL 2024	CTOS		226	162,663	7.042	
BURNO24-28 JUN 2024BURSAEMPLOYEES PROVIDENT FUND BOARD [SSH]B08B513410.522 BUN 2024-28 JUN 2024C105ARRON MALAYSIA SDN BHD [SSH]1.4952 9.4.421.5042 9.4.421.5042 9.4.421.5042 9.4.431.5042 9.4.431.5042 9.4.431.5041.5042 9.4.431.5041.5042 9.4.431.5041.5042 9.4.531.5041.5	01 JUL 2024 - 01 JUL 2024	BURSA	EMPLOYEES PROVIDENT FUND BOARD [SSH]	-481	84,653	10.46			[SSH]				
ZJUN 2024 - 7 JUN 2024BURSAEMPLOYEES PROVIDENT FUND BOARD [SSH]1288.46410.458BURD 24 - 28 JUN 2024 - 28 JUN 2024CTOSABRON PLC [SSH]1,00029.83810.01126 JUN 2024 - 62 JUN 2024BURSAEMPLOYEES PROVIDENT FUND BOARD [SSH]108.46610.4777.1012.0102.71112.7112.7112.7	28 JUN 2024 - 28 JUN 2024	BURSA	EMPLOYEES PROVIDENT FUND BOARD [SSH]	-439	84,255	10.411	28 JUN 2024 - 28 JUN 2024	CTOS	ABRDN HOLDINGS LIMITED [SSH]	1,500	296,838	12.85	
Add Services AdvancesMedicates Revolution function backer (signal services)Add services advancesAdd servicesAdd services	28 JUN 2024 - 28 JUN 2024	BURSA	EMPLOYEES PROVIDENT FUND BOARD [SSH]	880	85,134	10.52	28 JUN 2024 - 28 JUN 2024	CTOS	ABRDN MALAYSIA SDN BHD [SSH]	1,495	294,442	12.746	
Add Server Ser	27 JUN 2024 - 27 JUN 2024	BURSA	EMPLOYEES PROVIDENT FUND BOARD [SSH]	128	84,694	10.465	28 JUN 2024 - 28 JUN 2024	CTOS	ABRDN PLC [SSH]	1,500	296,838	12.85	
Add ServiceBurger Service Ser	26 JUN 2024 - 26 JUN 2024	BURSA	EMPLOYEES PROVIDENT FUND BOARD [SSH]	-45	84,466	10.437	27 JUN 2024 - 27 JUN 2024	CTOS	EMPLOYEES PROVIDENT FUND BOARD [SSH]	922	370.014	16.018	
And the series of the series													
Normal Series <t< td=""><td></td><td></td><td></td><td></td><td></td><td></td><td>20 JUN 2024 - 20 JUN 2024</td><td>0103</td><td></td><td>254</td><td>102,438</td><td>7.032</td></t<>							20 JUN 2024 - 20 JUN 2024	0103		254	102,438	7.032	
03 JUL 2024 $-0.1$ JUL 2024CBPDATUR LIM CHAI BENG [SSH]171198,1042.2742.2771038,027.68771038,0287.68771038,0287.68771038,0287.68771038,0287.68771038,0287.68771038,0287.68771038,0287.68771038,028710212,03832,038 <td></td> <td></td> <td></td> <td></td> <td></td> <td></td> <td>27 JUN 2024 - 27 JUN 2024</td> <td>CTOS</td> <td>ABRDN HOLDINGS LIMITED [SSH]</td> <td>1,226</td> <td>295,338</td> <td>12.785</td>							27 JUN 2024 - 27 JUN 2024	CTOS	ABRDN HOLDINGS LIMITED [SSH]	1,226	295,338	12.785	
03 JUL 2024 $-0.1$ JUL 2024CBPZEC APITAL SON BHD [SSH]17136.027.6877.6877.08	03 JUL 2024 - 04 JUL 2024				198,105								
01 JUL 2024 $-02 JUL 2024$ CBPDATUK LIM CHAI BENG [DIR/CEO]322197.9342.34 <th< td=""><td>03 JUL 2024 - 04 JUL 2024</td><td>CBIP</td><td>ZEE CAPITAL SDN BHD [SSH]</td><td>171</td><td>36,028</td><td>7.687</td><td></td><td></td><td></td><td></td><td></td><td></td></th<>	03 JUL 2024 - 04 JUL 2024	CBIP	ZEE CAPITAL SDN BHD [SSH]	171	36,028	7.687							
01 JUL 2024 $\cdot$ 02 JUL 2024CBPDATUR LIM CHAI BENG [SSH]322197.9342.34137.9342.34137.9342.34137.93137.9342.34137.93137.9342.34137.93137.9	01 JUL 2024 - 02 JUL 2024	CBIP	DATUK LIM CHAI BENG [DIR/CEO]	322	197,934	42.234							
0 + 1 + 1 + 1 + 1 + 1 + 1 + 1 + 1 + 1 +	01 JUL 2024 - 02 JUL 2024	CBIP	DATUK LIM CHAI BENG [SSH]	322	197,934	42.234	26 JUN 2024 - 26 JUN 2024		EMPLOYEES PROVIDENT FUND BOARD [SSH]				
27 JUN 2024 $2$							01 JUL 2024 - 01 JUL 2024	CVIEW	PUAN SADIAH BINTI SULEIMAN [SSH]	-50	9,650	9.65	
$ \begin{array}{c c c c c c c c c c c c c c c c c c c $							02 JUL 2024 - 02 JUL 2024	D&O	EMPLOYEES PROVIDENT FUND BOARD [SSH]	140	94,705	7.641	
27 JUN 2024 - 28 JUN 2024       CBP       CBP       DATUK LIM CHAI BENG [SSH]       278       197,612       42.165							01 JUL 2024 - 01 JUL 2024	D&O	EMPLOYEES PROVIDENT FUND BOARD [SSH]	107	94,694	7.64	
27 JUN 2024 - 28 JUN 2024       CBIP       ZEE CAPITAL SON BHD [SSH]       278       35,535       7.582       4       6 <t< td=""><td></td><td></td><td></td><td></td><td></td><td></td><td></td><td></td><td></td><td>128</td><td></td><td>7.631</td></t<>										128		7.631	
04 JUL 2024 - 04 JUL 2024 - 04 JUL 2024 CCK PUAN SRI DATIN WONG BAK HEE [SSH] 100 244,285 39.345 04 JUL 2024 - 04	27 JUN 2024 - 28 JUN 2024	CBIP	ZEE CAPITAL SDN BHD [SSH]	278	35,535	7.582							
	04 JUL 2024 - 04 JUL 2024	ССК	PUAN SRI DATIN WONG BAK HEE [SSH]	100	244,285	39.345							
	04 JUL 2024 - 04 JUL 2024	ССК	TAN SRI DATUK TIONG SU KOUK [DIR/CEO]	100	275,157	44.317	04 JUL 2024 - 04 JUL 2024	DIALOG		1,000	018,238	10.90	

Disclaimer: The Information in Insider Activity is extracted from www.shareinvestor.com/fundamental/insider trades. The information on this page is provided as a service to readers. It does not constitute financial advice and/or any investment recommendations. We assume no liability for damages resulting from or arising out of the use of such information. Whilst every effort is made to ensure accuracy, the information presented is not the official record of shareholder filings. Readers are advised to read the original filings on the Bursa Malaysia website at www.bursamalaysia.com







StromWatch Asia Tele :+65.9817.3378 Email : II.stromasia@gmail.com <u>WWW.STROMWATCH.SWISS</u>



FRIDAY JULY 12 2024 Invest | 44

Ffective Change Date         Stock Summer         Buger/ Seller Name [Classification]         Bough /s Loa         Number /s Summer         Ffective Change Date         Stock Summer         Stock Summer         Buger/ Seller Name [Classification]           101 U2024 01 U2024         0 Alo         MPLOYES PROVIDENT FUND BOARD [SM]         03         103         102         101 U2024 01 U10202         0Alo         MPLOYES PROVIDENT FUND BOARD [SM]         03         103         102         101 U2024 01 U10202         0Alo         MPLOYES PROVIDENT FUND BOARD [SM]         03         103         102         101 U2024 01 U10202         0RENV         MRTAMA FOR KEONG [SM]         0         102         101 U2024 01 U10202         0RENV         MRTAMA FOR KEONG [SM]         0         102         101 U2024 01 U10202         0RENV         MRTAMA FOR KEONG [SM]         0         102         101 U2024 01 U10202         0RENV         MRTAMA FOR KEONG [SM]         0         102         101 U2024 01 U10202         0RENV         MRTAMA FOR KEONG [SM]         0         102         101 U2024 01 U10202         0RENV         MRTAMA FOR KEONG [SM]         0         102         101 U2024 01 U10202         0RENV         MRTAMA FOR KEONG [SM]         0         102         101 U2024 01 U10202         0RENV         MRTAMA FOR KEONG [SM]         0         101 U2024 01 U10202         0RENV         M	Total	No. of S After Trad Total 300	
InterferenceNameBeyon beneficitationTotalTotalNameBeyon beneficitation02 JUL 2024 02 JUL 2024DIALOGEMPLOYEES PROVIDENT FUND BOARD [SSH]633918,07916.2701 JUL 2024 01 JUL 2024GOHUBPUAN ALWIZAH AL-YAFII BINTI AHMA01 JUL 2024 01 JUL 2024DIALOGEMPLOYEES PROVIDENT FUND BOARD [SSH]250917,44616.2602 JUL 2024 02 JUL 2024GREENYBMR THAM FOO KEONG [DIR/CEO]27 JUN 2024 - 27 JUN 2024DIALOGEMPLOYEES PROVIDENT FUND BOARD [SSH]60917,19616.2502 JUL 2024 02 JUL 2024GREENYBMR THAM FOO KEONG [DIR/CEO]02 JUL 2024 - 02 JUL 2024DPHARMAEMPLOYEES PROVIDENT FUND BOARD [SSH]16583,5628.68702 JUL 2024 02 JUL 2024GREENYBMR THAM FOO KEONG [DIR/CEO]01 JUL 2024 - 01 JUL 2024DPHARMAEMPLOYEES PROVIDENT FUND BOARD [SSH]16683,7278.70401 JUL 2024 01 JUL 2024GREENYBMR THAM FOO CHOON [DIR/CEO]02 JUL 2024 - 02 JUL 2024DPHARMAEMPLOYEES PROVIDENT FUND BOARD [SSH]10083,8968.72101 JUL 2024 01 JUL 2024GREENYBMR THAM FOO CHOON [SSH]26 JUN 2024 - 26 JUN 2024DPHARMAEMPLOYEES PROVIDENT FUND BOARD [SSH]13684,1608.74926 JUN 2024 - 26 JUN 2024GREENYBMR THAM FOO KEONG [SH]26 JUN 2024 - 26 JUN 2024DPHARMAEMPLOYEES PROVIDENT FUND BOARD [SSH]13684,1608.74926 JUN 2024 - 26 JUN 2024GREENYBMR THAM FOO KEONG [SH]26 JUN 2024 - 26 JUN 2024DPHARMAEMPLOYEES PROVIDEN	Total           AD KAMAL [DIR/         300           -56         -56	Total 300	% Held
01JUL 2024 - 01JUL Q02DIALOGEMPLOYEES PROVIDENT FUND BOARD [SSH]250917,4616.269292 JUL 2024 - 02 JUL 2024GEENTBMR THAM FOO KEONG [DIR/CEO]27JUN 2024 - 27 JUN 2024DIALOGEMPLOYEES PROVIDENT FUND BOARD [SSH]60917,19616.2502 JUL 2024 - 02 JUL 2024GREENYBMR THAM FOO KEONG [SR]02JUL 2024 - 02 JUL 2024DPHARMAEMPLOYEES PROVIDENT FUND BOARD [SSH]140917,13616.2502 JUL 2024 - 02 JUL 2024GREENYBMR THAM FOO KEONG [SR]01JUL 2024 - 01 JUL 2024DPHARMAEMPLOYEES PROVIDENT FUND BOARD [SSH]16983,7278.70401 JUL 2024 - 01 JUL 2024GREENYBMR THAM FOO CHOON [DIR/CEO]02JUL 2024 - 02 JUL 2024DPHARMAEMPLOYEES PROVIDENT FUND BOARD [SSH]10083,8968.72101 JUL 2024 - 01 JUL 2024GREENYBMR THAM FOO CHOON [DIR/CEO]02JUL 2024 - 02 JUL 2024DPHARMAEMPLOYEES PROVIDENT FUND BOARD [SSH]36483,7968.71126 JUN 2024 - 26 JUN 2024GREENYBMR THAM FOO KEONG [DIR/CEO]02JUL 2024 - 02 JUL 2024DPHARMAEMPLOYEES PROVIDENT FUND BOARD [SSH]-36483,7968.71126 JUN 2024 - 26 JUN 2024GREENYBMR THAM FOO KEONG [DIR/CEO]02JUL 2024 - 02 JUL 2024DPHARMAEMPLOYEES PROVIDENT FUND BOARD [SSH]-36483,7968.71126 JUN 2024 - 26 JUN 2024GREENYBMR THAM FOO KEONG [SH]02JUL 2024 - 02 JUL 2024DPHARMAEMPLOYEES PROVIDENT FUND BOARD [SSH]-364 <td< td=""><td>-56</td><td></td><td>0.075</td></td<>	-56		0.075
01 JUL 2024 01 JUL 2024DIAL OGEMPLOYEES PROVIDENT FUND BOARD [SSH]250917,4616.2627 JUN 2024 - 27 JUN 2024DIAL OGEMPLOYEES PROVIDENT FUND BOARD [SSH]60917,19616.2502 JUL 2024 - 02 JUL 2024GREENYBMR THAM FOO KEONG [DIR/CE0]26 JUN 2024 - 02 JUL 2024DPHARMAEMPLOYEES PROVIDENT FUND BOARD [SSH]140917,13616.2502 JUL 2024 - 02 JUL 2024GREENYBMR THAM FOO KEONG [DIR/CE0]02 JUL 2024 - 02 JUL 2024DPHARMAEMPLOYEES PROVIDENT FUND BOARD [SSH]-16583,5628.68701 JUL 2024 - 01 JUL 2024GREENYBMR THAM FOO KEONG [DIR/CE0]10 JUL 2024 - 01 JUL 2024DPHARMAEMPLOYEES PROVIDENT FUND BOARD [SSH]-16983,7278.70401 JUL 2024 - 01 JUL 2024GREENYBMR THAM FOO KEONG [DIR/CE0]28 JUN 2024 - 27 JUN 2024DPHARMAEMPLOYEES PROVIDENT FUND BOARD [SSH]-16983,7648.71401 JUL 2024 - 01 JUL 2024GREENYBMR THAM FOO KEONG [DIR/CE0]27 JUN 2024 - 27 JUN 2024DPHARMAEMPLOYEES PROVIDENT FUND BOARD [SSH]-36483,7648.711-26 JUN 2024 - 26 JUN 2024GREENYBMR THAM FOO KEONG [DIR/CE0]26 JUN 2024 - 26 JUN 2024DPHARMAEMPLOYEES PROVIDENT FUND BOARD [SSH]-3648.716-26 JUN 2024 - 26 JUN 2024GREENYBMR THAM FOO KEONG [SSH]20 JUL 2024 - 02 JUL 2024DPHARMAEMPLOYEES PROVIDENT FUND BOARD [SSH]-3648.716-26 JUN 2024 - 26 JUN 2024GREENYBMR THAM FOO KEONG [SSH]20 JUL 2024 - 02 JUL 2024DPHARMAEMPLOYEES PROVIDE	-56		0.073
26 JUN 2024 - 26 JUN 2024DIALOGEMPLOYEES PROVIDENT FUND BOARD [SSH]10917,13616.2502 JUL 2024 - 02 JUL 2024GREENYBMR THAM FOO KEONG [SSH]10 JUL 2024 - 02 JUL 2024DPHARMAEMPLOYEES PROVIDENT FUND BOARD [SSH]-16583,5628.68701 JUL 2024 - 02 JUL 2024GREENYBMR THAM FOO KEONG [SSH]10 JUL 2024 - 01 JUL 2024DPHARMAEMPLOYEES PROVIDENT FUND BOARD [SSH]-16983,7628.70401 JUL 2024 - 01 JUL 2024GREENYBMR THAM FOO CHOON [DIR/CEO]27 JUN 2024 - 27 JUN 2024DPHARMAEMPLOYEES PROVIDENT FUND BOARD [SSH]-16683,7648.714-01 JUL 2024 - 01 JUL 2024GREENYBMR THAM FOO CHOON [DIR/CEO]27 JUN 2024 - 26 JUN 2024DPHARMAEMPLOYEES PROVIDENT FUND BOARD [SSH]-3648.7968.714-01 JUL 2024 - 01 JUL 2024GREENYBMR THAM FOO KEONG [DIR/CEO]26 JUN 2024 - 26 JUN 2024DPHARMAEMPLOYEES PROVIDENT FUND BOARD [SSH]-3648.7968.714-01 JUL 2024 - 01 JUL 2024GREENYBMR THAM FOO KEONG [DIR/CEO]20 JUL 2024 - 02 JUL 2024DPHARMAEMPLOYEES PROVIDENT FUND BOARD [SSH]-3648.7968.714-01 JUL 2024 - 01 JUL 2024GREENYBMR THAM FOO KEONG [SH]20 JUL 2024 - 02 JUL 2024DPHARMAEMPLOYEES PROVIDENT FUND BOARD [SSH]-3648.7968.714-01 JUL 2024 - 01 JUL 2024GREENYBMR THAM FOO KEONG [SH]20 JUL 2024 - 02 JUL 2024DPHARMAEMPLOYEES PROVIDENT FUND BOARD [SSH]-3168.41608.749-01 JUL 2024 - 01 JUL 2024GREENYBMR TH		309,842	57.135
02 JUL 2024 · 02 JUL 2024DPHARMAEMPLOYEES PROVIDENT FUND BOARD [SSH]-16583,5628.68702 JUL 2024 · 02 JUL 2024GREENYBMR THAM KIN-ON [DIR/CEO]01 JUL 2024 · 01 JUL 2024 · 01 JUL 2024DPHARMAEMPLOYEES PROVIDENT FUND BOARD [SSH]-16983,7278.70410 JUL 2024 · 01 JUL 2024GREENYBMR THAM KIN-ON [DIR/CEO]28 JUN 2024 · 28 JUN 2024 · 28 JUN 2024DPHARMAEMPLOYEES PROVIDENT FUND BOARD [SSH]10083,8968.72110 JUL 2024 · 01 JUL 2024GREENYBMR THAM FOO CHOON [DIR/CEO]27 JUN 2024 · 26 JUN 2024 · 26 JUN 2024DPHARMAEMPLOYEES PROVIDENT FUND BOARD [SSH]-36483,7968.71420 JUL 2024 · 01 JUL 2024GREENYBMR THAM FOO CHOON [SH]26 JUN 2024 · 26 JUN 2024 · 26 JUN 2024DPHARMAEMPLOYEES PROVIDENT FUND BOARD [SSH]-36484,1608.79426 JUN 2024 · 26 JUN 2024GREENYBMR THAM FOO KEONG [BIR/CEO]20 JUL 2024 · 02 JUL 2024DPHARMAEMPLOYEES PROVIDENT FUND BOARD [SSH]-36484,1608.79426 JUN 2024 · 26 JUN 2024GREENYBMR THAM FOO KEONG [SH]20 JUL 2024 · 02 JUL 2024DPSEDMUND SOW YONG MING [SSH]3,17395,81544.61320 JUL 2024 · 02 JUL 2024GUEMR THAM KIN-ON [DIR/CEO]20 JUL 2024 · 02 JUL 2024DPSEDWARD SOW YUEN SENG [DIR/CEO]3,17395,81544.61320 JUL 2024 · 02 JUL 2024GUEGUE20 JUL 2024 · 02 JUL 2024DPSEDWARD SOW YUEN SENG [DIR/CEO]3,17395,81544.61344.61344.61344.613 <td>-56</td> <td>309,842</td> <td>57.135</td>	-56	309,842	57.135
O1 JUL 2024 - 01 JUL 2024         DPH ARMA         EMPLOYEES PROVIDENT FUND BOARD [SSH]         -169         83,727         8.704           28 JUN 2024 - 28 JUN 2024         DPH ARMA         EMPLOYEES PROVIDENT FUND BOARD [SSH]         100         83,896         8.721         01 JUL 2024 - 01 JUL 2024         GREENYB         MR THAM FOO CHOON [SSH]           27 JUN 2024 - 27 JUN 2024         DPH ARMA         EMPLOYEES PROVIDENT FUND BOARD [SSH]         -364         83,760         8.711         26 JUN 2024 - 26 JUN 2024         GREENYB         MR THAM FOO CHOON [SSH]           26 JUN 2024 - 26 JUN 2024         DPH ARMA         EMPLOYEES PROVIDENT FUND BOARD [SSH]         -136         84,160         8.749         26 JUN 2024 - 26 JUN 2024         GREENYB         MR THAM FOO CHOON [SSH]           02 JUL 2024 - 02 JUL 2024         DPS         EDMUND SOW YORG MING [SSH]         3,173         95,815         44.613         26 JUN 2024 - 26 JUN 2024         GREENYB         MR THAM FOO CHOON [SSH]           02 JUL 2024 - 02 JUL 2024         DPS         EDMUND SOW YORG MING [SSH]         3,173         95,815         44.613         26 JUN 2024 - 26 JUN 2024         GREENYB         MR THAM KIN-ON [DIP/CEO]           02 JUL 2024 - 02 JUL 2024         DPS         EDWARD SOW YUEN SENG [DIP/CEO]         3,173         95,815         44.613         21 JU 2024 - 02 JUL 2024         GH	5 000	23,003	4.242
28 JUN 2024 - 28 JUN 2024         DPH ARMA         EMPLOYEES PROVIDENT FUND BOARD [SSH]         100         83,896         8.721           27 JUN 2024 - 27 JUN 2024         DPH ARMA         EMPLOYEES PROVIDENT FUND BOARD [SSH]         -364         83,796         8.711         -26 JUN 2024 - 26 JUN 2024 - 26 JUN 2024         GREENYB         MR THAM FOO KEONG [DIR/CEO]           26 JUN 2024 - 20 JUL 2024         DPH ARMA         EMPLOYEES PROVIDENT FUND BOARD [SSH]         -136         84,160         8.749         -26 JUN 2024 - 26 JUN 2024         GREENYB         MR THAM FOO KEONG [SSH]           02 JUL 2024 - 02 JUL 2024         DPS         EDMUND SOW YONG MING [SSH]         3,173         95,815         44.613         -02 JUL 2024 - 02 JUL 2024         GHE         MR THAM FION KEONG [SRH]         -02 JUL 2024 - 02 JUL 2024         GHE         MR THAM FION KEONG [SRH]           02 JUL 2024 - 02 JUL 2024         DPS         EDMUND SOW YONG MING [SSH]         3,173         95,815         44.613         -02 JUL 2024 - 02 JUL 2024         GHE         MR THAM FION KEONG [SRH]	-5,000	251,949 251,949	46.46
26 JUN 2024 - 26 JUN 2024         DPHARMA         EMPLOYEES PROVIDENT FUND BOARD [SSH]         -136         84,160         8.749         26 JUN 2024 - 26 JUN 2024         GREENYB         MR THAM FOO KEONG [SSH]           02 JUL 2024 - 02 JUL 2024         DPS         EDMUND SOW YONG MING [SSH]         3,173         95,815         44.613         20 JUL 2024 - 02 JUL 2024         GREENYB         MR THAM KIN-ON [DIR/CEO]           02 JUL 2024 - 02 JUL 2024         DPS         EDWARD SOW YUEN SENG [DIR/CEO]         3,173         95,815         44.613         20 JUL 2024 - 02 JUL 2024         GUH         DATUK SERI KENNETH HING BAK TER	-351	309,898	57.146
O2 JUL 2024 - 02 JUL 2024         DPS         EDMUND SOW YONG MING [SSH]         3,173         95,815         44.613         26 JUL 2024 - 02 JUL 2024         GREENYB         MR THAM KIN-ON [DIR/CEO]           02 JUL 2024 - 02 JUL 2024         DPS         EDWARD SOW YUEN SENG [DIR/CEO]         3,173         95,815         44.613         02 JUL 2024 - 02 JUL 2024         GUH         DATUK SERI KENNETH HYNG BAK TER	-351	309,898	57.146
02 JUL 2024 · 02 JUL 2024 · 02 JUL 2024 DPS EDWARD SOW YUEN SENG [DIR/CEO] 3,173 95,815 44.613	-351	23,059	4.252
28 JUN 2024 - 28 JUN 2024 GUH DATUK SERI KENNETH H'NG BAK TEE	· · · · ·	7,959 7,779	2.822
02 JUL 2024 · 02 JUL 2024 · 02 JUL 2024 · 04	-54,250	54,000	6.906
02 JUL 2024 - 02 JUL 2024         DPS         EUGENE SOW CHUAN SHENG [DIR/CEO]         3,173         95,815         44.613           02 JUL 2024 - 02 JUL 2024         DPS         EUGENE SOW CHUAN SHENG [SSH]         3,173         95,815         44.613         03 JUL 2024 - 03 JUL 2024         DATO' DIONG TAK CHONG @ TIONG TAK           02 JUL 2024 - 02 JUL 2024         DPS         EUGENE SOW CHUAN SHENG [SSH]         3,173         95,815         44.613         03 JUL 2024 - 03 JUL 2024         DATO' DIONG TAK CHONG @ TIONG TAK	TAK CHONG 2,200	22,547	4.11
O2 JUL 2024 - 02 JUL 2024         DPS         MISS EMILY SOW MEI CHET [SSH]         3,173         95,815         44.613         03 JUL 2024 - 03 JUL 2024         HCK-WA         DATO' DIONG TAK CHONG @ TIONG TAK	TAK CHONG 2,200	37,555	44.242
02 JUL 2024 - 02 JUL 2024         DPS         MR EDWARD SOW YUEN SENG [SSH]         3,173         95,815         44.613         02 JUL 2024 - 02 JUL 2024         HEGROUP         IR DR NG KOK CHIANG [DIR/CEO]	-50	100	0.023
02 JU 2024 02 JUL 2024 J		150	0.034
02 JUL 2024 - 02 JUL 2024         DPS         PUAN SRI CHU KIM GUEK [DIR/CEO]         3,173         95,857         44.633         OT GOL 2024 - 02 JUL 2024         HEXCAP         DATIN SRI M. SARASWATHY A/P MAN           02 JUL 2024 - 02 JUL 2024         DPS         PUAN SRI CHU KIM GUEK [SSH]         3,173         95,857         44.633         02 JUL 2024 - 02 JUL 2024         HEXCAP         DATIN SRI M. SARASWATHY A/P MAN	NIKUM [SSH] -10,000	52,942	11.845
02 JUL 2024 - 02	J.C. RAMALU -10,000	52,942	11.845
02 JUL 2024 - 02 JUL 2024         DPS         TAN SRI (DR) SOW CHIN CHUAN [SSH]         3,173         95,857         44.632         04 JUL 2024 - 04 JUL 2024         HEXTECH         DATO ONG CHOO MENG [DIR/CEO]	-2,775	1,305,894	63.442
01 JUL 2024 - 01 JUL 2024         DSONIC         DATIN POPI RIANDANI BINTI DODY MUCHTAR [SSH]         1,500         223,121         7.519         04 JUL 2024 - 04 JUL 2024         HEXTECH         DATO' ONG CHOO MENG [SSH]           04 JUL 2024 - 04 JUL 2024         E&O         KUMPULAN WANG PERSARAAN (DIPERBADANKAN)         800         113.082         5.445         02 JUL 2024 - 04 JUL 2024         HEXTECH         DATO' ONG CHOO MENG [SSH]	-2,775	1,305,894	63.442
		92,545	11.588
03 JUL 2024 - 03 JUL 2024         E&O         KUMPULAN WANG PERSARAAN (DIPERBADANKAN) [SSH]         800         112,282         5.406         02 JUL 2024 - 02 JUL 2024         HLBANK         EMPLOYEES PROVIDENT FUND BOAR		208,059 207,430	9.971 9.941
02 JUL 2024 · 02		207,317	9.936
02 JUL 2024 - 02 JUL 2024 ECONBHD EMPLOYEES PROVIDENT FUND BOARD [SSH] -400 104,354 7.362 - 27 JUN 2024 - 27 JUN 202		206,783	9.91
27 JUN 2024 - 27 JUN 2024 ECONBHD EMPLOYEES PROVIDENT FUND BOARD [SSH] -200 104,754 7.39 26 JUN 2024 - 26 JUN 2024 - 06 JUN 2024 - 06 JUN 2024 - 07 JUN 2024		206,146	9.879
02 JUL 2024 - 04 JUL 2024         ECOWLD- WB         LIEW TIAN XIONG [DIR/CEO]         3,300         47,845         8.186         28 JUN 2024 - 01 JUL 2024         IBHD         TAN SRI LIM KIM HONG [DIR/CEO]	138	1,399,007 1,399,007	75.325 75.325
28 JUN 2024 - 01 JUL 2024    ECOWLD- MR LIEW TIAN XIONG [DIR/CEO] 1,389 44,545 7.621 01 JUL 2024 - 01 JUL 2024 - 01 JUL 2024    IFCAMSC IFCA SOFTWARE (ASIA) SDN BHD [SS	SH] -10,000	198,605	32.816
WB         WB         Image: Constraint of the second secon	-45	42	0.007
01 JUL 2024 - 01	-10,000	219,546 219,546	36.277 36.277
03 JUL 2024 - 03 JUL 2024         EMETALL         DATIN TAN PAK SAY [SSH]         92         125,178         45.193         01 JUL 2024 - 01 JUL 2024         IFCAMSC         MR YONG KEANG CHEUN [SSH]	-10,000	219,546	36.277
03 JUL 2024 - 03 JUL 2024         EMETALL         DATO' GOH CHENG HUAT [DIR/CEO]         92         125,178         45.193         01 JUL 2024 - 01 JUL 2024         IFCAMSC         MR YONG KIAN KEONG [SSH]           03 JUL 2024 - 03 JUL 2024         EMETALL         DATO' GOH CHENG HUAT [SSH]         92         125,178         45.193         01 JUL 2024 - 01 JUL 2024         IFCAMSC         MR YONG KIAN KEONG [SSH]	-10,000	219,546	36.277
01 JUL 2024 - 02 JUL 2024 EMETALL DATIN TAN PAK SAY [SSH] 2.087 125.087 45.16 03 JUL 2024 - 03 JUL 2		668,170	50.005
01 JUL 2024 - 02 JUL 2024         EMETALL         DATO' GOH CHENG HUAT [DIR/CEO]         2,087         125,087         45.16         04 JUL 2024 - 04 JUL 2024         IGBREIT         KUMPULAN WANG PERSARAAN (DEP [SSH]	PERBADANKAN) -509	246,338	6.826
01 JUL 2024 - 02 JUL 2024 EMETALL DATO' GOH CHENG HUAT [SSH] 2,087 125,087 45.16 [SSH] 27 JUN 2024 - 27 JUN 2024 IGBREIT EMPLOYEES PROVIDENT FUND BOAR	RD ("EPF BOARD") -2,292	410,328	11.369
28 JUN 2024 - 28 JUN 2024         EMETALL         DATIN TAN PAK SAY [SSH]         370         122,999         44.406         26 JUN 2024 - 26 JUN 2024         IGBREIT         EMPLOYEES PROVIDENT FUND BOAR	RD ("EPF BOARD") -176	412,620	11.432
28 JUN 2024 - 28 JUN 2024         EMETALL         DATO GOH CHENG HUAT [DIR/CEO]         370         122,999         44.406         02 JUL 2024 - 02 JUL 2024         IHH         EMPLOYEES PROVIDENT FUND BOAR           28 JUN 2024 - 28 JUN 2024         EMETALL         DATO' GOH CHENG HUAT [SSH]         370         122,999         44.406         02 JUL 2024 - 02 JUL 2024         IHH         EMPLOYEES PROVIDENT FUND BOAR	RD [SSH] 2,258	991,724	11.261
O3 JUL 2024 - 03 JUL 2024         EVD         DATUK WONG SAK KUAN [SSH]         26,483         52,967         12.08         O1 JUL 2024 - 01 JUL 2024         IHH         EMPLOYEES PROVIDENT FUND BOAR		989,466	11.235
03 JUL 2024 - 03 JUL 2024         EVD         IR GAN WEE PENG [SSH]         -40,933         42,733         9.849         28 JUN 2024 - 28 JUN 2024         IHH         EMPLOYEES PROVIDENT FUND BOAR	RD [SSH] -3,175	989,909	11.24
03 JUL 2024 - 03 JUL 2024         EVD-PA         DATUK WONG SAK KUAN [DIR/CEO]         69,317         615,300         25.106         27 JUN 2024 - 27 JUN 2024         IHH         EMPLOYEES PROVIDENT FUND BOAR           02 JUL 2024 - 02 JUL 2024         F&N         EMPLOYEES PROVIDENT FUND BOARD [SSH]         -11         41,769         11.388         26.JUN 2024 - 02.JUL 2024         IHH         EMPLOYEES PROVIDENT FUND BOARD [SSH]		992,877	11.274
02 JUL 2024 - 02 JUL 2024         F&N         EMPLOYEES PROVIDENT FUND BOARD [SSH]         -11         41,769         11.388         26 JUN 2024 - 26 JUN 2024         IHH         EMPLOYEES PROVIDENT FUND BOARD [SSH]           01 JUL 2024 - 01 JUL 2024         F&N         EMPLOYEES PROVIDENT FUND BOARD [SSH]         -0.2         41,779         11.391         02 JUL 2024 - 02 JUL 2024         IJM         EMPLOYEES PROVIDENT FUND BOARD [SSH]		992,951 567,724	11.275 16.192
28 JUN 2024 - 28 JUN 2024   F&N EMPLOYEES PROVIDENT FUND BOARD [SSH] 45 41,779 11.391 03 JUL 2024 -		340,787	9.72
27 JUN 2024 - 27 JUN 2024 - 4 JUN 2024 - 6 JUN 2024 - 0 J	RD [SSH] -4,234	567,496	16.186
26 JUN 2024 - 26 JUN 2024 - 98 EMPLOYEES PROVIDENT FUND BOARD (SSH) 59 41,853 11.411		340,323	9.706
04 JUL 2024 - 04 JUL 2024         FAREAST         DATO'SRI KAMARUDDIN MOHAMMED [DIR/CEO]         R7         16,667         2.807         28 JUN 2024 - 28 JUN 2024         IJM         EMPLOYEES PROVIDENT FUND BOAR	RD [SSH] -2,127	571730	16.306
03 JUL 2024 - 03 JUL 2024       FAREAST       DATO' SRI KAMARUDDIN MOHAMMED [DIR/CEO]       20       16,580       2.792       27 JUN 2024 - 27 JUN 2024       IJM       EMPLOYEES PROVIDENT FUND BOAR		573,857	16.367
02 JUL 2024 - 02 JUL 2024 FAREAST DATO' SRI KAMARUDDIN MOHAMMED [DIR/CEO] 800 16,560 2.654 28 JUN 2024 - 28 JUN 20	ERBADANKAN) -600	339,801	9.692
28 JUN 2024 - 28 JUN 2024         FFB         EMPLOYEES PROVIDENT FUND BOARD [SSH]         50         210,210         11.225         6         6         ISSH           27 JUN 2024 - 27 JUN 2024         FFB         EMPLOYEES PROVIDENT FUND BOARD [SSH]         133         210,154         11.225         26 JUN 2024 - 26 JUN 2024         IJM         EMPLOYEES PROVIDENT FUND BOARD [SSH]	RD [SSH] -1,011	576,251	16.435
27 50X 8024 - 27		355,841	9.426
Image: Non-State State St	:O] -500	519,053	13.751
28 JUN 2024 - 28 JUN 2024         FOCUSP         PERBADANAN NASIONAL BERHAD [SSH]         -431         42,830         9.271         03 JUL 2024 - 03 JUL 2024         INARI         DATO' SRI THONG KOK KHEE [SSH]	-500	519,053	13.751
27 JUN 2024 - 27 JUN 2024         FRONTKN         EMPLOYEES PROVIDENT FUND BOARD [SSH]         -58         175,216         11.136         03 JUL 2024 - 03 JUL 2024         INARI         INSAS BERHAD [SSH]           26 JUN 2024 - 26 JUN 2024 - 26 JUN 2024         FRONTKN         EMPLOYEES PROVIDENT FUND BOARD [SSH]         42         175,273         11.14         03 JUL 2024 - 03 JUL 2024         INARI         INSAS BERHAD [SSH]	-500	515,509	13.657
02 JUL 2024 02 JUL 2024 GAMUDA EMPLOYEES PROVIDENT FUND BOARD (EPF BOARD) 1,351 250,715 9.04 02 JUL 2024 JUL 20		351,481 356,742	9.311 9.451
01_UU 2024 - 01_UU 2024 GAMUDA EMPLOYEES PROVIDENT FUND ROARD (FPE BOARD) -1.537 249.364 8.99			
[SSH]		1,606	0.043
28 JUN 2024 - 28 JUN 2024 - 28 JUN 2024 - 01 JUL 2024 - 01		345,825 357,371	9.162 9.468
27 JUN 2024 - 28			9.17
26 JUN 2024 - 26 JUN 2024 GAMUDA EMPLOYEES PROVIDENT FUND BOARD (EPF BOARD) -2,503 248,694 8.97 01 UII 2024 -01 UII 2024 01 UII 202		346,105 356,644	9.17
02 302 2024 - 02 302 2024         GASMSIA         EMPLOYEES PROVIDENT FUND BOARD (SSH)         351         70,95         5.305         27 JUN 2024 - 27 JUN 2024         INARI         EMPLOYEES PROVIDENT FUND BOARD (SSH)           27 JUN 2024 - 27 JUN 2024 - 27 JUN 2024         GBAY         MR PETER LING EE KONG (DIR/CEO)         43         10,651         13.092         28 JUN 2024 - 28 JUN 2024 - 28 JUN 2024         INARI         KUMPULAN WANG PERSARAAN (DIPE		343,040 356,501	9.089 9.445
27 JUN 2024 - 27 JUN 2024 - 60 [SSH] 43 10,651 13.092 [SSH] [SSH] 5.00 [SSH]			
03 JUL 2024 - 03 JUL 2024 GDB MR ALEXANDER LO TZONE LEONG [DIR/CEO] -1,000 49,525 19.81 [27 JUN 2024 - 27 JUN 2024 27 JUN 2024 [INARI] KUMPULAN WANG PERSARAAN (DIPE	PERBADANKAN) 488	356,392	9.442
28 JUN 2024 - 28 JUN 2024         GENETEC         EMPLOYEES PROVIDENT FUND BOARD [SSH]         -800         52,368         6.743         26 JUN 2024 - 28 JUN 2024         INARI         DATO' WONG GIAN KUI [DIR/CEO]           01 JUL 2024 - 01 JUL 2024         GENP         EMPLOYEES PROVIDENT FUND BOARD [SSH]         44         117,495         13.096	-200	176	0.005
01302 222 * 01302 222 *         010 * 010 222 * 01302 222 *         010 * 010 200 * 010 200 *         010 * 010 200 *         010 * 010 200 *         010 * 010 200 *         010 * 010 200 *         010 * 010 200 *         010 * 010 200 *         010 * 010 200 *         010 * 010 200 *         010 * 010 200 *         010 * 010 200 *         010 * <th0 *<="" th="">         010</th0>	AD KAMAL [DIR/ -10	35	0.01
27 JUN 2024 - 27 JUN 2024         GENP         EMPLOYEES PROVIDENT FUND BOARD [SSH]         14         117,359         13.081         02 JUL 2024 - 02 JUL 2024         IOICORP         EMPLOYEES PROVIDENT FUND BOARD [SSH]		794,678	12.81
04 JUL 2024 · 04 JUL 2024         GHLSYS         NTT DATA JAPAN CORPORATION [SSH]         44,12         1,058,316         92.713         28 JUN 2024 · 28 JUN 2024         IOICORP         EMPLOYEES PROVIDENT FUND BOAR		791,678	12.761
01 JUL 2024 - 03 JUL 2024         GHLSYS         NTT DATA JAPAN CORPORATION [SSH]         72,084         1,014,204         88.848         27 JUN 2024 - 27 JUN 2024         IOICORP         EMPLOYEES PROVIDENT FUND BOAR           28 JUN 2024 - 28 JUN 2024 - 28 JUN 2024         GHLSYS         NTT DATA JAPAN CORPORATION [SSH]         2,955         942,120         82.534         26 JUN 2024 - 27 JUN 2024 - 20 JUN 2024         IOICORP         EMPLOYEES PROVIDENT FUND BOAR		790,827 790,504	12.748 12.742
22 500 2024         26 500 2024         26 500 2024         26 500 2024         26 500 2024         20 500 2024		388,190	7.05
01 JUL 2024 - 01	RD [SSH] 3,000	385,189	6.996
01 JUL 2024 - 01 JUL 2024         GOHUB         MISS POH ZUAN YIN [DIR/CEO]         300         300         0.075         28 JUN 2024 - 28 JUN 2024         IOIPG         EMPLOYEES PROVIDENT FUND BOAR           01 JUL 2024 - 01 JUL 2024         0.015         0.075         28 JUN 2024 - 28 JUN 2024         IOIPG         EMPLOYEES PROVIDENT FUND BOAR		382,189	6.941
01 JUL 2024 - 01 JUL 2024         GOHUB         MR LEE YEW WENG [DIR/CEO]         300         300         0.075         27 JUN 2024 - 27 JUN 2024         IOIPG         EMPLOYEES PROVIDENT FUND BOAR           01 JUL 2024 - 01 JUL 2024         GOHUB         MR TAN CHERNG THONG [DIR/CEO]         57,418         227,120         56.78         26 JUN 2024 - 26 JUN 2024         IOIPG         EMPLOYEES PROVIDENT FUND BOAR		381,150 379,911	6.922 6.9
01 JUL 2024 - 01 JUL 2024         GOHUB         MR TAN CHERNG THONG [DIR/CE0]         57,418         227,120         56.78         22 JUN 2024 - 21 JUN 2024         IOIr G         Dark of LEG FIGURATION DURING           01 JUL 2024 - 01 JUL 2024         GOHUB         MR TAN CHERNG THONG [SSH]         57,418         227,120         56.78         27 JUN 2024 - 27 JUN 2024         ITRONIC         DATUK CHU BOON TIONG [DIR/CE0]	-6,119	1,926	0.9

Disclaimer: The Information in Insider Activity is extracted from www.shareinvestor.com/fundamental/insider trades. The information on this page is provided as a service to readers. It does not constitute financial advice and/or any investment recommendations. We assume no liability for damages resulting from or arising out of the use of such information. Whilst every effort is made to ensure accuracy, the information presented is not the official record of shareholder filings. Readers are advised to read the original filings on the Bursa Malaysia website at www.bursamalaysia.com

# FRIDAY JULY 12 2024 Invest | 45

Notice Period is 30th Jur	ne 2024 – 061	th July 2024				Notice Period is 30th Ju	ne 2024 – 06	th July 2024			
	Stock		Bought / (Sold) ['000]	No. of S			Stock		Bought / No. ( (Sold) ['000] After T		Shares
Effective Change Date	Name	Buyer/ Seller Name [Classification]	(Sold) [ 000] Total	After Trac Total	% Held	Effective Change Date	Name	Buyer/ Seller Name [Classification]	Total	Total	% Held
03 JUL 2024 - 04 JUL 2024	JTIASA	GENINE CHAIN LIMITED [SSH]	-1,382	61,102	6.312	02 JUL 2024 - 02 JUL 2024	MCLEAN	MR YEO HOCK HUAT [SSH]	-28,126	21,739	11.03
03 JUL 2024 - 04 JUL 2024	JTIASA	MR CHANG MENG [SSH]	-1,382	61,102	6.312	05 JUL 2024 - 05 JUL 2024	MENANG	MISS LIEW SOOK PIN [DIR/CEO]	6,129	93396	14.135
03 JUL 2024 - 04 JUL 2024	JTIASA	MR HO CHEUNG CHOI [SSH]	-1,382	61,102	6.312	05 JUL 2024 - 05 JUL 2024	MENANG	MISS LIEW SOOK PIN [SSH]	6,129	93396	14.135
01 JUL 2024 - 02 JUL 2024	JTIASA	GENINE CHAIN LIMITED [SSH]	-539	62,484	6.455	05 JUL 2024 - 05 JUL 2024	MENANG	MR TOH MAY FOOK [DIR/CEO]	6,000	118109	17.875
01 JUL 2024 - 02 JUL 2024 01 JUL 2024 - 02 JUL 2024	JTIASA JTIASA	MR CHANG MENG [SSH]	-539 -539	62,484 62,484	6.455 6.455	05 JUL 2024 - 05 JUL 2024	MENANG	MR TOH MAY FOOK [SSH]	6,000	118,109 57,009	17.875 8.628
02 JUL 2024 - 02 JUL 2024	KERJAYA	MR HO CHEUNG CHOI [SSH] EMPLOYEES PROVIDENT FUND BOARD [SSH]	-539	70,145	5.562	01 JUL 2024 - 01 JUL 2024	MENANG	TTYC HOLDINGS SDN. BHD. [SSH] MISS LIEW SOOK PIN [DIR/CEO]	10,000	87,267	15.156
01 JUL 2024 - 01 JUL 2024	KERJAYA	EMPLOYEES PROVIDENT FUND BOARD [SSH]	-48	70,317	5.576	01 JUL 2024 - 01 JUL 2024	MENANG	MISS LIEW SOOK PIN [SSH]	10,000	87,267	15.156
28 JUN 2024 - 28 JUN 2024	KERJAYA	EMPLOYEES PROVIDENT FUND BOARD [SSH]	21	70,365	5.58	01 JUL 2024 - 01 JUL 2024	MENANG	MR TOH MAY FOOK [DIR/CEO]	10,000	112,109	19.471
27 JUN 2024 - 27 JUN 2024	KERJAYA	EMPLOYEES PROVIDENT FUND BOARD [SSH]	341	70,344	5.578	01 JUL 2024 - 01 JUL 2024	MENANG	MR TOH MAY FOOK [SSH]	10,000	112,109	19.471
26 JUN 2024 - 26 JUN 2024	KERJAYA	EMPLOYEES PROVIDENT FUND BOARD [SSH]	47	70,003	5.551	01 JUL 2024 - 01 JUL 2024	MENANG	TTYC HOLDINGS SDN. BHD. [SSH]	10,000	51,009	8.859
01 JUL 2024 - 01 JUL 2024 28 JUN 2024 - 28 JUN 2024	KEYFIELD	PUAN HAIDA SHENNY BINTI HAZRI [DIR/CEO] MR CHAM TECK KUANG [DIR/CEO]	-15 165	150 135,682	0.02 20.049	28 JUN 2024 - 28 JUN 2024 04 JUL 2024 - 04 JUL 2024	MI	MR HENG KOK LIN [DIR/CEO] KUMPULAN WANG PERSARAAN (DIPERBADANKAN)	35	2,922 230,657	0.325
28 JUN 2024 - 28 JUN 2024	KGB	MR CHAM TECK KUANG [DIR/CEO]	165	135,682	20.049	04 JOL 2024 - 04 JOL 2024	MISC	(KWAP) [SSH]	-1,429	230,037	5.167
28 JUN 2024 - 28 JUN 2024	KGB	MR GAN HUNG KENG [DIR/CEO]	165	140,378	20.743	02 JUL 2024 - 02 JUL 2024	MISC	EMPLOYEES PROVIDENT FUND BOARD [SSH]	-327	543,060	12.166
28 JUN 2024 - 28 JUN 2024	KGB	MR GAN HUNG KENG [SSH]	165	140,378	20.743	03 JUL 2024 - 03 JUL 2024	MISC	KUMPULAN WANG PERSARAAN (DIPERBADANKAN) (KWAP) [SSH]	99	232,085	5.199
28 JUN 2024 - 28 JUN 2024	KGB	MR HU KEQIN [DIR/CEO]	165	135,682	20.049	01 JUL 2024 - 01 JUL 2024	MISC	EMPLOYEES PROVIDENT FUND BOARD [SSH]	-626	543,387	12.173
28 JUN 2024 - 28 JUN 2024	KGB	MR HU KEQIN [SSH]	165	135,682	20.049	28 JUN 2024 - 28 JUN 2024	MISC	EMPLOYEES PROVIDENT FUND BOARD [SSH]	714	544,012	12.187
28 JUN 2024 - 28 JUN 2024	KGB	MR ONG WENG LEONG [DIR/CEO] MR ONG WENG LEONG [SSH]	165 165	140,074	20.698	01 JUL 2024 - 01 JUL 2024	MISC	KUMPULAN WANG PERSARAAN (DIPERBADANKAN) (KWAP) [SSH]	10	231,987	5.197
28 JUN 2024 - 28 JUN 2024 28 JUN 2024 - 28 JUN 2024	KGB KGB	MR ONG WENG LEONG [SSH] MR SOH TONG HWA [DIR/CEO]	165	140,074 139,628	20.698 20.632	27 JUN 2024 - 27 JUN 2024	MISC	EMPLOYEES PROVIDENT FUND BOARD [SSH]	-87	543,299	12.171
28 JUN 2024 - 28 JUN 2024	KGB	MR SOH TONG HWA [SSH]	165	139,628	20.632	26 JUN 2024 - 26 JUN 2024	MISC	EMPLOYEES PROVIDENT FUND BOARD [SSH]	6,000	543,385	12.173
28 JUN 2024 - 28 JUN 2024	KGB	MR SOO YUIT WENG [DIR/CEO]	8	2,145	0.317	02 JUL 2024 - 02 JUL 2024	МКН	TAN SRI DATUK CHEN LOK LOI [DIR/CEO]	100	255,924	44.324
05 JUL 2024 - 05 JUL 2024	KGW	MADAM CHEOK HUI YEN [DIR/CEO]	-2,500	31,213	6.465	02 JUL 2024 - 02 JUL 2024	MKH	TAN SRI DATUK CHEN LOK LOI [SSH]	100	255924	44.324
05 JUL 2024 - 05 JUL 2024	KGW	MADAM CHEOK HUI YEN [SSH]	-2,500	31,213	6.465	04 JUL 2024 - 04 JUL 2024 28 JUN 2024 - 28 JUN 2024	MPI MRCB	MR MANUEL ZARAUZA BRANDULAS [DIR/CEO] LEMBAGA TABUNG HAJI [SSH]	-12	300 238960	0.151 5.349
27 JUN 2024 - 27 JUN 2024	KHIND	MADAM KOH GUAT KUAN [SSH]	663 663	3,558	8.464	02 JUL 2024 - 02 JUL 2024	MRDIY	EMPLOYEES PROVIDENT FUND BOARD [SSH]	4,040	624789	6.61
27 JUN 2024 - 27 JUN 2024 02 JUL 2024 - 02 JUL 2024	KHIND	MR CHENG PING KEAT [DIR/CEO] EMPLOYEES PROVIDENT FUND BOARD [SSH]	663 107	26,235 192,311	62.405 10.652	03 JUL 2024 - 04 JUL 2024	MRDIY	MR ONG CHU JIN ADRIAN [DIR/CEO]	-8,800	48722	0.515
02 JUL 2024 - 02 JUL 2024	KLCC	EMPLOYEES PROVIDENT FUND BOARD [SSH]	107	192,311	10.652	01 JUL 2024 - 01 JUL 2024	MRDIY	EMPLOYEES PROVIDENT FUND BOARD [SSH]	2,358	620749	6.568
01 JUL 2024 - 01 JUL 2024	KLCC	EMPLOYEES PROVIDENT FUND BOARD [SSH]	86	192,204	10.646	27 JUN 2024 - 27 JUN 2024	MRDIY	EMPLOYEES PROVIDENT FUND BOARD [SSH]	124	618391	6.543
01 JUL 2024 - 01 JUL 2024	KLCC	EMPLOYEES PROVIDENT FUND BOARD [SSH]	86	192,204	10.646	26 JUN 2024 - 26 JUN 2024	MRDIY	EMPLOYEES PROVIDENT FUND BOARD [SSH]	-3,072	618267 435437	6.541
27 JUN 2024 - 27 JUN 2024	KLCC	EMPLOYEES PROVIDENT FUND BOARD [SSH]	59	192,119	10.642	02 JUL 2024 - 03 JUL 2024 02 JUL 2024 - 03 JUL 2024	MSTGOLF MSTGOLF	ALL SPORTZ SDN BHD [SSH] MR LOW KOK POH [DIR/CEO]	1,000	435437	53.046
27 JUN 2024 - 27 JUN 2024	KLCC	EMPLOYEES PROVIDENT FUND BOARD [SSH]	59	192,119	10.642	02 JUL 2024 - 03 JUL 2024	MSTGOLF	MR LOW KOK POH [SSH]	1,000	465327	56.687
02 JUL 2024 - 02 JUL 2024 01 JUL 2024 - 01 JUL 2024	KLK KLK	EMPLOYEES PROVIDENT FUND BOARD [SSH] EMPLOYEES PROVIDENT FUND BOARD [SSH]	206 190	163,401 163,195	14.903 14.885	02 JUL 2024 - 03 JUL 2024	MSTGOLF	MR NG YAP SIO [DIR/CEO]	1,000	497704	60.632
28 JUN 2024 - 28 JUN 2024	KLK	EMPLOYEES PROVIDENT FUND BOARD [SSH]	194	162,693	14.839	02 JUL 2024 - 03 JUL 2024	MSTGOLF	MR NG YAP SIO [SSH]	1,000	497704	60.632
27 JUN 2024 - 27 JUN 2024	KLK	EMPLOYEES PROVIDENT FUND BOARD [SSH]	574	161,985	14.774	28 JUN 2024 - 28 JUN 2024	MYEG	KUMPULAN WANG PERSARAAN (DIPERBADANKAN) [SSH]	-2,025	425898	5.71
26 JUN 2024 - 26 JUN 2024	KLK	EMPLOYEES PROVIDENT FUND BOARD [SSH]	792	161,411	14.722	04 JUL 2024 - 04 JUL 2024	NATGATE	DATO' SERI WONG SIEW HAI [DIR/CEO]	-20	6010	0.29
28 JUN 2024 - 28 JUN 2024	KOSSAN	EMPLOYEES PROVIDENT FUND BOARD [SSH]	-32	140,565	5.509	02 JUL 2024 - 02 JUL 2024	NCT	DATO' SRI YAP NGAN CHOY [DIR/CEO]	110,625	945003	56.547
27 JUN 2024 - 27 JUN 2024	KOSSAN	EMPLOYEES PROVIDENT FUND BOARD [SSH]	-284	140,596	5.51	02 JUL 2024 - 02 JUL 2024	NCT	DATO' SRI YAP NGAN CHOY [SSH]	110,625	945003	56.547
26 JUN 2024 - 26 JUN 2024 02 JUL 2024 - 02 JUL 2024	KOSSAN LBS	EMPLOYEES PROVIDENT FUND BOARD [SSH] TAN SRI DATO' SRI IR. (DR.) LIM HOCK SAN JP [DIR/	-81 100	140,880 613,572	5.521 39.586	02 JUL 2024 - 03 JUL 2024	NCT	DATO' YAP FOOK CHOY [DIR/CEO]	110,663	924269	55.306
		CEO]		0.0,072		02 JUL 2024 - 03 JUL 2024 02 JUL 2024 - 02 JUL 2024	NCT NCT	DATO' YAP FOOK CHOY [SSH] YBG YAP CONSOLIDATED SDN. BHD. [SSH]	110,663	924269 915556	55.306 54.785
02 JUL 2024 - 02 JUL 2024	LBS	TAN SRI DATO' SRI IR. (DR.) LIM HOCK SAN JP [SSH]	100	608,819	39.279	01 JUL 2024 - 01 JUL 2024	NCT	DATUK SERI CHIAU BENG TEIK [SSH]	-5,940	127725	7.643
25 JUN 2024 - 25 JUN 2024 25 JUN 2024 - 25 JUN 2024	LEESK	DATO' LEE KONG SIM [DIR/CEO] DATO' LEE KONG SIM [SSH]	48,920 48,920	146,760 146,760	58.319 58.319	01 JUL 2024 - 02 JUL 2024	NCT	MR CHIAU HAW CHOON [SSH]	-27,910	138485	8.287
25 JUN 2024 - 25 JUN 2024	LEESK	LEE SWEE KIAT & SONS SDN BHD [SSH]	46,789	140,367	55.778	28 JUN 2024 - 01 JUL 2024	NCT	DATO' YAP FOOK CHOY [DIR/CEO]	2,354	813606	48.684
25 JUN 2024 - 25 JUN 2024	LEESK	MADAM TAN KUIN LUAN [DIR/CEO]	47,539	142,617	56.672	28 JUN 2024 - 01 JUL 2024	NCT	DATO' YAP FOOK CHOY [SSH]	2,354	813606	48.684
25 JUN 2024 - 25 JUN 2024	LEESK	MADAM TAN KUIN LUAN [SSH]	46,789	140,367	55.778	02 JUL 2024 - 02 JUL 2024	NESTLE	EMPLOYEES PROVIDENT FUND BOARD [SSH]	99	27556	11.751
25 JUN 2024 - 25 JUN 2024	LEESK	MR LEE AH BAH @ LEE SWEE KIAT [DIR/CEO]	49,099	147,297	58.532	01 JUL 2024 - 01 JUL 2024 28 JUN 2024 - 28 JUN 2024	NESTLE	EMPLOYEES PROVIDENT FUND BOARD [SSH] EMPLOYEES PROVIDENT FUND BOARD [SSH]	84	27458 27374	11.709
25 JUN 2024 - 25 JUN 2024	LEESK	MR LEE AH BAH @ LEE SWEE KIAT [SSH]	48,349	145,047	57.638	27 JUN 2024 - 27 JUN 2024	NESTLE	EMPLOYEES PROVIDENT FUND BOARD [SSH]	-14	27358	11.667
25 JUN 2024 - 25 JUN 2024 03 JUL 2024 - 04 JUL 2024	LEESK M&A	MR LEE KONG YAM [SSH] CIK SITI NUR AISHAH BINTI ISHAK [SSH]	47,539	142,617 116,362	56.672 5.822	26 JUN 2024 - 26 JUN 2024	NESTLE	EMPLOYEES PROVIDENT FUND BOARD [SSH]	34	27372	11.673
02 JUL 2024 - 02 JUL 2024	M&A	CIK SITI NUR AISHAH BINTI ISHAK [SSH]	658	116,625	5.835	28 JUN 2024 - 28 JUN 2024	NEXGRAM	RFC HOLDINGS SDN BHD [SSH]	-10,000	46616	5.245
28 JUN 2024 - 28 JUN 2024	M&A	CIK SITI NUR AISHAH BINTI ISHAK [SSH]	1,163	115,967	5.802	27 JUN 2024 - 27 JUN 2024	NHFATT	MADAM KAM FOONG KENG [DIR/CEO]	28,681	57361	34.692
03 JUL 2024 - 03 JUL 2024	MAGNI	TAN SRI DATO' SERI TAN KOK PING [DIR/CEO]	23	106,108	24.48	27 JUN 2024 - 27 JUN 2024	NHFATT	MADAM KAM FOONG KENG [SSH]	28,681	57361	34.692
03 JUL 2024 - 03 JUL 2024	MAGNI	TAN SRI DATO' SERI TAN KOK PING [SSH]	23	88,308	20.38	27 JUN 2024 - 27 JUN 2024 27 JUN 2024 - 27 JUN 2024	NHFATT	MADAM WONG AH MOY @ WONG YOKE LEN [SSH] MISS KAM FOONG SIM [DIR/CEO]	11,041	22081 3976	13.355 2.405
01 JUL 2024 - 01 JUL 2024	MAGNI	KP HOLDINGS SDN. BHD. [SSH]	84	58,285	13.45	27 JUN 2024 - 27 JUN 2024 27 JUN 2024 - 27 JUN 2024	NHFATT	MISS KAM FOONG SIM [DIR/CEO]	6,889	13777	8.332
01 JUL 2024 - 01 JUL 2024 01 JUL 2024 - 01 JUL 2024	MAGNI	TAN SRI DATO' SERI TAN KOK PING [DIR/CEO] TAN SRI DATO' SERI TAN KOK PING [SSH]	84	106,085 88,285	24.47 20.37	27 JUN 2024 - 27 JUN 2024	NHFATT	MR CHIN JIT SIN [DIR/CEO]	1,520	3039	1.838
28 JUN 2024 - 28 JUN 2024	MAGNI	KP HOLDINGS SDN. BHD. [SSH]	201	58,285	13.43	27 JUN 2024 - 27 JUN 2024	NHFATT	MR YEO SENG CHONG [SSH]	6,889	13777	8.33
28 JUN 2024 - 28 JUN 2024	MAGNI	TAN SRI DATO' SERI TAN KOK PING [DIR/CEO]	201	106,001	24.45	27 JUN 2024 - 27 JUN 2024	NHFATT	YEOMAN 3-RIGHTS VALUE ASIA FUND VCC [SSH]	6,250	12500	7.56
28 JUN 2024 - 28 JUN 2024	MAGNI	TAN SRI DATO' SERI TAN KOK PING [SSH]	201	88,201	20.35	27 JUN 2024 - 27 JUN 2024	NHFATT	YEOMAN CAPITAL MANAGEMENT PTE. LTD. [SSH]	6,427	12853	7.773
02 JUL 2024 - 02 JUL 2024	MALAKOF	EMPLOYEES PROVIDENT FUND BOARD [SSH]	3,000	492,857	10.085	03 JUL 2024 - 03 JUL 2024 03 JUL 2024 - 03 JUL 2024	NOTION NOTION	MR CHOO WING HONG [DIR/CEO] MR CHOO WING HONG [SSH]	-2,020	35893 35893	6.89 6.89
01 JUL 2024 - 01 JUL 2024	MALAKOF	EMPLOYEES PROVIDENT FUND BOARD [SSH]	3,847	490,666	10.04	28 JUN 2024 - 28 JUN 2024	NOTION	MR LEE TIAN YOKE [DIR/CEO]	2,020	18279	3.509
28 JUN 2024 - 28 JUN 2024 27 JUN 2024 - 27 JUN 2024	MALAKOF	EMPLOYEES PROVIDENT FUND BOARD [SSH] EMPLOYEES PROVIDENT FUND BOARD [SSH]	-816	486,819 487,636	9.961 9.978	03 JUL 2024 - 04 JUL 2024	NOTION-WD	MR CHOO WING YEW [DIR/CEO]	-120	870	1.687
02 JUL 2024 - 02 JUL 2024	MATRIX	EMPLOYEES PROVIDENT FUND BOARD [SSH]	-320	63,645	5.086	04 JUL 2024 - 04 JUL 2024	OFB	CHAN KEE ENG [DIR/CEO]	40	40	0.02
03 JUL 2024 - 03 JUL 2024	MAYBANK	AMANAHRAYA TRUSTEES BERHAD - AMANAH SAHAM	25,000	3,773,350	31.27	04 JUL 2024 - 04 JUL 2024	OFB	DATO' SRI CHIA HOOI HUAK [DIR/CEO]	50	13692	6.51
02 1111 2024 - 02 1111 - 0204	MAYDANIK	BUMIPUTERA [SSH]	-2 726	1 557 353	12.006	04 JUL 2024 - 04 JUL 2024	OFB	DATO' SRI CHIA HOOI HUAK [SSH]	50	13692	6.51
02 JUL 2024 - 02 JUL 2024 02 JUL 2024 - 02 JUL 2024	MAYBANK	EMPLOYEES PROVIDENT FUND BOARD [SSH] PERMODALAN NASIONAL BERHAD [SSH]	-3,736 -25,000	1,557,359 762,191	12.906 6.316	04 JUL 2024 - 04 JUL 2024	OFB OFB	GO SIN SIN [DIR/CEO] KEE WAN CHUM [DIR/CEO]	40 200	40 14084	0.02 6.71
02 JUL 2024 - 02 JUL 2024	MAYBANK	YAYASAN PELABURAN BUMIPUTRA [SSH]	-25,000	762,191	6.316	04 JUL 2024 - 04 JUL 2024 04 JUL 2024 - 04 JUL 2024	OFB	KEE WAN CHUM [DIR/CEO]	200	14084	6.71
02 JUL 2024 - 02 JUL 2024	MAYBANK	AMANAHRAYA TRUSTEES BERHAD - AMANAH SAHAM	25,000	3,748,350	31.063	04 JUL 2024 - 04 JUL 2024	OFB	LAW CHEE KHEONG [DIR/CEO]	50	23459	11.16
01 JUL 2024 - 01 JUL 2024	MAYBANK	BUMIPUTERA [SSH] EMPLOYEES PROVIDENT FUND BOARD [SSH]	-867	1,561,095	12.937	04 JUL 2024 - 04 JUL 2024	OFB	LAW CHEE KHEONG [SSH]	50	23459	11.16
28 JUN 2024 - 28 JUN 2024	MAYBANK	EMPLOYEES PROVIDENT FUND BOARD [SSH]	944	1,561,963	12.937	04 JUL 2024 - 04 JUL 2024	OFB	NG LAI HOCK [DIR/CEO]	40	40	0.02
27 JUN 2024 - 27 JUN 2024	MAYBANK	EMPLOYEES PROVIDENT FUND BOARD [SSH]	4,806	1561019	12.936	04 JUL 2024 - 04 JUL 2024	OFB	SIANG HAI YONG [DIR/CEO]	300	28843	13.73
27 JUN 2024 - 27 JUN 2024	MAYBANK	AMANAHRAYA TRUSTEES BERHAD - AMANAH SAHAM	646	3,723,350	30.856	04 JUL 2024 - 04 JUL 2024	OFB	SIANG HAI YONG [SSH]	300 50	28843 50	13.73
26 JUN 2024 - 26 JUN 2024	MAYBANK	BUMIPUTERA [SSH]	2,400	1,556,213	12.896	04 JUL 2024 - 04 JUL 2024 04 JUL 2024 - 04 JUL 2024	OFB OFB	SYED RAZIF AL-IDID B. SYED SIDI AL-IDID [DIR/CEO] TEO CHEE HAN [DIR/CEO]	200	50 200	0.02
02 JUL 2024 - 02 JUL 2024	MCLEAN	DECOR INDUSTRIES PTE LTD [SSH]	-28,063	23,665	12.890	04 JUL 2024 - 04 JUL 2024	OFB	YAP LEE TENG [DIR/CEO]	40	40	0.02
02 JUL 2024 - 02 JUL 2024	MCLEAN	DGC HOLDINGS PTE LTD [SSH]	-28,063	23,665	12	28 JUN 2024 - 01 JUL 2024	OMESTI	MONTEIRO GERARD CLAIR [SSH]	-1,111	69882	12.925
02 JUL 2024 - 02 JUL 2024	MCLEAN	JCS GROUP PTE. LTD. [SSH]	-17,059	21,689	11	28 JUN 2024 - 01 JUL 2024	OMESTI	MR MONTEIRO GERARD CLAIR [DIR/CEO]	-1,111	69882	12.925
02 JUL 2024 - 02 JUL 2024	MCLEAN	MISS YEO SEOW LAI [DIR/CEO]	-11,067	50	0.03	02 JUL 2024 - 02 JUL 2024	PADINI	EMPLOYEES PROVIDENT FUND BOARD [SSH]	-140	47127	7.163
02 JUL 2024 - 02 JUL 2024	MCLEAN	MR LIM HAN KIAU [DIR/CEO]	-28,143	23,665	12	27 JUN 2024 - 27 JUN 2024	PADINI	EMPLOYEES PROVIDENT FUND BOARD [SSH]	4	47267	7.184
02 JUL 2024 - 02 JUL 2024	MCLEAN MCLEAN	MR LIM HAN KIAU [SSH]	-28,143	23,665	12	26 JUN 2024 - 26 JUN 2024		EMPLOYEES PROVIDENT FUND BOARD [SSH]	-70	47263 6241	7.184
02 JUL 2024 - 02 JUL 2024	WIGLEAN	MR YEO HOCK HUAT [DIR/CEO]	-28,126	21,739	11.03	02 JUL 2024 - 02 JUL 2024	PANAMY	EMPLOYEES PROVIDENT FUND BOARD [SSH]	-29	6241	10.274

Disclaimer: The Information in Insider Activity is extracted from <u>www.shareinvestor.com/fundamental/insider\_trades</u>. The information on this page is provided as a service to readers. It does not constitute financial advice and/or any investment recommendations. We assume no liability for damages resulting from or arising out of the use of such information. Whilst every effort is made to ensure accuracy, the information presented is not the official record of shareholder filings. Readers are advised to read the original filings on the Bursa Malaysia website at www.bursamalaysia.com



Notice Period is 30th Jun	ne 2024 – 06t	h July 2024			į	Notice Period is 30th Ju	ne 2024 – 06	th July 2024			
Effective Change Date	Stock Name	Buyer/ Seller Name [Classification]	Bought / (Sold) ['000] Total	No. of S After Trac Total		Effective Change Date Stock Name Buyer/ Seller Name [Classification]		Bought / (Sold) ['000] Total		o. of Shares er Trade ['000] l % Held	
01 JUL 2024 - 01 JUL 2024	PANAMY	EMPLOYEES PROVIDENT FUND BOARD [SSH]	-5	6270	10.322	04 JUL 2024 - 04 JUL 2024	RHBBANK	KUMPULAN WANG PERSARAAN (DIPERBADANKAN)	-1,000	245628	5.634
28 JUN 2024 - 28 JUN 2024	PANAMY	EMPLOYEES PROVIDENT FUND BOARD [SSH]	6	6275	10.329	02 JUL 2024 - 02 JUL 2024	RHBBANK	[SSH] EMPLOYEES PROVIDENT FUND BOARD [SSH]	1,750	1749167	40.123
27 JUN 2024 - 27 JUN 2024	PANAMY	EMPLOYEES PROVIDENT FUND BOARD [SSH]	-5	6269	10.319	03 JUL 2024 - 03 JUL 2024	RHBBANK	KUMPULAN WANG PERSARAAN (DIPERBADANKAN)	-1,000	246628	5.657
27 JUN 2024 - 27 JUN 2024	PAVREIT	EMPLOYEES PROVIDENT FUND BOARD [SSH]	1,447	441490	12.073			[SSH]			
02 JUL 2024 - 02 JUL 2024	PBBANK	EMPLOYEES PROVIDENT FUND BOARD [SSH]	4,671	3167817	16.32	01 JUL 2024 - 01 JUL 2024	RHBBANK	EMPLOYEES PROVIDENT FUND BOARD [SSH]	-17,000	1747417	40.083
01 JUL 2024 - 01 JUL 2024 28 JUN 2024 - 28 JUN 2024	PBBANK	EMPLOYEES PROVIDENT FUND BOARD [SSH]	349 -2,109	3163146 3162797	16.3 16.29	02 JUL 2024 - 02 JUL 2024	RHBBANK	KUMPULAN WANG PERSARAAN (DIPERBADANKAN) [SSH]	-1,000	247628	5.68
26 JUN 2024 - 26 JUN 2024	PBBANK	EMPLOYEES PROVIDENT FUND BOARD [SSH]	-4,961	3164906	16.3	28 JUN 2024 - 28 JUN 2024	RHBBANK	EMPLOYEES PROVIDENT FUND BOARD [SSH]	-1,161	1764417	40.473
02 JUL 2024 - 02 JUL 2024	PBSB	MR LOO HOOI KEAT [DIR/CEO]	263	144592	23.971	27 JUN 2024 - 27 JUN 2024	RHBBANK	EMPLOYEES PROVIDENT FUND BOARD [SSH]	1,100	1765577	40.5
02 JUL 2024 - 02 JUL 2024	PBSB	MR LOO HOOI KEAT [SSH]	263	144453	23.948	26 JUN 2024 - 26 JUN 2024	RHBBANK	EMPLOYEES PROVIDENT FUND BOARD [SSH]	-2,163	1764477	40.474
02 JUL 2024 - 02 JUL 2024	PCHEM	EMPLOYEES PROVIDENT FUND BOARD ("EPF BOARD")	728	937325	11.717	02 JUL 2024 - 03 JUL 2024	RHONEMA	TEO KWEE HOCK [SSH]	127	11976	5.414
		[SSH]				02 JUL 2024 - 02 JUL 2024	SAM	EMPLOYEES PROVIDENT FUND BOARD [SSH]	-117	41091	6.07
27 JUN 2024 - 27 JUN 2024	PCHEM	EMPLOYEES PROVIDENT FUND BOARD ("EPF BOARD") [SSH]	90	936793	11.71	01 JUL 2024 - 01 JUL 2024	SAM	EMPLOYEES PROVIDENT FUND BOARD [SSH]	-19	41208	6.087
04 JUL 2024 - 04 JUL 2024	PENTA	KUMPULAN WANG PERSARAAN (DIPERBADANKAN)	-90	44280	6.225	29 MAY 2024 - 28 JUN 2024	SAM	EMPLOYEES PROVIDENT FUND BOARD [SSH]	-2,484	41227	6.09
04 JUL 2024 - 04 JUL 2024	PENTA	[SSH] LEMBAGA TABUNG HAJI [SSH]	120	38378	5.395	03 JUL 2024 - 03 JUL 2024 03 JUL 2024 - 03 JUL 2024	SCABLE SCABLE	DATIN SERI H'NG HSIEH LING [SSH] DATO' H'NG CHUN HSIANG [SSH]	-1,000	23291 23441	5.837 5.875
02 JUL 2024 - 02 JUL 2024	PENTA	EMPLOYEES PROVIDENT FUND BOARD [SSH]	-177	58750	8.259	03 JUL 2024 - 03 JUL 2024	SCABLE	HNG CAPITAL SDN BHD [SSH]	-1,000	20821	5.218
03 JUL 2024 - 03 JUL 2024	PENTA	KUMPULAN WANG PERSARAAN (DIPERBADANKAN)	-43	44371	6.238	03 JUL 2024 - 03 JUL 2024	SCABLE	TAN SRI DATO' SERI H'NG BOK SAN @ H'NG AH BA	-1,000	20821	5.218
		[SSH]						[SSH]			
03 JUL 2024 - 03 JUL 2024	PENTA	LEMBAGA TABUNG HAJI [SSH]	24	38258	5.378	01 JUL 2024 - 01 JUL 2024	SCABLE	DATIN SERI H'NG HSIEH LING [SSH]	-553	24291	6.088
02 JUL 2024 - 02 JUL 2024	PENTA	KUMPULAN WANG PERSARAAN (DIPERBADANKAN) [SSH]	-501	44413	6.244	01 JUL 2024 - 01 JUL 2024	SCABLE	DATO' H'NG CHUN HSIANG [SSH]	-553	24441	6.126
28 JUN 2024 - 28 JUN 2024	PENTA	EMPLOYEES PROVIDENT FUND BOARD [SSH]	-119	58927	8.284	01 JUL 2024 - 01 JUL 2024	SCABLE	HNG CAPITAL SDN BHD [SSH]	-553	21821	5.469
01 JUL 2024 - 01 JUL 2024	PENTA	LEMBAGA TABUNG HAJI [SSH]	113	38233	5.375	01 JUL 2024 - 01 JUL 2024	SCABLE	TAN SRI DATO' SERI H'NG BOK SAN @ H'NG AH BA [SSH]	-553	21821	5.469
27 JUN 2024 - 27 JUN 2024	PENTA	EMPLOYEES PROVIDENT FUND BOARD [SSH]	-348	59046	8.301	03 JUL 2024 - 03 JUL 2024	SCIENTX	TAN SRI DATO' MOHD SHERIFF BIN MOHD KASSIM [DIR/CEO]	-5	805	0.052
28 JUN 2024 - 28 JUN 2024	PENTA	KUMPULAN WANG PERSARAAN (DIPERBADANKAN) [SSH]	-69	44914	6.314	27 JUN 2024 - 27 JUN 2024	SCIENTX	MR LIM PENG CHEONG [DIR/CEO]	541	854663	55.094
02 JUL 2024 - 02 JUL 2024	PETDAG	EMPLOYEES PROVIDENT FUND BOARD ("EPF BOARD")	-254	122908	12.372	27 JUN 2024 - 27 JUN 2024	SCIENTX	MR LIM PENG CHEONG [SIN/CEO]	541	848620	54.704
		[SSH]				27 JUN 2024 - 27 JUN 2024	SCIENTX	MR LIM PENG JIN [DIR/CEO]	541	900809	58.069
28 JUN 2024 - 28 JUN 2024	PETDAG	EMPLOYEES PROVIDENT FUND BOARD ("EPF BOARD") [SSH]	84	123186	12.4	27 JUN 2024 - 27 JUN 2024	SCIENTX	MR LIM PENG JIN [SSH]	541	900717	58.063
26 JUN 2024 - 26 JUN 2024	PETDAG	EMPLOYEES PROVIDENT FUND BOARD ("EPF BOARD")	80	123129	12.394	27 JUN 2024 - 27 JUN 2024	SCIENTX	SCIENTEX INFINITY SDN BHD [SSH]	541	716493	46.188
00 1111 0001 00 1111	DETO		50	060017	10.115	02 JUL 2024 - 02 JUL 2024	SCOMNET	EMPLOYEES PROVIDENT FUND BOARD [SSH]	301	47414	5.533
02 JUL 2024 - 02 JUL 2024	PETGAS	EMPLOYEES PROVIDENT FUND BOARD [SSH]	53	260067 260014	13.143	01 JUL 2024 - 01 JUL 2024	SCOMNET	EMPLOYEES PROVIDENT FUND BOARD [SSH]	100	47112	5.498
01 JUL 2024 - 01 JUL 2024 28 JUN 2024 - 28 JUN 2024	PETGAS	EMPLOYEES PROVIDENT FUND BOARD [SSH]	292	260014	13.14 13.14	28 JUN 2024 - 28 JUN 2024	SCOMNET	EMPLOYEES PROVIDENT FUND BOARD [SSH]	271	47013	5.486
27 JUN 2024 - 27 JUN 2024	PETGAS	EMPLOYEES PROVIDENT FUND BOARD [SSH]	292	259716	13.125	28 JUN 2024 - 28 JUN 2024	SCOMNET	MR SHIUE JYH-JEH @ JERRY [SSH]	-300	464137	54.163
04 JUL 2024 - 04 JUL 2024	PGB	DATO' TAN YEE BOON [DIR/CEO]	667	10329	1.528	27 JUN 2024 - 27 JUN 2024	SCOMNET	EMPLOYEES PROVIDENT FUND BOARD [SSH]	17	46741	5.455
03 JUL 2024 - 03 JUL 2024	PINEAPP	MR LIM KEAN CHOONG [DIR/CEO]	30	30	0.062	26 JUN 2024 - 26 JUN 2024	SCOMNET	EMPLOYEES PROVIDENT FUND BOARD [SSH]	61 1,301	46725 1107832	5.453
02 JUL 2024 - 02 JUL 2024	PLINTAS	EMPLOYEES PROVIDENT FUND BOARD [SSH]	-1,024	67154	6.105	02 JUL 2024 - 02 JUL 2024 01 JUL 2024 - 01 JUL 2024	SDG SDG	EMPLOYEES PROVIDENT FUND BOARD [SSH]	3,046	1107832	16.019 16
02 JUL 2024 - 02 JUL 2024	PLINTAS	URUSHARTA JAMAAH SDN. BHD. [SSH]	1,281	63580	5.78	28 JUN 2024 - 28 JUN 2024	SDG	EMPLOYEES PROVIDENT FUND BOARD [SSH]	724	1103485	15.956
01 JUL 2024 - 01 JUL 2024	PLINTAS	EMPLOYEES PROVIDENT FUND BOARD [SSH]	-854	68178	6.198	28 JUN 2024 - 28 JUN 2024	SDG	KUMPULAN WANG PERSARAAN (DIPERBADANKAN)	300	462148	6.682
28 JUN 2024 - 28 JUN 2024	PLINTAS	EMPLOYEES PROVIDENT FUND BOARD [SSH]	-77	69033	6.276			[SSH]			
27 JUN 2024 - 27 JUN 2024	PLINTAS	EMPLOYEES PROVIDENT FUND BOARD [SSH]	-429	69110	6.283	27 JUN 2024 - 27 JUN 2024	SDG	EMPLOYEES PROVIDENT FUND BOARD [SSH]	4,427	1102762	15.945
26 JUN 2024 - 26 JUN 2024	PLINTAS	EMPLOYEES PROVIDENT FUND BOARD [SSH]	1,513	69538	6.322	26 JUN 2024 - 26 JUN 2024	SDG	EMPLOYEES PROVIDENT FUND BOARD [SSH]	2,263	1098334	15.881
26 JUN 2024 - 26 JUN 2024	PLINTAS	URUSHARTA JAMAAH SDN. BHD. [SSH]	-475	62299	5.664	25 JUN 2024 - 25 JUN 2024	SDG	EMPLOYEES PROVIDENT FUND BOARD [SSH]	3,000	1096211	15.851
03 JUL 2024 - 03 JUL 2024	PLS	EKOVEST BERHAD [SSH]	-168	270657	61.566	28 JUN 2024 - 28 JUN 2024 28 JUN 2024 - 28 JUN 2024	SDRED SDRED	MISS TEH LIP KIM [DIR/CEO] MISS TEH LIP KIM [SSH]	200	258721 257838	60.72 60.51
03 JUL 2024 - 03 JUL 2024 03 JUL 2024 - 03 JUL 2024	PLS	TAN SRI DATO' LIM KANG HOO [DIR/CEO]	-168 -168	270657	61.566 61.566	04 JUL 2024 - 04 JUL 2024	SENTRAL	KUMPULAN WANG PERSARAAN (DIPERBADANKAN)	-50	67604	5.655
03 JUL 2024 - 03 JUL 2024	PLS	TAN SRI DATO' LIM KANG HOO [SSH] EMPLOYEES PROVIDENT FUND BOARD [SSH]	235	270657 169954	11.947		GENTIONE	[SSH]		07004	0.000
01 JUL 2024 - 01 JUL 2024	PPB	EMPLOYEES PROVIDENT FUND BOARD [SSH]	81	169719	11.93	28 JUN 2024 - 28 JUN 2024	SENTRAL	KUMPULAN WANG PERSARAAN (DIPERBADANKAN) [SSH]	-100	67654	5.659
28 JUN 2024 - 28 JUN 2024	PPB	EMPLOYEES PROVIDENT FUND BOARD [SSH]	600	169637	11.924	03 JUL 2024 - 03 JUL 2024	SERSOL	MITSUBISHI UFJ FINANCIAL GROUP INC [SSH]	-1,245	47223	6.456
27 JUN 2024 - 27 JUN 2024	PPB	EMPLOYEES PROVIDENT FUND BOARD [SSH]	167	169037	11.882	03 JUL 2024 - 03 JUL 2024	SERSOL	MORGAN STANLEY [SSH]	-1,245	47223	6.456
26 JUN 2024 - 26 JUN 2024	PPB	EMPLOYEES PROVIDENT FUND BOARD [SSH]	240	168870	11.871	03 JUL 2024 - 03 JUL 2024	SHCHAN	DATO' CHOO KENG WENG [DIR/CEO]	-1,000	61111	20.515
28 JUN 2024 - 28 JUN 2024	PTT	MR TEO SWEE LENG [DIR/CEO]	-10,100	108291	50.115	03 JUL 2024 - 03 JUL 2024	SHCHAN	DATO' CHOO KENG WENG [SSH]	-1,000	61111	20.515
28 JUN 2024 - 28 JUN 2024	PTT	MR TEO SWEE LENG [SSH]	-10,100	108291	50.115	03 JUL 2024 - 03 JUL 2024	SHCHAN	MR CHOO KIN CHOONG [DIR/CEO]	-1,000	61111	20.515
28 JUN 2024 - 28 JUN 2024	PTT	MR TEO SWEE PHIN [DIR/CEO]	10,100	126811	58.686	03 JUL 2024 - 03 JUL 2024	SHCHAN	MR CHOO KIN CHOONG [SSH]	-1,000	61111	20.515
28 JUN 2024 - 28 JUN 2024	PTT	MR TEO SWEE PHIN [SSH]	10,100	126811	58.686	03 JUL 2024 - 03 JUL 2024	SHCHAN	SENG HOE & CHOONG CORPORATION SDN BHD [SSH]	-1,000	22360	7.507
28 JUN 2024 - 28 JUN 2024	PUNCAK	ENCIK AZLAN SHAH BIN ROZALI [DIR/CEO]	102	491	0.11	03 JUL 2024 - 03 JUL 2024	SHCHAN	TAN SRI DATO' SERI HAJI ESA BIN HAJI MOHAMED [SSH]	-1,000	94099	31.59
28 JUN 2024 - 28 JUN 2024	PUNCAK	PUAN SRI FARIDAH BINTI IDRIS [SSH]	1,800	176941	39.562	03 JUL 2024 - 03 JUL 2024	SHCHAN	TUNAS SELATAN SDN BHD [SSH]	-1,000	77360	25.971
28 JUN 2024 - 28 JUN 2024 28 JUN 2024 - 28 JUN 2024	PUNCAK	TAN SRI ROZALI BIN ISMAIL [DIR/CEO] TAN SRI ROZALI BIN ISMAIL [SSH]	-1,902 -1,902	175141 175141	39.16 39.16	01 JUL 2024 - 02 JUL 2024	SHCHAN	DATO' CHOO KENG WENG [DIR/CEO]	-5,000	62111	20.851
04 JUL 2024 - 04 JUL 2024	PUNCAK	KUMPULAN WANG PERSARAAN (DIPERBADANKAN)	-1,902	26067	5.671	01 JUL 2024 - 02 JUL 2024	SHCHAN	DATO' CHOO KENG WENG [SSH]	-5,000	62111	20.851
		[SSH]				01 JUL 2024 - 02 JUL 2024	SHCHAN	MR CHOO KIN CHOONG [DIR/CEO]	-5,000	62111	20.851
03 JUL 2024 - 03 JUL 2024	PWROOT	KUMPULAN WANG PERSARAAN (DIPERBADANKAN) [SSH]	-35	26097	5.677	01 JUL 2024 - 02 JUL 2024	SHCHAN	MR CHOO KIN CHOONG [SSH]	-5,000	62111	20.851
02 JUL 2024 - 02 JUL 2024	PWROOT	KUMPULAN WANG PERSARAAN (DIPERBADANKAN)	-73	26132	5.685	01 JUL 2024 - 02 JUL 2024	SHCHAN	SENG HOE & CHOONG CORPORATION SDN BHD [SSH]	-5,000	23360	7.843
	0		1 600	105654	5.574	01 JUL 2024 - 02 JUL 2024	SHCHAN	TAN SRI DATO' SERI HAJI ESA BIN HAJI MOHAMED [SSH]	-5,000	95099	31.926
02 JUL 2024 - 02 JUL 2024	QL	EMPLOYEES PROVIDENT FUND BOARD [SSH]	1,609	135651	5.574 5.508	01 JUL 2024 - 02 JUL 2024	SHCHAN	TUNAS SELATAN SDN BHD [SSH]	-5,000	78360	26.307
01 JUL 2024 - 01 JUL 2024 28 JUN 2024 - 28 JUN 2024	QL QL	EMPLOYEES PROVIDENT FUND BOARD [SSH]	1,675 539	134042 132367	5.508	03 JUL 2024 - 03 JUL 2024	SIME	KUMPULAN WANG PERSARAAN (DIPERBADANKAN) [SSH]	-1,000	487721	7.156
27 JUN 2024 - 27 JUN 2024	QL	EMPLOYEES PROVIDENT FUND BOARD [336]	1,708	131828	5.417	02 JUL 2024 - 02 JUL 2024	SIME	KUMPULAN WANG PERSARAAN (DIPERBADANKAN)	-200	488721	7.171
26 JUN 2024 - 26 JUN 2024	QL	EMPLOYEES PROVIDENT FUND BOARD [SSH]	129	130121	5.347			[SSH]			
01 JUL 2024 - 04 JUL 2024	RANHILL	PUAN SRI DATIN SERI TAN KAI YONG @ TAN KAY	0.241	687309	53.035	01 JUL 2024 - 01 JUL 2024	SIME	EMPLOYEES PROVIDENT FUND BOARD [SSH]	-685	1023134	15.012
01 111 2024 04 111 0551	DANUU	NEONG [SSH]	0.241	440760	24.105	28 JUN 2024 - 28 JUN 2024	SIME	EMPLOYEES PROVIDENT FUND BOARD [SSH]	-3,096	1023819	15.022
01 JUL 2024 - 04 JUL 2024 01 JUL 2024 - 04 JUL 2024	RANHILL	SIPP POWER SDN BHD [SSH] YEOH TIONG LAY & SONS FAMILY HOLDINGS LIMITED	0.241	442763 687309	34.165 53.035	28 JUN 2024 - 28 JUN 2024	SIME	AMANAHRAYA TRUSTEES BERHAD - AMANAH SAHAM BUMIPUTERA [SSH]	4,145	2476000	36.328
51 00E 2024 - 04 JUL 2024	NAMITIEL	YEOH TIONG LAY & SONS FAMILY HOLDINGS LIMITED [SSH]	0.241	007309	00.030	28 JUN 2024 - 28 JUN 2024	SIME	KUMPULAN WANG PERSARAAN (DIPERBADANKAN)	1,000	488921	7.174
01 JUL 2024 - 04 JUL 2024	RANHILL	YEOH TIONG LAY & SONS HOLDINGS SDN BHD [SSH]	0.241	687309	53.035	27 JUN 2024 - 27 JUN 2024	SIME	[SSH] AMANAHRAYA TRUSTEES BERHAD - AMANAH SAHAM	855	2471855	36.268
01 JUL 2024 - 04 JUL 2024	RANHILL	YEOH TIONG LAY & SONS TRUST COMPANY LIMITED [SSH]	0.241	687309	53.035			BUMPUTERA [SSH]			20.200
01 JUL 2024 - 04 JUL 2024	RANHILL	YTL CORPORATION BERHAD [SSH]	0.241	687309	53.035	27 JUN 2024 - 27 JUN 2024	SIME	EMPLOYEES PROVIDENT FUND BOARD [SSH]	6,400	1026914	15.067
01 JUL 2024 - 04 JUL 2024	RANHILL	YTL POWER INTERNATIONAL BERHAD [SSH]	0.241	687309	53.035	26 JUN 2024 - 26 JUN 2024	SIME	EMPLOYEES PROVIDENT FUND BOARD [SSH]	3,037	1020514	14.973
03 JUL 2024 - 03 JUL 2024	RGT-	DATO' IR LOW KENG KOK [DIR/CEO]	133	133	0.193	27 JUN 2024 - 27 JUN 2024	SIME	KUMPULAN WANG PERSARAAN (DIPERBADANKAN) [SSH]	-1,000	487921	7.159
02 111 2024 02 111 2024	BHD-WC		152	150	0.001	25 JUN 2024 - 25 JUN 2024	SIME	EMPLOYEES PROVIDENT FUND BOARD [SSH]	3,800	1017477	14.928
03 JUL 2024 - 03 JUL 2024	RGT- BHD-WC	DATO LIM YONG JIN [DIR/CEO]	153	153	0.221	02 JUL 2024 - 02 JUL 2024	SIMEPROP	EMPLOYEES PROVIDENT FUND BOARD [SSH]	5,962	375015	5.514
03 JUL 2024 - 03 JUL 2024	RGT- BHD-WC	DATUK LIM SEAT HOE [DIR/CEO]	19,040	19040	27.502	02 JUL 2024 - 02 JUL 2024	SIMEPROP	PERMODALAN NASIONAL BERHAD [SSH]	-854	373330	5.489
03 JUL 2024 - 03 JUL 2024	BHD-WC RGT-	DR OOI HUN PIN [DIR/CEO]	53	53	0.077	02 JUL 2024 - 02 JUL 2024	SIMEPROP	YAYASAN PELABURAN BUMIPUTRA [SSH]	-854	373330	5.489
2021 00 002 2024	BHD-WC	[2014 020]		-		03 JUL 2024 - 03 JUL 2024	SIMEPROP	KUMPULAN WANG PERSARAAN (DIPERBADANKAN) [SSH]	-210	439576	6.464
		MADAM LEE SOO CHING [DIR/CEO]	243	243	0.351	01 JUL 2024 - 01 JUL 2024	SIMEPROP	EMPLOYEES PROVIDENT FUND BOARD [SSH]		4	5.40
03 JUL 2024 - 03 JUL 2024	RGT- BHD-WC					013022024-013022024		EMPEOTEES PROVIDENT FOND BOARD [331]	-3,575	369226	5.43
03 JUL 2024 - 03 JUL 2024 03 JUL 2024 - 03 JUL 2024		MR NG CHOON KEAT [DIR/CEO]	21,362	21362	30.856	02 JUL 2024 - 02 JUL 2024	SIMEPROP	KUMPULAN WANG PERSARAAN (DIPERBADANKAN) [SSH]	-3,575 -1,702	369226 439786	6.467

Disclaimer: The Information in Insider Activity is extracted from www.shareinvestor.com/fundamental/insider trades. The information on this page is provided as a service to readers. It does not constitute financial advice and/or any investment recommendations. We assume no liability for damages resulting from or arising out of the use of such information. Whilst every effort is made to ensure accuracy, the information presented is not the official record of shareholder filings. Readers are advised to read the original filings on the Bursa Malaysia website at www.bursamalaysia.com

FRIDAY JULY 12 2024 Invest | 47

Notice Period is 30th Jur	1e 2024 – 061	th July 2024				Notice Period is 30th June 2024 – 06		th July 2024	4	ir		
Effective Change Date	Stock	Buyer/ Seller Name [Classification]	Bought / (Sold) ['000]	No. of Shares After Trade ['000]		Effective Change Date	Stock	Buver/ Seller Name (Classification)	Bought / (Sold) ['000]	No. of Shares After Trade ['000]		
Encetive enange bate	Name		Total	Total	% Held	Lifective change bate	Name	Sufer Seller Hume [elassification]	Total	Total	% Held	
28 JUN 2024 - 28 JUN 2024	SIMEPROP	EMPLOYEES PROVIDENT FUND BOARD [SSH]	1,855	372801	5.482	28 JUN 2024 - 28 JUN 2024	TENAGA	KUMPULAN WANG PERSARAAN (DIPERBADANKAN) [SSH]	231	419795	7.22	
27 JUN 2024 - 27 JUN 2024	SIMEPROP	EMPLOYEES PROVIDENT FUND BOARD [SSH]	5,934	370946	5.454	26 JUN 2024 - 26 JUN 2024	TENAGA	EMPLOYEES PROVIDENT FUND BOARD [SSH]	-770	1004960	17.36	
28 JUN 2024 - 28 JUN 2024	SIMEPROP	KUMPULAN WANG PERSARAAN (DIPERBADANKAN) [SSH]	-350	441488	6.492	01 JUL 2024 - 01 JUL 2024	TGUAN	DATO' ANG POON KHIM [DIR/CEO]	167	4949	1.233	
26 JUN 2024 - 26 JUN 2024	SIMEPROP	EMPLOYEES PROVIDENT FUND BOARD [SSH]	1,449	365012	5.367	27 JUN 2024 - 27 JUN 2024	THRIVEN	DATO' LIM CHEE MENG [SSH]	-1,483	41918	7.66	
03 JUL 2024 - 03 JUL 2024	SKBSHUT	MADAM CHOU LEE SIN [DIR/CEO]	1,434	29185	45.055	01 JUL 2024 - 01 JUL 2024	TIMECOM	KUMPULAN WANG PERSARAAN (DIPERBADANKAN) ("KWAP") [SSH]	304	132906	7.189	
03 JUL 2024 - 03 JUL 2024	SKBSHUT	MADAM CHOU LEE SIN [DIR/CEO]	2,868	78371	58.828	04 JUL 2024 - 04 JUL 2024	тм	KUMPULAN WANG PERSARAAN (DIPERBADANKAN)	-256	356170	9.281	
03 JUL 2024 - 03 JUL 2024 03 JUL 2024 - 03 JUL 2024	SKBSHUT	MADAM CHOU LEE SIN [SSH]	2,868	78371	58.828			[SSH]				
03 JUL 2024 - 03 JUL 2024	SKBSHUT	MR SIN KHENG LEE [DIR/CEO] MR SIN KHENG LEE [DIR/CEO]	2,868 1,434	78371 29185	58.827 45.055	03 JUL 2024 - 03 JUL 2024	тм	AMANAHRAYA TRUSTEES BERHAD-AMANAH SAHAM BUMIPUTERA [SSH]	-3,000	228800	5.962	
03 JUL 2024 - 03 JUL 2024	SKBSHUT	MR SIN KHENG LEE [SSH]	2,868	78371	58.827	02 JUL 2024 - 02 JUL 2024	тм	EMPLOYEE PROVIDENT FUND BOARD (EPF BOARD) [SSH]	3,896	668887	17.429	
01 JUL 2024 - 01 JUL 2024	SKPRES	EMPLOYEES PROVIDENT FUND BOARD [SSH]	500	149866	9.592	02 JUL 2024 - 02 JUL 2024	ТМ	AMANAHRAYA TRUSTEES BERHAD-AMANAH SAHAM	-3,000	231800	6.04	
28 JUN 2024 - 28 JUN 2024	SKPRES	EMPLOYEES PROVIDENT FUND BOARD [SSH]	-2,077	149366	9.56			BUMIPUTERA [SSH]				
27 JUN 2024 - 27 JUN 2024	SKPRES	EMPLOYEES PROVIDENT FUND BOARD [SSH]	70	151442	9.693	01 JUL 2024 - 01 JUL 2024	тм	EMPLOYEE PROVIDENT FUND BOARD (EPF BOARD) [SSH]	4,532	664992	17.328	
26 JUN 2024 - 26 JUN 2024	SKPRES	EMPLOYEES PROVIDENT FUND BOARD [SSH]	466	151372	9.689	01 JUL 2024 - 01 JUL 2024	тм	AMANAHRAYA TRUSTEES BERHAD-AMANAH SAHAM BUMIPUTERA [SSH]	-3,000	234800	6.118	
25 JUN 2024 - 25 JUN 2024 24 JUN 2024 - 24 JUN 2024	SKPRES SKPRES	EMPLOYEES PROVIDENT FUND BOARD [SSH] EMPLOYEES PROVIDENT FUND BOARD [SSH]	-42 81	150906 150948	9.659 9.662	28 JUN 2024 - 28 JUN 2024	ТМ	EMPLOYEE PROVIDENT FUND BOARD (EPF BOARD)	2,365	660459	17.21	
21 JUN 2024 - 21 JUN 2024	SKPRES	EMPLOYEES PROVIDENT FUND BOARD [SSH]	-789	150867	9.656			[SSH]				
20 JUN 2024 - 20 JUN 2024	SKPRES	EMPLOYEES PROVIDENT FUND BOARD [SSH]	-725	151655	9.707	01 JUL 2024 - 01 JUL 2024	тм	KUMPULAN WANG PERSARAAN (DIPERBADANKAN) [SSH]	-500	356425	9.288	
13 JUN 2024 - 13 JUN 2024	SKPRES	EMPLOYEES PROVIDENT FUND BOARD [SSH]	361	152380	9.753	28 JUN 2024 - 28 JUN 2024	тм	AMANAHRAYA TRUSTEES BERHAD-AMANAH SAHAM BUMIPUTERA [SSH]	-4,000	237800	6.196	
12 JUN 2024 - 12 JUN 2024	SKPRES	EMPLOYEES PROVIDENT FUND BOARD [SSH]	300	152019	9.73	27 JUN 2024 - 27 JUN 2024	тм	EMPLOYEE PROVIDENT FUND BOARD (EPF BOARD)	5,214	658094	17.148	
11 JUN 2024 - 11 JUN 2024	SKPRES	EMPLOYEES PROVIDENT FUND BOARD [SSH]	541	151719	9.711			[SSH]				
05 JUN 2024 - 05 JUN 2024 04 JUN 2024 - 04 JUN 2024	SKPRES SKPRES	EMPLOYEES PROVIDENT FUND BOARD [SSH] EMPLOYEES PROVIDENT FUND BOARD [SSH]	127 194	151178 151051	9.676 9.668	27 JUN 2024 - 27 JUN 2024	тм	AMANAHRAYA TRUSTEES BERHAD-AMANAH SAHAM BUMIPUTERA [SSH]	-4,390	241800	6.301	
30 MAY 2024 - 30 MAY 2024	SKPRES	EMPLOYEES PROVIDENT FUND BOARD [SSH]	-51	150857	9.656	26 JUN 2024 - 26 JUN 2024	тм	EMPLOYEE PROVIDENT FUND BOARD (EPF BOARD)	4,324	652881	17.012	
29 MAY 2024 - 29 MAY 2024	SKPRES	EMPLOYEES PROVIDENT FUND BOARD [SSH]	-326	150909	9.659	04 JUL 2024 - 04 JUL 2024	TOPGLOV	[SSH] KUMPULAN WANG PERSARAAN (DIPERBADANKAN)	849	525219	6.557	
28 MAY 2024 - 28 MAY 2024	SKPRES	EMPLOYEES PROVIDENT FUND BOARD [SSH]	-25	151235	9.68			[SSH]				
27 MAY 2024 - 27 MAY 2024	SKPRES	EMPLOYEES PROVIDENT FUND BOARD [SSH]	-964	151259	9.681	28 JUN 2024 - 28 JUN 2024	TRIVE	MISS DORIS WONG SING EE [DIR/CEO]	28,500	28500	2.255	
02 JUL 2024 - 02 JUL 2024	SLVEST	EMPLOYEES PROVIDENT FUND BOARD [SSH]	688	41232	5.922	28 JUN 2024 - 28 JUN 2024 02 JUL 2024 - 02 JUL 2024	TURIYA	JAYAPALASINGAM A/L KANDIAH [DIR/CEO] DATIN SEK CHIAN NEE [DIR/CEO]	-50 36,567	50 1295921	0.022 22.534	
01 JUL 2024 - 01 JUL 2024 28 JUN 2024 - 28 JUN 2024	SLVEST	EMPLOYEES PROVIDENT FUND BOARD [SSH] EMPLOYEES PROVIDENT FUND BOARD [SSH]	461 94	40544 40083	5.823 5.757	02 JUL 2024 - 02 JUL 2024	TWL	DATIN SEK CHIAN NEE [SSH]	36,567	1295921	22.534	
27 JUN 2024 - 27 JUN 2024	SLVEST	EMPLOYEES PROVIDENT FUND BOARD [SSH]	758	39989	5.749	02 JUL 2024 - 02 JUL 2024	TWL	DATO' TAN WEI LIAN [DIR/CEO]	36,567	1295921	22.534	
26 JUN 2024 - 26 JUN 2024	SLVEST	EMPLOYEES PROVIDENT FUND BOARD [SSH]	78	39231	5.64	02 JUL 2024 - 02 JUL 2024	TWL	DATO' TAN WEI LIAN [SSH]	36,567	1295921	22.534	
02 JUL 2024 - 02 JUL 2024	SMI	HONSIN APPAREL SDN BHD [SSH]	19,677	35390	16.86	02 JUL 2024 - 02 JUL 2024	TWL	MISS TAN LEE CHIN [DIR/CEO]	36,567	1295921	22.534	
02 JUL 2024 - 05 JUL 2024	SMI	TECHBASE INDUSTRIES BERHAD (FORMERLY KNOWN AS PROLEXUS BERHAD) [SSH]	19,677	40693	19.38	02 JUL 2024 - 02 JUL 2024	TWL	MISS TAN LEE CHIN [SSH]	36,567	1295921	22.534	
28 JUN 2024 - 28 JUN 2024	SMRT	URUSHARTA JAMAAH SDN. BHD. [SSH]	61	38371	8.471	02 JUL 2024 - 02 JUL 2024 28 JUN 2024 - 28 JUN 2024	TWL	TWL CAPITAL BERHAD [SSH] MR TEE CHENG HUA [DIR/CEO]	36,567	1295921 59520	22.534 28.375	
27 JUN 2024 - 27 JUN 2024	SMRT	URUSHARTA JAMAAH SDN. BHD. [SSH]	46	38311	8.458	01 JUL 2024 - 01 JUL 2024	UNIMECH	ENCIK KHAIRILANUAR BIN TUN ABDUL RAHMAN	-10	36	0.025	
04 JUL 2024 - 04 JUL 2024	SMTRACK	DATUK AZMI BIN OSMAN [DIR/CEO]	5,556	94199	7.184			[DIR/CEO]				
04 JUL 2024 - 04 JUL 2024	SMTRACK	DATUK AZMI BIN OSMAN [SSH]	5,556	94199	7.184	01 JUL 2024 - 01 JUL 2024	UOADEV	EMPLOYEES PROVIDENT FUND BOARD ("EPF BOARD") [SSH]	45	304740	12.236	
01 JUL 2024 - 01 JUL 2024	SPRITZER	MR LAM SANG [DIR/CEO]	75	3023	0.947	28 JUN 2024 - 28 JUN 2024	UOADEV	EMPLOYEES PROVIDENT FUND BOARD ("EPF BOARD")	-80	304695	12.235	
04 JUL 2024 - 04 JUL 2024	SPSETIA	KUMPULAN WANG PERSARAAN (DIPERBADANKAN) [SSH]	375	430607	9.043	27 JUN 2024 - 27 JUN 2024	UOADEV	[SSH] EMPLOYEES PROVIDENT FUND BOARD ("EPF BOARD")	-88	304774	12.238	
02 JUL 2024 - 02 JUL 2024	SPSETIA	EMPLOYEES PROVIDENT FUND BOARD [SSH]	500	250095	5.252			[SSH]				
03 JUL 2024 - 03 JUL 2024	SPSETIA	KUMPULAN WANG PERSARAAN (DIPERBADANKAN) [SSH]	375	430232	9.035	26 JUN 2024 - 26 JUN 2024	UOADEV	EMPLOYEES PROVIDENT FUND BOARD ("EPF BOARD") [SSH]	-331	304863	12.241	
01 JUL 2024 - 01 JUL 2024	SPSETIA	EMPLOYEES PROVIDENT FUND BOARD [SSH]	3,038	249595	5.242	02 JUL 2024 - 02 JUL 2024	UTDPLT	EMPLOYEES PROVIDENT FUND BOARD [SSH]	74	29511	7.114	
02 JUL 2024 - 02 JUL 2024	SPSETIA	KUMPULAN WANG PERSARAAN (DIPERBADANKAN) [SSH]	375	429857	9.027	01 JUL 2024 - 01 JUL 2024	UTDPLT	EMPLOYEES PROVIDENT FUND BOARD [SSH]	27	29437	7.097	
	SPSETIA	EMPLOYEES PROVIDENT FUND BOARD [SSH]	3,740	246557	5.178	28 JUN 2024 - 28 JUN 2024	UTDPLT	EMPLOYEES PROVIDENT FUND BOARD [SSH]	-46	29409	7.09	
27 JUN 2024 - 27 JUN 2024	SPSETIA	AMANAHRAYA TRUSTEES BERHAD - AMANAH SAHAM	-2,301	1052602	22.107	27 JUN 2024 - 27 JUN 2024	UTDPLT	EMPLOYEES PROVIDENT FUND BOARD [SSH]	48	29455 29407	7.101	
07 HIN 0004 07 HIN 0004	0000	BUMIPUTERA [SSH]	115	1400	0.060	26 JUN 2024 - 26 JUN 2024 02 JUL 2024 - 02 JUL 2024	UTDPLT	EMPLOYEES PROVIDENT FUND BOARD [SSH] EMPLOYEES PROVIDENT FUND BOARD [SSH]	21 52	91343	7.09 8.289	
27 JUN 2024 - 27 JUN 2024 01 JUL 2024 - 04 JUL 2024	SSB8 SSF	MR CHAI THAM POH [DIR/CEO] MISS LIM SU MAY [DIR/CEO]	-115 -200	1408 100	0.062	01 JUL 2024 - 01 JUL 2024	UWC	EMPLOYEES PROVIDENT FUND BOARD [SSH]	490	91795	8.33	
02 JUL 2024 - 02 JUL 2024	SUNCON	EMPLOYEES PROVIDENT FUND BOARD [SSH]	-578	82862	6.427	28 JUN 2024 - 28 JUN 2024	UWC	EMPLOYEES PROVIDENT FUND BOARD [SSH]	275	91306	8.286	
01 JUL 2024 - 01 JUL 2024	SUNCON	EMPLOYEES PROVIDENT FUND BOARD [SSH]	-611	83440	6.471	27 JUN 2024 - 27 JUN 2024	UWC	EMPLOYEES PROVIDENT FUND BOARD [SSH]	197	91031	8.261	
28 JUN 2024 - 28 JUN 2024	SUNCON	EMPLOYEES PROVIDENT FUND BOARD [SSH]	151	84051	6.519	27 JUN 2024 - 27 JUN 2024	UWC	DATO F'NG MEOW CHENG [DIR/CEO]	10	554	0.05	
27 JUN 2024 - 27 JUN 2024	SUNCON	EMPLOYEES PROVIDENT FUND BOARD [SSH]	248	83900	6.507	26 JUN 2024 - 26 JUN 2024	UWC	EMPLOYEES PROVIDENT FUND BOARD [SSH]	129	90834	8.243	
26 JUN 2024 - 26 JUN 2024	SUNCON	EMPLOYEES PROVIDENT FUND BOARD [SSH]	-475	83651	6.488	05 JUL 2024 - 05 JUL 2024 04 JUL 2024 - 04 JUL 2024	VS VS	MR CHONG CHIN SIONG [DIR/CEO] KUMPULAN WANG PERSARAAAN [SSH]	-400 -2,300	810 279702	0.021 7.262	
02 JUL 2024 - 02 JUL 2024 02 JUL 2024 - 03 JUL 2024	SUNWAY	EMPLOYEES PROVIDENT FUND BOARD [SSH] TAN SRI DATO' (DR.) CHEW CHEE KIN [DIR/CEO]	-2,000 -3,200	337687 9202	5.99 0.16	02 JUL 2024 - 02 JUL 2024	VS	EMPLOYEES PROVIDENT FUND BOARD [SSH]	2,897	279702 296716	7.262	
02 JUL 2024 - 03 JUL 2024 01 JUL 2024 - 01 JUL 2024	SUNWAY	EMPLOYEES PROVIDENT FUND BOARD [SSH]	-3,200 -2,936	9202 339687	0.16 6.02	04 JUL 2024 - 04 JUL 2024	VS	DATUK GAN SEM YAM [DIR/CEO]	-5,000	202263	5.252	
28 JUN 2024 - 28 JUN 2024	SUNWAY	EMPLOYEES PROVIDENT FUND BOARD [SSH]	-597	342624	6.07	03 JUL 2024 - 03 JUL 2024	VS	KUMPULAN WANG PERSARAAAN [SSH]	-2,000	282002	7.322	
27 JUN 2024 - 27 JUN 2024	SUNWAY	EMPLOYEES PROVIDENT FUND BOARD [SSH]	4,513	343221	6.08	01 JUL 2024 - 01 JUL 2024	VS	EMPLOYEES PROVIDENT FUND BOARD [SSH]	402	293819	7.629	
26 JUN 2024 - 26 JUN 2024	SUNWAY	EMPLOYEES PROVIDENT FUND BOARD [SSH]	366	343688	6.09	03 JUL 2024 - 03 JUL 2024	VS	DATO GAN TIONG SIA [DIR/CEO]	660	64876	1.684	
03 JUL 2024 - 04 JUL 2024	SUNWAY-PA	TAN SRI DATO' (DR.) CHEW CHEE KIN [DIR/CEO]	1,880	6401	0.65	02 JUL 2024 - 02 JUL 2024 28 JUN 2024 - 28 JUN 2024	VS VS	KUMPULAN WANG PERSARAAAN [SSH] EMPLOYEES PROVIDENT FUND BOARD [SSH]	-2,000 4,661	284002 293417	7.374 7.618	
04 JUL 2024 - 04 JUL 2024	SUN- WAY-WB	TAN SRI DATO' (DR.) CHEW CHEE KIN [DIR/CEO]	-107	2921	5.29	28 JUN 2024 - 28 JUN 2024 01 JUL 2024 - 01 JUL 2024	VS	KUMPULAN WANG PERSARAAAN [SSH]	4,661	293417	7.618	
02 JUL 2024 - 02 JUL 2024	SWIFT	MR LOO HOOI KEAT [DIR/CEO]	50	256078	29.003	27 JUN 2024 - 27 JUN 2024	VS	EMPLOYEES PROVIDENT FUND BOARD [SSH]	-3,618	288757	7.501	
02 JUL 2024 - 02 JUL 2024	SWIFT	MR LOO HOOI KEAT [SSH]	50	256078	29.003	28 JUN 2024 - 28 JUN 2024	VS	KUMPULAN WANG PERSARAAAN [SSH]	-2,551	293002	7.611	
01 JUL 2024 - 02 JUL 2024	SYS- TECH-WA	DATO' HOOI JIA HAO [DIR/CEO]	-2,128	28497	17.738	26 JUN 2024 - 26 JUN 2024	VS	EMPLOYEES PROVIDENT FUND BOARD [SSH]	-7,292	292375	7.595	
27 JUN 2024 - 28 JUN 2024	SYS-	DATO' HOOI JIA HAO [DIR/CEO]	-5,867	30625	19.062	27 JUN 2024 - 27 JUN 2024	WANGZNG	MR HUI CHING CHI [DIR/CEO]	59	111932	70.24	
01 JUL 2024 - 01 JUL 2024	TECH-WA	EMPLOYEES PROVIDENT FUND BOARD [SSH]	240	128555	15.353	27 JUN 2024 - 27 JUN 2024	WANGZNG	MR HUI CHING CHI [SSH]	59	111932	70.24	
27 JUN 2024 - 27 JUN 2024	TAKAFUL	EMPLOYEES PROVIDENT FUND BOARD [SSH]	186	128555	15.325	01 JUL 2024 - 01 JUL 2024	WIDAD	TAN SRI MUHAMMAD IKMAL OPAT BIN ABDULLAH [SSH]	-6,000	433410	13.997	
03 JUL 2024 - 03 JUL 2024	TALIWRK	DATO' LIM CHEE MENG [SSH]	-1,125	1090020	54.074	01 JUL 2024 - 01 JUL 2024	WIDAD	WIDAD BUSINESS GROUP SDN. BHD. [SSH]	-6,000	431637	13.94	
03 JUL 2024 - 03 JUL 2024	TALIWRK	MR LIM CHIN SEAN [SSH]	-1,125	1005958	49.903	28 JUN 2024 - 28 JUN 2024	WIDAD	TAN SRI MUHAMMAD IKMAL OPAT BIN ABDULLAH [SSH]	-2,942	439410	14.19	
04 JUL 2024 - 04 JUL 2024	TANCO	DATO' SRI ANDREW TAN JUN SUAN [DIR/CEO]	2,000	1085621	51.856	05 JUL 2024 - 05 JUL 2024	WOODLAN	DATO' SERI MUN WENG SUM [DIR/CEO]	0.8	7260	18.15	
04 JUL 2024 - 04 JUL 2024	TANCO	DATO' SRI ANDREW TAN JUN SUAN [SSH]	2,000	1085621	51.856	05 JUL 2024 - 05 JUL 2024	WOODLAN	DATO' SERI MUN WENG SUM [SSH]	0.8	7260	18.15	
28 JUN 2024 - 28 JUN 2024	TAWIN	DATO' YEO BOON LEONG JP [DIR/CEO]	1,000	481641	14.02	02 JUL 2024 - 02 JUL 2024	WOODLAN	DATO' SERI MUN WENG SUM [DIR/CEO]	0.6	7260	18.148	
02 JUL 2024 - 04 JUL 2024 02 JUL 2024 - 04 JUL 2024	TCHONG TCHONG	DATO' TAN HENG CHEW [DIR/CEO] DATO' TAN HENG CHEW [SSH]	36 36	323796 308215	49.686 47.295	02 JUL 2024 - 02 JUL 2024	WOODLAN	DATO' SERI MUN WENG SUM [SSH]	0.6	7260	18.148	
04 JUL 2024 - 04 JUL 2024	TENAGA	KUMPULAN WANG PERSARAAN (DIPERBADANKAN)	-500	419183	7.22	04 JUL 2024 - 04 JUL 2024	WPRTS	KUMPULAN WANG PERSARAAN (DIPERBADANKAN) [SSH]	-595	229398	6.727	
		[SSH]				03 JUL 2024 - 03 JUL 2024	WPRTS	KUMPULAN WANG PERSARAAN (DIPERBADANKAN) [SSH]	-653	229992	6.744	
02 JUL 2024 - 02 JUL 2024 03 JUL 2024 - 03 JUL 2024	TENAGA TENAGA	EMPLOYEES PROVIDENT FUND BOARD [SSH] KUMPULAN WANG PERSARAAN (DIPERBADANKAN)	996 -112	1006328 419683	17.31 7.22	03 JUL 2024 - 03 JUL 2024	XL	[SSH] DATO' NG JET HEONG [DIR/CEO]	-300	5152	1.656	
00 00L 2024 - 03 00L 2024	LINAGA	KUMPULAN WANG PERSARAAN (DIPERBADANKAN) [SSH]	112		1.22							
01 JUL 2024 - 01 JUL 2024	TENAGA	EMPLOYEES PROVIDENT FUND BOARD [SSH]	-446	1005332	17.3							
28 JUN 2024 - 28 JUN 2024 27 JUN 2024 - 27 JUN 2024	TENAGA	EMPLOYEES PROVIDENT FUND BOARD [SSH]	-108	1005777	17.3							
	TENAGA	EMPLOYEES PROVIDENT FUND BOARD [SSH]	883	1005885	17.38							

Disclaimer: The Information in Insider Activity is extracted from <u>www.shareinvestor.com/fundamental/insider\_trades</u>. The information on this page is provided as a service to readers. It does not constitute financial advice and/or any investment recommendations. We assume no liability for damages resulting from or arising out of the use of such information. Whilst every effort is made to ensure accuracy, the information presented is not the official record of shareholder filings. Readers are advised to read the original filings on the Bursa Malaysia website at www.bursamalaysia.com

## **INVESTOR RELATIONS**

FRIDAY JULY 12 2024 Invest | 48



The Board of Directors of AGX Group Berhad (AGX) wishes to announce that the Company had on 3 July 2024 entered into a shareholders' agreement with Dang Huynh Ba Thanh and Lam Minh Tu

for the subscription of 180,000 shares representing 60% equity interest in AGX Logistics Co., Ltd for a total cash consideration of VND1,800,000,000 (approximately equivalent to RM334,000). The shareholders' agreement entails the shareholders' rights and obligations,

management, operation of the business, and board reserved matters.



Further to the Company's Announcement1, the Board of Bonia Corporation Berhad (BONIA) wishes to inform that the Company had on 09 July

2024, inked a subscription agreement with ITSH to formalise the subscription by Bonia of 6,669,231 new ordinary shares

equivalent to or representing 30% of the total enlarged number of issued shares of ITSH at the total subscription consideration of RM7,500,217.18.





**BONIA CORPORATION BERHAD** 

(223934-T)

CapitaLand Malaysia REIT Management Sdn. Bhd., the manager of CapitaLand Malaysia Trust (CLMT), wishes to announce

that it will release the unaudited financial results of CLMT for the second quarter ended 30 June 2024 READ MORE after 5.00 p.m. on Wednesday, 24 July 2024.







### MClean Technologies Berhad (MCLEAN)

is pleased to announce its successful board restructuring following the strategic acquisition by Accrelist Ltd. that was completed on 2 July

2024. This significant move aligns MClean Technologies with Accrelist's ambitious goals for growth.



On behalf of the Board of Directors of **QL Resources Berhad** (**QL**), UOB Kay Hian Securities (M) Sdn

READ MORE

Bhd wishes to announce that the Company proposes to undertake a bonus issue of up to 1,216,828,569 new ordinary shares in QL on the basis of 1 Bonus Share for every 2 existing ordinary shares in QL held by the shareholders of QL whose names appear in the Company's Record of Depositors on an

entitlement date to be determined and announced later, upon the receipt of all relevant approvals.





On behalf of the Board of **Rimbunan Sawit Berhad (RSAWIT)**, RHB Investment Bank wishes to announce that the Disposals have been completed today following the receipt of the payment of the total balance disposal

consideration by the Vendors from MSBPSB in accordance with the terms and conditions of the CSPAs.



### **INVESTOR RELATIONS**






Pursuant to Paragraph 8.23(2) (e) of the Main Market Listing Requirements of Bursa Malaysia Securities Berhad, the Board of Directors of **Titijaya Land Berhad** 

**(TTJYA)** wishes to announce the financial assistance provided by its wholly-owned moneylending subsidiary, Titijaya Capital

Sdn. Bhd., pursuant to its ordinary course of business for the quarter ended 30 June 2024.







TAN CHONG MOTOR HOLDINGS BERHAD (12969-P)



Pursuant to paragraph 8.23(2)(e) of the Main Market Listing Requirements of Bursa Malaysia Securities Berhad, the Board of Directors of **Tan Chong Motor Holdings Berhad (TChong)** is pleased to announce the information in relation to the loans extended by TC Capital Resources Sdn. Bhd., a wholly-owned subsidiary of TCMH, in the ordinary course of its business as a licensed money lender for the second quarter ended 30 June 2024.



#### **ELK-Desa Resources Berhad** (**ELKDESA**) wishes to announce the money lending activities of its wholly owned subsidiary, ELK-Desa Capital Sdn Bhd for the quarter ended 30 June 2024.



On behalf of the Board of Directors of **Capital A Berhad (CAPITALA)**, RHB Investment Bank Berhad wishes to announce

that the Company had on 9 July 2024 submitted an application to Bursa Malaysia Securities Berhad to vary its application for an extension of time until 31 December 2024 for the Company to submit its regularisation plan to Bursa Securities. Notwithstanding that, the Board wishes to highlight that the Board endeavours to submit a regularisation plan to Bursa Securities by 30 August 2024 and that the Company together with its advisers are working closely to achieve the target submission date. For clarity, the Company has applied for additional time to submit its regularisation plan to cater for any contingencies that may cause a delay in

the submission of its regularisation plan beyond the targeted submission date.



**Disclaimer:** The information in the Investor Relations page is extracted from individual companies' announcements in www.bursamalaysia.com. The information on this page is provided as a service to readers. We assume no liability for damages resulting from or arising out of the use of such information. Whilst every effort is made to ensure accuracy, the information presented has been simplified for your reading pleasure. Readers are advised to read the original and complete filings on the Bursa Malaysia website at <a href="https://www.bursamalaysia.com/market\_information/announcements/company\_announcement">https://www.bursamalaysia.com/market\_information/announcements/company\_announcement</a>

Upcoming											
NAME OF COMPANY	OFFER OFFER	PERIOD	ISSUE PRICE (Per Ordinary Share)	LISTING SOUGHT	DATE OF LISTING						
EPB GROUP BERHAD	27 June 2024	31 July 2024	RM0.56	ACE MARKET	23 Aug 2024						
KUCINGKO BERHAD	28 June 2024	12 July 2024	RM0.30	ACE MARKET	26 July 2024						
WELL CHIP GROUP BERHAD	26 June 2024	10 July 2024	RM1.15	ACE MARKET	23 July 2024						
<b>BWYS GROUP BERHAD</b>	18 June 2024	5 July 2024	RM0.22	ACE MARKET	22 July 2024						