A Weekly e-Publication by SHAREINVESTOR

ISSUE

FRIDAY 05 JULY 2024 Via email, every Friday

Scan/Click QR to Register

MARKET SENTIMENTS

- SC Warns Public On Pre-IPO **Investment Scams**
- Malaysia, Thailand to set up joint task force to boost bilateral trade to US\$30 bil by 2027 - MITI

See more on page 29-32

ALSO

COMPANY SPOTLIGHT

SNS Network Technology Berhad

See more on page 7


MSWG

MiTech's Journey to Achieve at Least 30% Women on Board

See more on page 34-38



See more on page 19-27





06 SHARIAH HOT STOCKS

08 SHARIAH MOMENTUM UP STOCKS

10 NON SHARIAH HOT STOCKS

12 UP TRENDING STOCKS

13 VALUE STOCKS

GROWTH STOCKS

DIVIDEND STOCKS

BROKERS' CALL

LONG COMPANIES

REGIONAL MARKETS

INSIDER ACTIVITY

INVESTOR RELATIONS

SHAREINVESTOR®

An AlphaInvest Company

Invest with Knowledge

INVESTOR PLATFORMS

Director Darren Chong darren.chong@shareinvestor.com

Business Development Manager Jay Cheong

jay.cheong.@shareinvestor.com

Product & Marketing Manager Daniel Wong

daniel.wong@shareinvestor.com

ADMIN & OPERATIONS

Senior Executive Watie Nordin watie.nordin@shareinvestor.com

Executive Silas Emmanuel Joseph silas.joseph@shareinvestor.com

PROCESS AUTOMATION & DATA ANALYTICS

Data Analyst Tan Yong Sheng

INVESTOR RELATIONS

Group Managing Director & Publisher Edward Stanislaus

edward@shareinvestor.com

Senior Manager

Letticia Wong

letticia.wong@shareinvestor.com

Manager

Chairman

Aida Norzeti Talib

aida.norzeti@shareinvestor.com

Inve\$t WEEKLY

Senior Manager Advertising Sales & Marketing Mark Rodrigues mark.rodrigues@shareinvestor.com

ALPHAINVEST HOLDINGS BOARD OF DIRECTORS

Group CEO | Christopher Lee **Group COO** I Lim Dau Hee **Group MD** Shanison Lin

| Patrick Daniel



GIVE A MAN A FISH AND YOU FEED HIM FOR A DAY; TEACH A MAN TO FISH AND YOU FEED HIM FOR A LIFETIME

ShareInvestor Malaysia Sdn. Bhd.

(200001023956) (526564-M) Unit No. DF2-07-03A. Level 7, Persoft Tower, 6B Persiaran Tropicana, 47410 Petaling Jaya, Selangor Darul Ehsan.

Hotline: 603 7803 1791 Mobile : 011 6343 8939

Website: www.ShareInvestor.com.my www.alphainvestholdings.com


www.Facebook.com/ShareInvestorMalaysia

ADVERTISEMENT ENQUIRY

bulthaup takes care of the details so that you can enjoy a harmonious environment.













StromWatch Asia Tele: +65.9817.3378 Email: ll.stromasia@gmail.com





www.shareinvestor.com - market data at your fingertips



ShareInvestor WebPro (www.shareinvestor.com/my) Prices > Stock Prices > Bursa > click Stocks tab

- 1. mouse over Ranking > select Top Active > all Shariah stocks are denoted with an [S] > mouse over Column Layout > select Edit Customs > select Name > select Volume > select Last Done Price > Mouse Over Column Layout > select Custom
- 2. mouse over Ranking > select Top Turnover > all Shariah stocks are denoted with an [S] > mouse over Column Layout > select Edit Customs > select Name > select Last Done Price > select Value > Mouse Over Column Layout > select Custom
- 3. mouse over Ranking > select Top Gainers (Over 5 Trading Days) > mouse over Column Layout > select Edit Customs > select Name > select Last Done Price > select 5 Days Change > select 5 Days % Change > Mouse Over Column Layout > select Custom
- 4. mouse over Ranking > select Top Losers (Over 5 Trading
- 5. mouse over Ranking > select Top % Gainers (Over 5 Trading Days)
- 6. mouse over Ranking > select Top % Losers (Over 5 Trading

Shariah Top Actives (as at Yesterday)

Name	Price (RM)	Volume
OFB [S]	0.770	1,350,845.000
DATAPRP [S]	0.195	900,846.000
WIDAD [S]	0.060	736,687.000
JAKS [S]	0.170	709,584.000
SNS [S]	0.885	648,146.000
WCT [S]	1.020	622,947.000
JCY [S]	0.785	608,921.000
HEXCARE [S]	0.280	588,042.000
JTGROUP [S]	0.680	476,789.000
AIMFLEX [S]	0.195	472,552.000

Shariah Top Turnover (as at Yesterday)

Name	Price (RM)	Value (RM)
GAMUDA [S]	7.290	224,723,777
OFB [S]	0.770	112,826,682
SUNWAY [S]	3.950	102,573,817
TENAGA [S]	14.240	96,565,544
SUNCON [S]	4.130	83,089,980
WCT [S]	1.020	60,736,962
PMETAL [S]	5.930	58,871,403
SNS [S]	0.885	57,903,369
IHH [S]	6.330	55,533,939
JCY [S]	0.785	48,672,130

Top Gainers (over 5 Trading days as at Yesterday)

Name	Price (RM)	Change (RM)
MPI	39.700	+0.820
UTDPLT	25.000	+0.800
GAMUDA	7.290	+0.640
YTLPOWR	5.320	+0.520
NESTLE	122.000	+0.500
HUMEIND	3.630	+0.420
YTL	3.810	+0.420
GREATEC	5.510	+0.390
SUNWAY	3.950	+0.380
SUNCON	4.130	+0.350

Top % Gainers (over 5 Trading days as at Yesterday)

Name	Price (RM)	Change (%)
EAH	0.010	+100.00
HONGSENG	0.015	+50.00
XOX	0.015	+50.00
TDEX	0.075	+36.36
SKBSHUT	1.000	+36.05
ZENTECH	0.020	+33.33
CLOUDPT	1.030	+29.56
GPACKET	0.045	+28.57
MUIIND	0.090	+28.57
DATAPRP	0.195	+25.81

Top Losers (over 5 Trading days as at Yesterday)

Name	Price (RM)	Change (RM)
TOYOVEN	1.060	-0.260
GESHEN	3.160	-0.240
KLK	20.280	-0.240
CHINHIN	3.200	-0.210
DKSH	5.150	-0.200
JSB	0.705	-0.200
APB	1.590	-0.170
SUPERLN	1.090	-0.170
CHGP	2.500	-0.160
NPC	1.650	-0.150

Top % Losers (over 5 Trading days as at Yesterday)

Name	Price (RM)	Change (%)
JSB	0.705	-22.10
TOYOVEN	1.060	-19.70
CME	0.025	-16.67
XOXNET	0.025	-16.67
ALRICH	0.030	-14.29
BSLCORP	0.030	-14.29
EWINT	0.360	-14.29
SUPERLN	1.090	-13.49
CLASSITA	0.035	-12.50
AGRICOR	0.760	-11.63

Disclaimer: The information on this page is provided as a service to readers. It does not constitute financial advice and/or any investment recommendations. Past performance is not indicative of future



Bursa, NYSE, Nasdag, HKEX, SGX, IDX, SET & ASX

Get access to data from

Financial Analysis Statement

- Profit & Loss
- Balance Sheet
- Cash Flow Statement
- More than 20 Financial Ratios
- Dividend Analysis

Technical

 C² chart (Customisable & Comprehensive)

Brokers' Call

Intrinsic Value Calculator

- Stock Alert
- News & Events filtering
- Customizable column layout

FactSheet

- Key Stock Information
- Ownership
- Consensus Estimates
- Annual Report
- Historical Price
- Insider Trades

What's new on WebPro (Stable Release 12.1.0)

In our effort to keep our platform at the forefront of trading technology, we have added on some new features onto our C2 Chart in WebPro

ADDITIONAL NEW FEATURES:

- Anchor selector for AVWAP, PVAT, and PAV indicators
- Volume profile indicator by date range
- **Moving Average Cross indicator**
- Guppy Multiple Moving Average (GMMA) indicator
- GoNoGo Trend Signal indicators
- SignallQ

So what are you waiting for? Head to our platform today and check out our new trading chart features and indicators. We're confident that you'll love the improvements we've made and that they'll help you become a more successful trader.

> Click here to start your 9 days FREE trial (Valued at RM10)



Price & Volume Distribution Charts (as at Yesterday)

Technical Analysis

DEFINITION: Shariah compliant stocks with Technical Analysis showing 5-days & 10-days Moving Average Price below Yesterday's Close over past 3 days and with Volume Spike.

CHART GUIDE: Volume Distribution Chart is a statistical interpretation of the current sentiment on each stock in graphical format. The highest bar categorized as >150k is likely to be traded by institutions or super dealers, while the lowest bar categorized as <15k usually represents retail investors. "Buy Up" refers to more buyers snatching up the lots queued at selling price. "Sell Down" refers to sellers selling their shares to the buying queue





ShareInvestor WebPro > Screener > Market Screener (FA &

TA)>select BURSA>add criteria

- Technical Analysis Conditions tab select (i) Moving Average Below Close (ii) Volume Spike
- Fundamental Analysis Conditions tab >select (iii) Revenue
 Prices & Other Conditions tab > select (iv) Is Shariah Compliant
- Technical Analysis Conditions tab select (v) Moving Average
- Technical Analysis Conditions tab select (vii) Moving Average

B. Conditions (Criteria Filters)

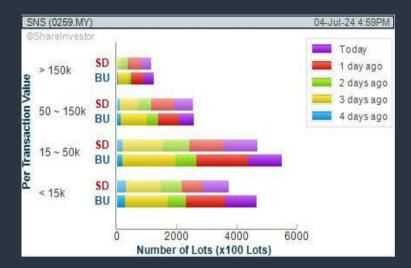
- 1. Moving Average Below Close select (MA) type (5) below close price for type (3) days
- 2. Volume Spike Volume type (1) greater than type (5) days average
- 3. Revenue ("000) select (more than) type (1) for the past select (1) financial year(s)
- 4. Is Shariah Compliant select Yes
- 5. Moving Average Below Close select (MA) type (10) below close price for type (3) days
- Last Done Price select (more than) type (0.3)
- 7. Moving Average Below Close select (EMA) type (5) below close price for type (3) days
- > click Save Template > Create New Template type (Shariah Hot Stocks) > click Create
- > click Save Template as > select Shariah Hot Stocks >
- > Sort By: Select (Vol) Select (Desc)
- > Mouse over stock name > Charts > click C2 Charts or Volume Distribution

Analysis

SNS NETWORK TECHNOLOGY BERHAD (0259)

C² Chart



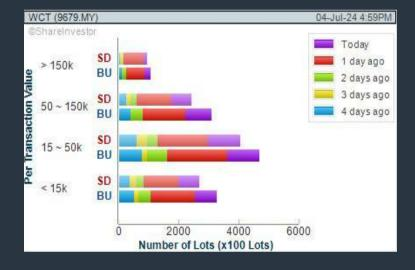


WCT HOLDINGS BERHAD (9679)

C² Chart





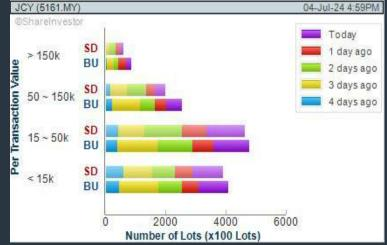


JCY INTERNATIONAL BERHAD (5161)

C² Chart







Disclaimer: The information on this page is provided as a service to readers. It does not constitute financial advice and/or any investment recommendations. Past performance is not indicative of future



COMPANY BACKGROUND

SNS Network Technology Berhad

(SNS) is principally involved in the provision of customised information and communications technology (ICT) products and solutions. The company operates through its own brands portfolio which includes iTworld, a multi-brand Apple authorized reseller; GLOO, a multi-brand ICT retail store, and JOI, which offers affordable devices to consumers.



Last (MYR): 0.885	Change: +0.005	High: 0.925	Remarks: [c] s	
	Change (%) +0.57	Low: 0.870	Tremans [6] a	
Open	0.895	Yesterday's Close	0.880	
Buy Price	0.885	Sell Price	0.890	
Buy Volume ('00)	827	Sell Volume ('00)	1,520	
Cumulative Volume ('00)	648.146	Cumulative Value	57,903,369	

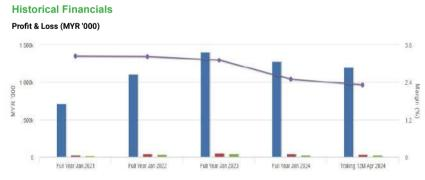
Financial Analysis

Excellent





Watch Out

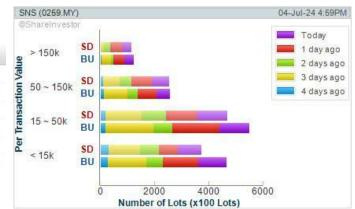


WebPro 9-Days Free Trial Registration 🛜 (worth RM10) Sign Up Now



Key Statistics with Total Shareholder Returns

Period		Dividend Received	Capital Appreciation	Total Shareholder Return	
	5 Days		+0.125	a	+16.45 %
	10 Days	140	+0.060		+7.27 %
	20 Days		+0.235	-	+36.15 %
Medium Term Return 6 N	3 Months	393	+0.515		+139.19 %
	6 Months	767	+0.650	Ref.	+276.60 %
	1 Year	190	+0.645	4	+268.75 %



Disclaimer: The information on this page is provided as a service to readers. It does not constitute financial advice and/or any investment recommendations. Past performance is not indicative of future results. We assume no liability for damages resulting from or arising out of the use of such information. It would be best if you did your own research to make your personal investment decisions wisely or consult a licenced investment advisor.

Invest

Price & Volume Distribution Charts (as at Yesterday)

Technical Analysis

DEFINITION: Shariah compliant stocks with Technical Analysis showing Bullish Momentum and Price Uptrend. The share price closed at the highest price yesterday. The typical price was higher than the previous day's typical price.

CHART GUIDE: Volume Distribution Chart is a statistical interpretation of the current sentiment on each stock in graphical format. The highest bar categorized as >150k is likely to be traded by institutions or super dealers, while the lowest bar categorized as <15k usually represents retail investors. "Buy Up" refers to more buyers snatching up the lots queued at selling price. "Sell Down" refers to sellers selling their shares to the buying queue.

SHAREINVESTOR **WEBPR** step-by-step GUIDE ShareInvestor WebPro > Screener > Market Screener (FA &

TA)>select BURSA>add criteria A. Criteria

- > click Add Criteria
- Fundamental Analysis Conditions tab >select (i) Revenue
- Technical Analysis Conditions tab select (ii) Average Volume
- Prices & Other Conditions tab > select (iii) Last Done Price Prices & Other Conditions tab > select (iii) Is Shariah Compliant
- Technical Analysis Conditions tab select (v) RSI Overbought
- Technical Analysis Conditions tab select (vi) Moving Average
- · Technical Analysis Conditions tab select (vii) CCI Overbought
- **B. Conditions (Criteria Filters)**
- 1. Revenue ("000) select (more than) type (1) for the past select (1) financial year(s)
- 2. Average Volume type (1) days average volume greater than type
- 3. Last Done Price select (more than) type (0.3)
- 4. Is Shariah Compliant select Yes 5. RSI Overbought select RSI 1 above 99 for 1 days
- 6. Moving Average Below Close select (MA) type (10) below close
- 7. CCI Overbought select CCI (2) above (0) for (1) days
- > click Save Template > Create New Template type (Shariah Momentum Up Stocks) > click Create
- click Save Template as > select Shariah Momentum Up Stocks > click Save
- > click Screen Now (may take a few minutes)
- Sort By: Select (Vol) Select (Desc)

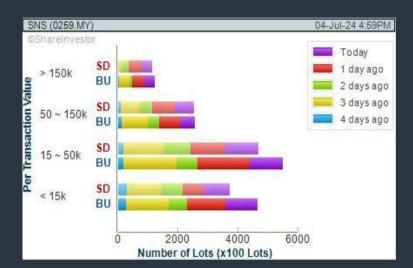
or Volume Distribution

Analysis

SNS NETWORK TECHNOLOGY BERHAD (0259)

C² Chart



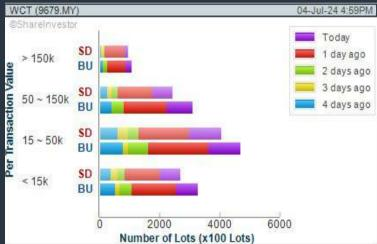


WCT HOLDINGS BERHAD (9679)

C² Chart





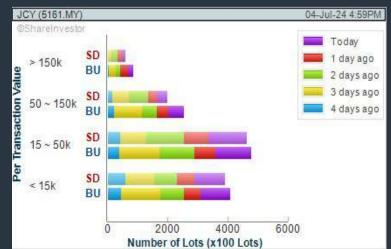


JCY INTERNATIONAL BERHAD (5161)

C² Chart







Disclaimer: The information on this page is provided as a service to readers. It does not constitute financial advice and/or any investment recommendations. Past performance is not indicative of future

MAKE BETTER TRADING STRATEGIES

SHAREINVESTOR

STATION



8 Markets Data

▶ Get access to data from Bursa, NYSE, Nasdag, HKEX, SGX, IDX, SET & ASX

Intraday Data

- Market Depth
- ▶ Trade Summary Matrix & Chart
- Times & Sales
- Intraday Market Ticker

Market Screener

- ▶ 96 criteria ranging from FA. TA, Consensus Estimate
- Real-time Data

Dynamic Chart

- ▶ Candlestick Pattern Recognition
- ▶ 111 Indicators

0

- ▶ 39 Drawing Tools
- ▶ Performance Comparison Chart

Power Frame

 Combining few Dynamic Charts together with intraday information in one frame

Technical Analysis

Fundamental Analysis

Financial Analysis Statement

- Profit & Loss
- Balance Sheet
- Cash Flow Statement
- More than 20 Financial Ratios
- Dividend Analysis

Start your 18 days FREE trial now (Valued at RM82)



FactSheet

- Key Stock Information
- Ownership
- Consensus Estimates
- Annual Report
- Historical Price
- Insider Trades





Price & Volume Distribution Charts (as at Yesterday)

Technical Analysis

DEFINITION: Stocks with Technical Analysis showing 5-days & 10-days Moving Average Price below Close over past 1 days and with Volume Spike

CHART GUIDE: Volume Distribution Chart is a statistical interpretation of the current sentiment on each stock in graphical format. The highest bar categorized as >150k is likely to be traded by institutions or super dealers, while the lowest bar categorized as <15k usually represents retail investors. "Buy Up" refers to more buyers snatching up the lots queued at selling price. "Sell Down" refers to sellers selling their shares to the buying queue.

SHAREINVESTOR **WEBPR** step-by-step **GUIDE** ShareInvestor WebPro > Screener > Market Screener (FA & TA) > select BURSA > add criteria

- > click Add Criteria
- Technical Analysis Conditions tab select (i) Moving Average Below Close (ii) Volume Spike
- · Fundamental Ánalysis Conditions tab >select (iii) Revenue · Prices & Other Conditions tab > select (iv) Is Shariah Compliant
- Technical Analysis Conditions tab select (v) Moving Average Relow Close
- Prices & Other Conditions tab > select (vi) Last Done Price
- · Technical Analysis Conditions tab select (vii) Moving Average

B. Conditions (Criteria Filters)

- . Moving Average Below Close select (MA) type (5) below close price for type (3) days
- 2. Volume Spike Volume type (1) greater than type (5) days average
- 3. Revenue ("000) select (more than) type (1) for the past select (1) financial year(s)
- 4. Is Shariah Compliant select NO
- 5. Moving Average Below Close select (MA) type (10) below close
- 6. Last Done Price select (more than) type (0.3)
 7. Moving Average Below Close select (EMA) type (5) below close
- > click Save Template > Create New Template type (Non-Shariah Hot Stocks) > click Create
- click Save Template as > select Non-Shariah Hot Stocks > click Save
- Sort By: Select (Vol.) Select (Desc.)

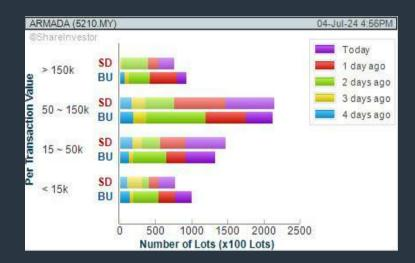
Mouse over stock name > Charts > click C2 Charts tab

BUMI ARMADA BERHAD (5210)

C² Chart



Analysis

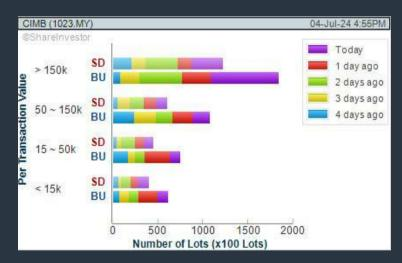


CIMB GROUP HOLDINGS BERHAD (1023)

C² Chart

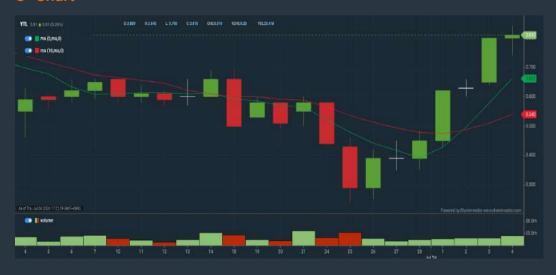




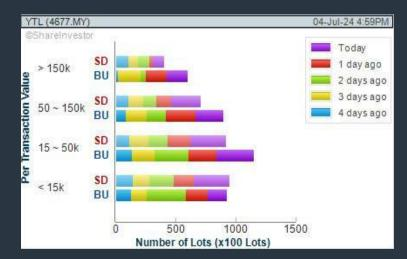


YTL CORPORATION BERHAD (4677)

C² Chart







Disclaimer: The information on this page is provided as a service to readers. It does not constitute financial advice and/or any investment recommendations. Past performance is not indicative of future







The Gardens Mall, Mid Valley City, Lot S-236 & 237 Lingkaran Syed Putra, 59200 Kuala Lumpur T. +603 2282 9088 | living@xtrafurniture.com | xtrafurniture.com ◆ XTRAfurniture | ◆ xtrafurnituremsia



Price & Volume Distribution Charts (Over 3 trading days as at Yesterday)

Technical Analysis

DEFINITION: Stocks with Technical Analysis showing Bullish Momentum and Price Uptrend

CHART GUIDE: Volume Distribution Chart is a statistical interpretation of the current sentiment on each stock in graphical format. The highest bar categorized as >150k is likely to be traded by institutions or super dealers, while the lowest bar categorized as <15k usually represents retail investors. "Buy Up" refers to more buyers snatching up the lots queued at selling price. "Sell Down" refers to sellers selling their shares to the buying queue.

SHAREINVESTOR **WEBPR** step-by-step

ShareInvestor WebPro > Screener > Market Screener (FA & TA) > select BURSA > add criteria

- > click Add Criteria
- Fundamental Analysis Conditions tab >select (i) Revenue
- · Technical Analysis Conditions tab select (ii) Moving Average
- Technical Analysis Conditions tab select (iii) Average Volume Prices & Other Conditions tab > select (iv) Last Done Price
- Technical Analysis Conditions tab select (v) Moving Average
- Technical Analysis Conditions tab select (v) Moving Average

B. Conditions

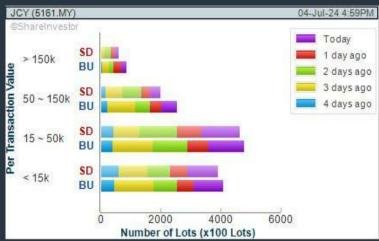
- 1. Revenue select (more than) type (1) for the past select (1) financial
- 2. Moving Average Below Close select (MA) type (20) below close price for type (1) days
- 3. Average Volume type (5) days average volume type (10000) lots 4. Last Done Price - select (more than) type (0.3)
- 5. Moving Average Below Close select (MA) type (10) below close
- 6. Moving Average Bullish Crossover select (MA) type (5) crossed above select (MA) type (10)
- > click Save Template > Create New Template type (Non-Shariah Up-Trending Stocks) > click Create Click Save Template As > select Non-Shariah Up Trending
- > click Screen Now (may take a few minutes) Sort By: Select (Vol) Select (Desc)
- Mouse over stock name > Charts > click C2 Charts tab

JCY INTERNATIONAL BERHAD (5161)

C² Chart





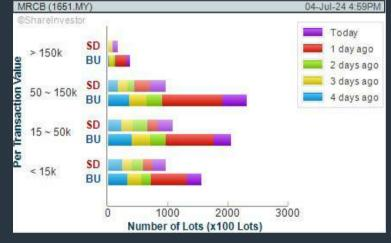


MALAYSIAN RESOURCES CORPORATION BERHAD (1651)



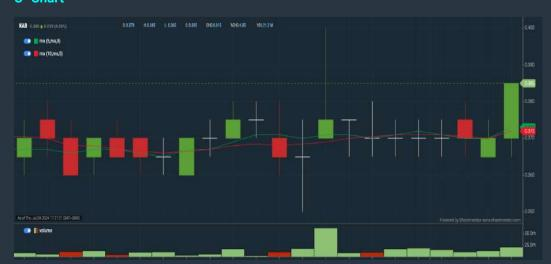




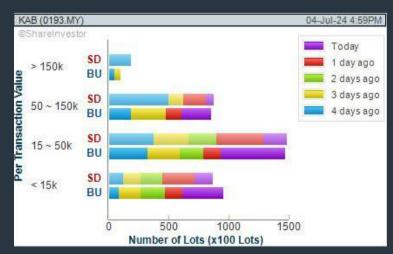


KINERGY ADVANCEMENT BERHAD (0193)

C² Chart







Disclaimer: The information on this page is provided as a service to readers. It does not constitute financial advice and/or any investment recommendations. Past performance is not indicative of future



Price & Total Shareholder Return (as at Yesterday)

Fundamental Analysis

DEFINITION: Share price of a company trading at a lower price as compared to its fundamentals (FA) such as financial performance and dividend, allowing it to be attractive to value investors.

CHART GUIDE: Total Shareholder Return (TSR) combines share price appreciation and dividend distributions paid to show the total return to the shareholder expressed as a percentage.



ShareInvestor WebPro > Screener > Market Screener (FA & TA) >

select BURSA > add criteria

- > click Add Criteria
- · Fundamental Analysis Conditions tab (i) Price Earnings Ratio
- · Fundamental Analysis Conditions tab >select (ii) CAGR of Net Earn-
- Fundamental Analysis Conditions tab >select (iii) Net Debt To Equity • Fundamental Analysis Conditions tab >select (iv) Return On Equity

B. Conditions

- 1. Price Earnings Ratio select (less than) type (15) times now 2. CAGR of Net Earnings - select (more than) type (10) % for the past type (3) financial year(s)
- 3. Net Debt To Equity select (less than) type (1) for the past
- select (1) financial year(s)
- 4. Return On Equity (ROE) select (more than) type (10) % for the past select (1) financial year(s)
- > click Save Template > Create New Template type (Value Stock) > click Create
- > click Save Template as > select Value Companies >
- > click Screen Now (may take a few minutes)
- Sort by: Select (PE Ratio) Select (Ascending) > Mouse over stock name > Factsheet > looking for
- Total Shareholder Return

SYNERGY HOUSE BERHAD (0279)

C² Chart



Analysis



AJINOMOTO (M) BERHAD (2658)

C² Chart





Period		Olvidend Received	Capital Appreciation	Total Shareholder Return	
	5 Days	(à	-0 141		4.8%
Short Term Return	10 Days		-0.428		2.61%
	20 Oays		-0.520		-3,31%
Medium Term Return	3 Norths		-1.122	_	-41.19 N
	6 Norths		+1.134	1000	+8.03 %
	1 Year		+2.022	-	+15.27 9
	2 Yests		44,848		+46.561
Long Term Return	3 Years	0.383	+1312		+12.151
	5 Years	1.346	-0.305	-	+6769-9
Annualised Return	Annualised				+1.30 %

TEO SENG CAPITAL BERHAD (7252)

C² Chart





Period		Ofridend Received	Copital Appreciation	Total Shareholder Return	
	5 Days	- 6	+1/000	ı	+1.74%
Short Term Return	19 Days		+0.070	i i	44.17%
	21 Days	8	+9.010		+0.57%
Medium Term Return	3 Worths		4.90		8.38 N
	6 Worths	31	+1.124		+0.63 %
	1 Year	*	+1.904		+84.99 %
Long Torm Roturn	2 Years	8	+11.991		+130.57 5
	3 Years		+1.021		+140.055
	5 Years	0.618	+8.518		*44.43 %
innuslised Return	Annualised	*			-7.64%

Disclaimer: The information on this page is provided as a service to readers. It does not constitute financial advice and/or any investment recommendations. Past performance is not indicative of future



Price & Total Shareholder Return (as at Yesterday)

Fundamental Analysis

DEFINITION: Company revenue is growing and making good quality of earnings with positive Free Cash Flow.

CHART GUIDE: Total Shareholder Return (TSR) combines share price appreciation and distributions paid to show the total return to the shareholder expressed as a percentage.



ShareInvestor WebPro > Screener > Market Screener (FA & TA) > select BURSA > add criteria

- A.Criteria
- 1.Fundamental Analysis Conditions tab >select (i) Free Cash Flow, (ii) Revenue Growth, (iii) Gross Profit (Earnings) Margin, (iv) Quality of Earnings, (v) Total Shareholder Returns,
- > click Add Criteria
- 2. Fundamental Analysis Conditions tab > select (vi) Total Shareholder Returns
- > click Add Criteria

B.Conditions (Criteria Filters)

- 1.Free Cash Flow select (more than) type (1) for the past select (1) financial year(s)
- 2. Revenue Growth select (more than) type (1) for the past select (1) financial year(s)
- 3.Gross Profit (Earnings) Margin select (more than) type (30) % for the past select (1) financial year(s)
- 4.Quality of Earnings select (more than) type (1) for the past select (1) financial year(s) 5.Total Shareholder Return - - select (more than) type (5) % for the
- past select (3) financial year(s)
- 6. Total Shareholder Return - select (more than) type (5) % for the past select (5) financial year(s)
- > click Save Template > Create New Template type (Growth Companies) > click Create
- > click Save Template as > select Growth Companies > click Save
- > click Screen Now (may take a few minutes)
- > Sort By: Select (Revenue Growth) Select (Desc)
- > Mouse over stock name > Factsheet > looking for **Total Shareholder Return**

SL INNOVATION CAPITAL BERHAD (03008)








MALAYSIA AIRPORTS HOLDINGS BERHAD (5014)







Period		Dividend Received	Capital Approciation	Total Shareholder Return	
	5 Days		+1.401		+0.173
Short Term Return	10 Вауз		-+0.100	Į.	*1.015
	20 Days	es.	9.5		15
Medium Term Return	1 Months		+0.250	1	+2.563
	6 Months		+2.590		-34.23
	1 Year		+1/090		+44.72
Long Term Return	2 Years	01	+1.710	W.	+50.98
	3 Vears		+3.913	(C	+64.78
	5 Years	0.100	+1.200		+14.77
Annualised Return	Annualised	e.		1	+2.793

PGF CAPITAL BERHAD (8117)





Period		Dividend Capital Received Appreciation		Total Shareholder Return	
	5 Days		+1.039		+1.38 %
Short Term Return	18 Days		-0.130	ı	5.58%
	28 Days	*	+0.320	l l	+17.02
Medium Term Return	3 Weet's	¥	+0.380		+20.88
	6 Norths	8	+2 880		+66.67
	1 Year	*	+0.940	_	+74.98
	2 Years		+1215		+123.35
ong Term Return	3 Years	**	+1,635		+209.36
	5 Years	4	+1,883		+594.04
Annualised Return	Annualised	-			-47.32



Price & Total Shareholder Return (as at Yesterday)

Fundamental Analysis

DEFINITION: Company is paying out dividend with low or moderate leverage.

CHART GUIDE: Total Shareholder Return (TSR) combines share price appreciation and distributions paid to show the total return to the shareholder expressed as a percentage.





ShareInvestor WebPro > Screener > Market Screener (FA & TA) > select BURSA > add criteria

A. Criteria

- > click Add Criteria
- Fundamental Analysis Conditions tab >select (i) Dividend Yield Fundamental Analysis Conditions tab >select (ii) Dividend Payout
- (Historical) Fundamental Analysis Conditions tab >select (iii) Total Debt To
- Equity
- Fundamental Analysis Conditions tab >select (iv) Total Shareholder Returns
- Fundamental Analysis Conditions tab >select (v) Total Shareholder Returns
- Fundamental Analysis Conditions tab / >select (vi) CAGR of Dividend Per Share
- Fundamental Analysis Conditions tab >select (vii) CAGR of Dividend Per Share

B. Conditions (Criteria Filters)

- 1. Dividend Yield select (more than) type (1) % for the past select (1)
- 2. Dividend Payout (Historical) select (between) type (0.5) to type (1) times for the past select (1) financial year(s)
- 3. Total Debt to Equity select (less than) type (1) for the past select (1) financial year(s)
- 4. Total Shareholder Return - select (more than) type (5) % for the past select (3) financial year(s)
- 5. Total Shareholder Return - select (more than) type (5) % for the past select (5) financial year(s)
- 6. CAGR of Dividend Per Share - select (less than) type
- (30) % for the past select (5) financial year(s)
 7. CAGR of Dividend Per Share – select (more than)
- type (1) % for the past select (5) financial year(s)
- > click Save Template > Create New Template type (Dividend Companies) > click Create
- > click Save Template as > select Dividend Companies >
- > click Screen Now (may take a few minutes)
- > Sort By: Select (Dividend Yield) Select (Desc)
- > Mouse over stock name > Factsheet > looking for Total Shareholder Return

AMWAY (M) HOLDINGS BERHAD (6351)

C² Chart



Analysis



CSC STEEL HOLDINGS BERHAD (5094)

C² Chart







TA ANN HOLDINGS BERHAD (5012)

C² Chart





reriod		Dividend Received	Capital Appreciation	Total Shareholder Return	
	5 Doys		+0.080	1	+2.11.5
Short Term Return	10 Days		-1 020	Į.	-0.51 %
	20 Days	100	-0.130		3.24%
Nedium Term Return	3 Worths	197	-0.210		5.83
	6 Worths	870	+0.428	-	+12.14
	1 Year		+0.466	-	+14.451
Long Term Return	2 Years		+0.248		+6.59 %
	3 Years	0.300	+1.310		+足折
	6 Years	0.500	+1.680	A.	+90.401
Annualised Return	Annualised	525	188		+13.751

Disclaimer: The information on this page is provided as a service to readers. It does not constitute financial advice and/or any investment recommendations. Past performance is not indicative of future

BROKERS' CALL

FRIDAY JULY 05 2024 Invest | 16

Week: 28 June 2024 - 4 July 2024



BIMB SECURITIES SDN BHD See More Mah Sing Group Berhad (8583) Sapura Energy Berhad (5218) RM2.07 Call Target Price Release Date RM0.06 RM1.00 RM1.00 RM1.00 RM1.10 RM1.10 RM1.10 RM1.10 RM1.10 RM1.10 RM1.10 RM1.53 RM1.54 RM1.55 RM1.57 RM1					
Buy RM14.55	AMINVESTMENT BANK	See More	Call	Target Price	Release Date
RM4.36	Kuala Lumpur Kepong Berhad (2445)		BUY	RM25.20	03 Jul 2024
APEX	Tenaga Nasional Bhd (5347)		BUY	RM14.55	01 Jul 2024
BIMB SECURITIES SDN BHD See More Call Target Price Release Date	Inari Amertron Berhad (0166)		BUY	RM4.36	28 Jun 2024
BIMB SECURITIES SDN BHD See More Call Target Price Release Date					
BIMB SECURITIES SDN BHD See More Call Target Price Release Date Mah Sing Group Berhad (8583) BUY RM2.07 04 Jul 2024 Sapura Energy Berhad (5218) KENANGA See More Call Target Price Release Date CIMB Berhad (5064) Mah Sing Group Berhad (8583) MARKET PERFORM RM1.88 04 Jul 2024 Karex Berhad (5247) OUTPERFORM RM1.10 03 Jul 2024 Telekom Malaysia Berhad (4863) MIDF See More Call Target Price Release Date Mah Sing Group Berhad (8583) MARKET PERFORM RM1.10 03 Jul 2024 Telekom Malaysia Berhad (4863) MIDF See More Call Target Price Release Date Mah Sing Group Berhad (8583) BUY RM1.97 04 Jul 2024 WCT Holdings Berhad (9679) NEUTRAL RM0.97 04 Jul 2024 Petronas Dagangan Berhad (5861) BUY RM24.91 03 Jul 2024 Telekom Malaysia Berhad (4863) NEUTRAL RM7.03 02 Jul 2024 UOB KAYHIAN See More Call Target Price Release Date Econpile Holdings Berhad (6253) BUY RM0.435 03 Jul 2024 Tiarmna Holdings Berhad (6939) BUY RM1.39 03 Jul 2024 Innoprise Plantations Berhad (6262) BUY RM1.64 02 Jul 2024	APEX	See More	Call	Target Price	Release Date
BUY RM2.07 04 Jul 2024	Kim Loong Resources Berhad (5027)		BUY	RM2.34	28 Jun 2024
BUY RM2.07 04 Jul 2024					
TRADING BUY RM0.06 28 Jun 2024	BIMB SECURITIES SDN BHE	See More	Call	Target Price	Release Date
KENANGA See More Call Target Price Release Date CIMB Berhad (5064) OUTPERFORM RM7.60 04 Jul 2024 Mah Sing Group Berhad (8583) MARKET PERFORM RM1.88 04 Jul 2024 Karex Berhad (5247) OUTPERFORM RM1.10 03 Jul 2024 Telekom Malaysia Berhad (4863) OUTPERFORM RM7.53 02 Jul 2024 MIDF See More Call Target Price Release Date Mah Sing Group Berhad (8583) BUY RM1.97 04 Jul 2024 WCT Holdings Berhad (9679) NEUTRAL RM0.97 04 Jul 2024 Petronas Dagangan Berhad (5861) BUY RM24.91 03 Jul 2024 Telekom Malaysia Berhad (4863) NEUTRAL RM7.03 02 Jul 2024 UOB KAYHIAN See More Call Target Price Release Date Econpile Holdings Berhad (5253) BUY RM0.435 03 Jul 2024 Fiamma Holdings Berhad (6939) BUY RM1.39 03 Jul 2024 Innoprise Plantations Berhad (6262) BUY RM1.64 02 Jul 2024 <td>Mah Sing Group Berhad (8583)</td> <td></td> <td>BUY</td> <td>RM2.07</td> <td>04 Jul 2024</td>	Mah Sing Group Berhad (8583)		BUY	RM2.07	04 Jul 2024
CIMB Berhad (5064) Mah Sing Group Berhad (8583) MARKET PERFORM RM1.88 04 Jul 2024 Karex Berhad (5247) OUTPERFORM RM1.10 03 Jul 2024 Telekom Malaysia Berhad (4863) OUTPERFORM RM7.53 02 Jul 2024 MIDF Call Target Price Release Date Mah Sing Group Berhad (8583) BUY RM1.97 04 Jul 2024 WCT Holdings Berhad (9679) NEUTRAL RM0.97 O4 Jul 2024 Petronas Dagangan Berhad (5861) BUY RM24.91 O3 Jul 2024 Telekom Malaysia Berhad (4863) NEUTRAL RM7.03 02 Jul 2024 UOB KAYHIAN See More Call Target Price Release Date Call Target Price Release Date BUY RM24.91 O3 Jul 2024 BUY RM24.91 O3 Jul 2024 WCT Holdings Berhad (4863) NEUTRAL RM7.03 O2 Jul 2024 BUY RM1.39 O3 Jul 2024 Fiamma Holdings Berhad (6939) BUY RM1.39 O3 Jul 2024 Innoprise Plantations Berhad (6262) BUY RM1.64 O2 Jul 2024	Sapura Energy Berhad (5218)		TRADING BUY	RM0.06	28 Jun 2024
CIMB Berhad (5064) Mah Sing Group Berhad (8583) MARKET PERFORM RM1.88 04 Jul 2024 Karex Berhad (5247) OUTPERFORM RM1.10 03 Jul 2024 Telekom Malaysia Berhad (4863) OUTPERFORM RM7.53 02 Jul 2024 MIDF Call Target Price Release Date Mah Sing Group Berhad (8583) BUY RM1.97 04 Jul 2024 WCT Holdings Berhad (9679) NEUTRAL RM0.97 O4 Jul 2024 Petronas Dagangan Berhad (5861) BUY RM24.91 O3 Jul 2024 Telekom Malaysia Berhad (4863) NEUTRAL RM7.03 02 Jul 2024 UOB KAYHIAN See More Call Target Price Release Date Call Target Price Release Date BUY RM24.91 O3 Jul 2024 BUY RM24.91 O3 Jul 2024 WCT Holdings Berhad (4863) NEUTRAL RM7.03 O2 Jul 2024 BUY RM1.39 O3 Jul 2024 Fiamma Holdings Berhad (6939) BUY RM1.39 O3 Jul 2024 Innoprise Plantations Berhad (6262) BUY RM1.64 O2 Jul 2024					
Mah Sing Group Berhad (8583) MARKET PERFORM RM1.88 04 Jul 2024 Karex Berhad (5247) OUTPERFORM RM1.10 03 Jul 2024 Telekom Malaysia Berhad (4863) OUTPERFORM RM7.53 02 Jul 2024 MIDF See More Call Target Price Release Date Mah Sing Group Berhad (8583) BUY RM1.97 04 Jul 2024 WCT Holdings Berhad (9679) NEUTRAL RM0.97 04 Jul 2024 Petronas Dagangan Berhad (5861) BUY RM24.91 03 Jul 2024 Telekom Malaysia Berhad (4863) NEUTRAL RM7.03 02 Jul 2024 UOB KAYHIAN See More Call Target Price Release Date Econpile Holdings Berhad (5253) BUY RM0.435 03 Jul 2024 Fiamma Holdings Berhad (6939) BUY RM1.39 03 Jul 2024 Innoprise Plantations Berhad (6262) BUY RM1.64 02 Jul 2024	KENANGA	See More	Call	Target Price	Release Date
Karex Berhad (5247) OUTPERFORM RM1.10 03 Jul 2024 Telekom Malaysia Berhad (4863) OUTPERFORM RM7.53 02 Jul 2024 MIDF See More Call Target Price Release Date Mah Sing Group Berhad (8583) BUY RM1.97 04 Jul 2024 WCT Holdings Berhad (9679) NEUTRAL RM0.97 04 Jul 2024 Petronas Dagangan Berhad (5861) BUY RM24.91 03 Jul 2024 Telekom Malaysia Berhad (4863) NEUTRAL RM7.03 02 Jul 2024 UOB KAYHIAN See More Call Target Price Release Date Econpile Holdings Berhad (5253) BUY RM0.435 03 Jul 2024 Fiamma Holdings Berhad (6939) BUY RM1.39 03 Jul 2024 Innoprise Plantations Berhad (6262) BUY RM1.64 02 Jul 2024	CIMB Berhad (5064)		OUTPERFORM	RM7.60	04 Jul 2024
MIDF See More Call Target Price Release Date Mah Sing Group Berhad (8583) BUY RM1.97 04 Jul 2024 WCT Holdings Berhad (9679) NEUTRAL RM0.97 04 Jul 2024 Petronas Dagangan Berhad (5861) BUY RM24.91 03 Jul 2024 Telekom Malaysia Berhad (4863) NEUTRAL RM7.03 02 Jul 2024 UOB KAYHIAN See More Call Target Price Release Date Econpile Holdings Berhad (5253) BUY RM0.435 03 Jul 2024 Fiamma Holdings Berhad (6939) BUY RM1.39 03 Jul 2024 Innoprise Plantations Berhad (6262) BUY RM1.64 02 Jul 2024	Mah Sing Group Berhad (8583)		MARKET PERFORM	RM1.88	04 Jul 2024
MIDF See More Call Target Price Release Date Mah Sing Group Berhad (8583) BUY RM1.97 04 Jul 2024 WCT Holdings Berhad (9679) NEUTRAL RM0.97 04 Jul 2024 Petronas Dagangan Berhad (5861) BUY RM24.91 03 Jul 2024 Telekom Malaysia Berhad (4863) NEUTRAL RM7.03 02 Jul 2024 UOB KAYHIAN See More Call Target Price Release Date Econpile Holdings Berhad (5253) BUY RM0.435 03 Jul 2024 Fiamma Holdings Berhad (6939) BUY RM1.39 03 Jul 2024 Innoprise Plantations Berhad (6262) BUY RM1.64 02 Jul 2024	Karex Berhad (5247)		OUTPERFORM	RM1.10	03 Jul 2024
Mah Sing Group Berhad (8583) WCT Holdings Berhad (9679) Petronas Dagangan Berhad (5861) Telekom Malaysia Berhad (4863) BUY RM24.91 RM7.03 O2 Jul 2024 RM7.03 O2 Jul 2024 Call Target Price Release Date Econpile Holdings Berhad (5253) BUY RM0.435 O3 Jul 2024 Fiamma Holdings Berhad (6939) BUY RM1.39 O3 Jul 2024 Innoprise Plantations Berhad (6262) BUY RM1.64 O2 Jul 2024	Telekom Malaysia Berhad (4863)		OUTPERFORM	RM7.53	02 Jul 2024
Mah Sing Group Berhad (8583) WCT Holdings Berhad (9679) Petronas Dagangan Berhad (5861) Telekom Malaysia Berhad (4863) BUY RM24.91 RM7.03 O2 Jul 2024 RM7.03 O2 Jul 2024 Call Target Price Release Date Econpile Holdings Berhad (5253) BUY RM0.435 O3 Jul 2024 Fiamma Holdings Berhad (6939) BUY RM1.39 O3 Jul 2024 Innoprise Plantations Berhad (6262) BUY RM1.64 O2 Jul 2024					
WCT Holdings Berhad (9679) Petronas Dagangan Berhad (5861) Telekom Malaysia Berhad (4863) NEUTRAL RM24.91 RM24.91 O3 Jul 2024 RM7.03 O2 Jul 2024 RM7.03 O2 Jul 2024 Call Target Price Release Date Econpile Holdings Berhad (5253) BUY RM0.435 O3 Jul 2024 Fiamma Holdings Berhad (6939) BUY RM1.39 O3 Jul 2024 Innoprise Plantations Berhad (6262) BUY RM1.64 O2 Jul 2024	MIDF	See More	Call	Target Price	Release Date
Petronas Dagangan Berhad (5861) Telekom Malaysia Berhad (4863) BUY RM24.91 RM7.03 02 Jul 2024 RM7.03 02 Jul 2024 Call Target Price Release Date Econpile Holdings Berhad (5253) BUY RM0.435 03 Jul 2024 Fiamma Holdings Berhad (6939) BUY RM1.39 03 Jul 2024 Innoprise Plantations Berhad (6262) BUY RM1.64 02 Jul 2024	Mah Sing Group Berhad (8583)		BUY	RM1.97	04 Jul 2024
Telekom Malaysia Berhad (4863) NEUTRAL RM7.03 02 Jul 2024 Target Price Release Date Econpile Holdings Berhad (5253) BUY RM0.435 03 Jul 2024 Fiamma Holdings Berhad (6939) BUY RM1.39 03 Jul 2024 Innoprise Plantations Berhad (6262) BUY RM1.64 02 Jul 2024	WCT Holdings Berhad (9679)		NEUTRAL	RM0.97	04 Jul 2024
UOB KAYHIAN See More Call Target Price Release Date Econpile Holdings Berhad (5253) BUY RM0.435 03 Jul 2024 Fiamma Holdings Berhad (6939) BUY RM1.39 03 Jul 2024 Innoprise Plantations Berhad (6262) BUY RM1.64 02 Jul 2024	Petronas Dagangan Berhad (5861)		BUY	RM24.91	03 Jul 2024
Econpile Holdings Berhad (5253) BUY RM0.435 03 Jul 2024 Fiamma Holdings Berhad (6939) BUY RM1.39 03 Jul 2024 Innoprise Plantations Berhad (6262) BUY RM1.64 02 Jul 2024	Telekom Malaysia Berhad (4863)		NEUTRAL	RM7.03	02 Jul 2024
Econpile Holdings Berhad (5253) BUY RM0.435 03 Jul 2024 Fiamma Holdings Berhad (6939) BUY RM1.39 03 Jul 2024 Innoprise Plantations Berhad (6262) BUY RM1.64 02 Jul 2024					
Fiamma Holdings Berhad (6939) BUY RM1.39 03 Jul 2024 Innoprise Plantations Berhad (6262) BUY RM1.64 02 Jul 2024	UOB KAYHIAN	See More	Call	Target Price	Release Date
Innoprise Plantations Berhad (6262) BUY RM1.64 02 Jul 2024	Econpile Holdings Berhad (5253)		BUY	RM0.435	03 Jul 2024
	Fiamma Holdings Berhad (6939)		BUY	RM1.39	03 Jul 2024
Sunway Construction Berhad (6777) BUY RM4.32 01 Jul 2024	Innoprise Plantations Berhad (6262)		BUY	RM1.64	02 Jul 2024
	Sunway Construction Berhad (6777)		BUY	RM4.32	01 Jul 2024

LONG COMPANIES

FRIDAY JULY 05 2024

DEFINITION: Top 8 stocks with Technical Analysis plus Pattern Matching by 60 pre-defined indicators by the system showing a higher probability of bullish sentiment on the share price.



ShareInvestor WebPro > Screener > Predefined TA Screens > select market BURSA > Most Long Signals > click Scan Results or mouse over each company



GFM SERVICES BERHAD (0039.MY)

GFM

Price updated at 04 Jul 2024 16:59

Volume: 197,041 Change: -0.090 Last: **0.345** Change (%): -20.69 Range: **0.335 - 0.360**

TA Scanner Results based on historical data up to 04 Jul 2024

Condition	Signal	Explanation
Bollinger Band: Bullish Long Term Volatility Breakout and Trending	Long	1. Close price above upper bollinger band(33,1). 2. Volume above average volume(50). 3. Average volume(50) is above 300,000.
Bollinger Band: Bullish Short Term Volatility Breakout and Trending	Long	 Close price above upper bollinger band(33,1). Volume above average volume(10). Average volume(10) is above 300,000.
Bollinger Band: High Above Upper Bollinger Band	Neutral	1. High above upper bollinger band(14,2). 2. Average volume(5) is above 100,000.
Donchian Channels: High Above Upper Donchian Channels	Long	High crossed above the upper Donchian Channel (14,4)
MA: Short Term Bullish Moving Average Crossover	Long	MA(10) crossed above MA(15) within the last 1 day.
MACD: Bullish MACD Crossover	Long	1. MACD(12,26) diff line crossed above the MACD(12,26) signal line. 2. MACD Histogram(12,26) is above 0.
Parabolic SAR: Bearish Parabolic SAR Reversal	Neutral	Parabolic SAR 1 day ago above close price 1 day ago for the last 5 days. Parabolic SAR below close price
Price: New 52 Week High	Long	1. Stock reach a new 52 week high. 2. Average volume(30) is above 50000.
Volume: 10 Days large value Buy Up trade	Long	1. 150K value Buy Up greater than Sell Down by 20% for 10 days. 2. 50K-100K value Buy Up greater than Sell Down by 20% for 10 days. 3. Average volume(10) is above 1000000
Volume: 5 Days large value Buy Up trade	Long	1. 150K value Buy Up greater than Sell Down by 20% for 5 days. 2. 50K-100K value Buy Up greater than Sell Down by 20% for 5 days. 3. Average volume(10) is above 1000000
Williams %R: Bearish Williams %R	Short	1. Williams %R(26) between 0 and -20. 2. Average volume(5) is above 100,000.



SUNWAY CONSTRUCTION GROUP BERHAD (5263.MY)

SUNCON

Price updated at 04 Jul 2024 16:59

Last: 4.130	Change: -0.030	Volume: 208,152
Last: 4.130	Change (%): -0.72	Range: 3.800 - 4.190

TA Scanner Results based on historical data up to 04 Jul 2024

Condition	Signal	Explanation
Bollinger Band: High Above Upper Bollinger Band	Neutral	 High above upper bollinger band(14,2). Average volume(5) is above 100,000.
Donchian Channels: High Above Upper Donchian Channels	Long	High crossed above the upper Donchian Channel(14,4)
MACD: Bullish MACD Crossover	Long	 MACD(12,26) diff line crossed above the MACD(12,26) signal line. MACD Histogram(12,26) is above 0.
Price: New 52 Week High	Long	 Stock reach a new 52 week high. Average volume(30) is above 50000.
Volume: 10 Days large value Buy Up trade	Long	 1. 150K value Buy Up greater than Sell Down by 20% for 10 days. 2. 50K-100K value Buy Up greater than Sell Down by 20% for 10 days. 3. Average volume(10) is above 1000000
Volume: 5 Days large value Buy Up trade	Long	1. 150K value Buy Up greater than Sell Down by 20% for 5 days. 2. 50K-100K value Buy Up greater than Sell Down by 20% for 5 days. 3. Average volume(10) is above 1000000
Williams %R: Bearish Williams %R	Short	1. Williams %R(26) between 0 and -20. 2. Average volume(5) is above 100,000.

KERJAYA PROSPEK GROUP BERHAD (7161.MY)

KERJAYA

Price updated at 04 Jul 2024 16:50

Last: 0.970	Change: -0.020	Volume: 9,836
Last: U.9/U	Change (%): -1.02	Range: 1.950 - 2.000

TA Scanner Results based on historical data up to 04 Jul 2024

Condition	Signal	Explanation
Bollinger Band: Bullish Long Term Volatility Breakout and Trending	Long	 Close price above upper bollinger band(33,1). Volume above average volume(50). Average volume(50) is above 300,000.
Bollinger Band: Bullish Short Term Volatility Breakout and Trending	Long	 Close price above upper bollinger band(33,1). Volume above average volume(10). Average volume(10) is above 300,000.
Bollinger Band: High Above Upper Bollinger Band	Neutral	 High above upper bollinger band(14,2). Average volume(5) is above 100,000.
Donchian Channels: High Above Upper Donchian Channels	Long	High crossed above the upper Donchian Channel(14,4)
MACD: Bullish MACD Crossover	Long	 MACD(12,26) diff line crossed above the MACD(12,26) signal line. MACD Histogram(12,26) is above 0.
Parabolic SAR: Bearish Parabolic SAR Reversal	Neutral	 Parabolic SAR 1 day ago above close price 1 day ago for the last 5 days. Parabolic SAR below close price
Price: New 52 Week High	Long	 Stock reach a new 52 week high. Average volume(30) is above 50000.
RSI: Short Term RSI 50 Bullish Crossover	Long	1. RSI(20) crossed above 50 within the last 1 day and RSI(20) 1 day ago below 50 for the last 5 days. 2. Volume above average volume(125). 3. Average volume(5) is above 100,000.
Williams %R: Bearish Williams %R	Short	 Williams %R(26) between 0 and -20. Average volume(5) is above 100,000.



SKB SHUTTERS CORPORATION BERHAD (7115.MY)

SKBSHUT

Price updated at 04 Jul 2024 16:59

Last: 1.000	Change: +0.105	Volume: 114,763
Last: 1.000	Change (%): +11.73	Range: 0.865 - 1.060

Condition	Signal	Explanation
Bollinger Band: High Above Upper Bollinger Band	Neutral	 High above upper bollinger band(14,2). Average volume(5) is above 100,000.
Candlestick: Bullish Engulfing	Long	Bullish: Engulfing
Donchian Channels: High Above Upper Donchian Channels	Long	High crossed above the upper Donchian Channel (14,4)
MA: Short Term Bullish Moving Average Crossover	Long	MA(10) crossed above MA(15) within the last 1 day.
Price: New 52 Week High	Long	 Stock reach a new 52 week high. Average volume(30) is above 50000.
Volume: 10 Days large value Buy Up trade	Long	1. 150K value Buy Up greater than Sell Down by 20% for 10 days. 2. 50K-100K value Buy Up greater than Sell Down by 20% for 10 days. 3. Average volume(10) is above 1000000
Volume: 5 Days large value Buy Up trade	Long	 1. 150K value Buy Up greater than Sell Down by 20% for 5 days. 2. 50K-100K value Buy Up greater than Sell Down by 20% for 5 days. 3. Average volume(10) is above 1000000
Volume: Volume Spike	Long	 Volume is more than 500% above average volume(10). Volume above 200000. Close price above 0.10
Williams %R: Bearish Williams %R	Short	1. Williams %R(26) between 0 and -20. 2. Average volume(5) is above 100,000.





AIMFLEX BERHAD (0209.MY)

AIMFLEX

Price updated at 04 Jul 2024 16:57

Volume: **472,552** Change: **-0.005** Last: **0.195** Range: **0.190 - 0.205** Change (%): -2.50

TA Scanner Results based on historical data up to 04 Jul 2024

Condition	Signal	Explanation
Bollinger Band: Bullish Long Term Volatility Breakout and Trending	Long	 Close price above upper bollinger band(33,1). Volume above average volume(50). Average volume(50) is above 300,000.
Bollinger Band: Bullish Short Term Volatility Breakout and Trending	Long	 Close price above upper bollinger band(33,1). Volume above average volume(10). Average volume(10) is above 300,000.
Bollinger Band: High Above Upper Bollinger Band	Neutral	 High above upper bollinger band(14,2). Average volume(5) is above 100,000.
Donchian Channels: High Above Upper Donchian Channels	Long	High crossed above the upper Donchian Channel(14,4)
MACD: Bullish MACD Crossover	Long	 MACD(12,26) diff line crossed above the MACD(12,26) signal line. MACD Histogram(12,26) is above 0.
Volume: Volume Spike	Long	 Volume is more than 500% above average volume(10). Volume above 200000. Close price above 0.10
Williams %R: Bearish Williams %R	Short	1. Williams %R(26) between 0 and -20. 2. Average volume(5) is above 100,000.



MISC BERHAD (3816.MY)

MISC

Price updated at 04 Jul 2024 16:55

Volume: **40,434** Change: **-0.060** Last: **8.840** Range: **8.780 - 8.920** Change (%): -0.87

TA Scanner Results based on historical data up to 04 Jul 2024

Condition	Signal	Explanation
Bollinger Band: Bullish Long Term Volatility Breakout and Trending	Long	 Close price above upper bollinger band(33,1). Volume above average volume(50). Average volume(50) is above 300,000.
Bollinger Band: Bullish Short Term Volatility Breakout and Trending	Long	 Close price above upper bollinger band(33,1). Volume above average volume(10). Average volume(10) is above 300,000.
Bollinger Band: High Above Upper Bollinger Band	Neutral	1. High above upper bollinger band(14,2). 2. Average volume(5) is above 100,000.
Donchian Channels: High Above Upper Donchian Channels	Long	High crossed above the upper Donchian Channel(14,4)
MACD: Bullish MACD Crossover	Long	1. MACD(12,26) diff line crossed above the MACD(12,26) signal line. 2. MACD Histogram(12,26) is above 0.
Price: New 52 Week High	Long	 Stock reach a new 52 week high. Average volume(30) is above 50000.
Volume: 10 Days large value Sell Down trade	Short	1. 150K value Sell Down greater than Buy Up by 20% for 10 days. 2. 50K-100K value Sell Down greater than Buy Up by 20% for 10 days. 3. Average volume(10) is above 1000000
Williams %R: Bearish Williams %R	Short	1. Williams %R(26) between 0 and -20. 2. Average volume(5) is above 100,000.

Disclaimer: The information on this page is provided as a service to readers. It does not constitute financial advice and/or any investment recommendations. Past performance is not indicative of future results. We assume no liability for damages resulting from or arising out of the use of such information. It would be best if you did your own research to make your personal investment decisions wisely or consult a licenced investment advisor.

PESTECH INTERNATIONAL BERHAD (5219.MY) M

PESTECH

Price updated at 04 Jul 2024 16:59

Last: 0.240	Change: -0.005	Volume: 71,590
Last: 0.240	Change (%): -2.04	Range: 0.230 - 0.250

TA Scanner Results based on historical data up to 04 Jul 2024

Condition	Signal	Explanation
Bollinger Band: Bullish Long Term Volatility Breakout and Trending	Long	 Close price above upper bollinger band(33,1). Volume above average volume(50). Average volume(50) is above 300,000.
Bollinger Band: Bullish Short Term Volatility Breakout and Trending	Long	 Close price above upper bollinger bv and(33,1). Volume above average volume(10). Average volume(10) is above 300,000.
Bollinger Band: High Above Upper Bollinger Band	Neutral	 High above upper bollinger band(14,2). Average volume(5) is above 100,000.
DM: Bullish Directional Movement	Long	-DI(14) crossed below +DI(14)
MACD: Bullish MACD Crossover	Long	1. MACD(12,26) diff line crossed above the MACD(12,26) signal line. 2. MACD Histogram(12,26) is above 0.
Parabolic SAR: Bearish Parabolic SAR Reversal	Neutral	Parabolic SAR 1 day ago above close price 1 day ago for the last 5 days. Parabolic SAR below close price
Volume: Volume Spike	Long	 Volume is more than 500% above average volume(10). Volume above 200000. Close price above 0.10
Williams %R: Bearish Williams %R	Short	1. Williams %R(26) between 0 and -20. 2. Average volume(5) is above 100,000.



SDS GROUP BERHAD (0212.MY)

SDS

Price updated at 04 Jul 2024 16:57

Last: 0.890	Change: -0.015	Volume: 3,497
Last: 0.090	Change (%): -1.66	Range: 0.890 - 0.915

TA Scanner Results based on historical data up to 04 Jul 2024

1A Scanner Results based on historical data up to 04 Jul 2024					
Condition	Signal	Explanation			
Bollinger Band: Bullish Long Term Volatility Breakout and Trending	Long	 Close price above upper bollinger band(33,1). Volume above average volume(50). Average volume(50) is above 300,000. 			
Bollinger Band: Bullish Short Term Volatility Breakout and Trending	Long	 Close price above upper bollinger band(33,1). Volume above average volume(10). Average volume(10) is above 300,000. 			
Bollinger Band: High Above Upper Bollinger Band	Neutral	 High above upper bollinger band(14,2). Average volume(5) is above 100,000. 			
CCI: Bearish CCI Overbought And Reversing	Short	1. CCI(26) above 100 and CCI(26) 1 day ago increasing for the last 3 days. 2. CCI(26) below CCI(26) 1 day ago			
Candlestick: Bullish Engulfing	Long	Bullish: Engulfing			
Donchian Channels: High Above Upper Donchian Channels	Long	High crossed above the upper Donchian Channel(14,4)			
MACD: Bullish MACD Crossover	Long	 MACD(12,26) diff line crossed above the MACD(12,26) signal line. MACD Histogram(12,26) is above 0. 			
Williams %R: Bearish Williams %R	Short	1. Williams %R(26) between 0 and -20. 2. Average volume(5) is above 100,000.			



Dato' Eu Hong Chew Former Group CEO i-Berhad Non-Executive Director

He has been associated with the Sumurwang Group for many years charting the path for its manufacturing arm, firstly under Dreamland Holdings Berhad and the subsequent acquisition of I-Berhad.

Before that, he was with PA Management Consulting for a decade where he was the Director of Studies for the Cranfield PA MBA Programme in Malaysia.

Educated at the Royal Military College, Dato' Eu has an engineering degree from the University of Glasgow, and a MBA from the University of Bradford, UK.

Is there an investment opportunity in Boise Cascade?

SUMMARY

Boise Cascade Company's (NYSE: BCC) performance is closely tied to the cyclical US housing market. Recent exceptional wood product prices (2021-2022) have skewed financial metrics.

Disclaimer: This article is written for informational purposes only. It does not constitute a solicitation, offer, advice, counseling or recommendation to buy or sell. As such it is not intended to promote the purchase of shares in any way. As a reminder, any type of asset has a risk factor and needs to be evaluated from multiple perspectives. Therefore, any investment decision and the associated risk remains with the investor. The views expressed here are entirely the writer's own.

- Its profit growth over the past 11 years was driven mostly by the 2021 and 2022 outlier product prices, which have since declined. The company is fundamentally sound with good returns and strong financials, but it is not a highgrowth company.
- A valuation considering cyclical normalization, indicates no margin of safety. As such, BCC may not be an investment opportunity currently.

INVESTMENT THESIS

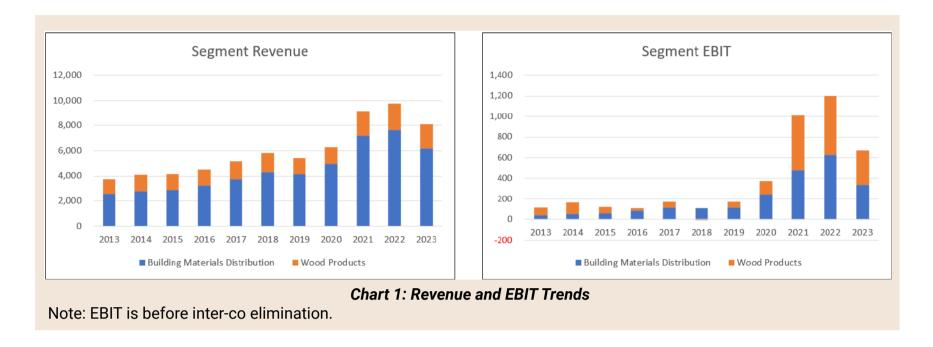
BCC's PAT in 2023 was about 4 times larger than that in 2013. However, this growth was mostly driven by outlier product prices in 2021 and 2022. Product prices have declined since then. The company is fundamentally sound with good returns and strong financials. But it is not a high-growth company. BCC is also a cyclical company. A valuation on such a basis considering the outlier price spike showed that there is no margin of safety.

BACKGROUND

BCC is one of the largest producers of engineered wood products and plywood in North America. It is also a leading U.S. wholesale distributor of building products. The company has 2 reportable segments with a high degree of vertical integration.

- Wood Products: This segment manufactures laminated veneer lumber (LVL), I-joists, and laminated beams.
- Building Materials Distribution (BMD): This segment operates a nationwide network of distribution facilities that sell a broad line of building materials, including oriented strand board, plywood, and lumber. This segment is the largest customer of its Wood Products segment.

The BMD segment is the larger revenue and earnings contributor as can be seen from Chart 1. In 2023, it accounted for about ³/₄ of the company's revenue and about half of its earnings.



CYCLICAL SECTOR

BCC products are used in the construction of new residential housing. The housing sector is cyclical and as such I would consider BCC a cyclical company. From 2013 to 2022, there was a 68% correlation between the US Housing Starts and BCC's revenue. This meant that Housing Starts explained about half of the variation in BCC's revenue.

Wood product prices were not only cyclical, but from 2021 to 2022, they were exceptionally high as can be seen from Chart 2.

Damodaran opined that cyclical companies' performance depends on where they are in the cycle. Extrapolating the performance based on the current earnings can lead to misleading valuations. To overcome the cyclical issue, we have to normalize the performance over the cycle. To reflect the current size of the business, Damodaran suggested that we should take the current revenue and determine the earnings by multiplying it with the normalized margins.

However, there are 2 challenges to doing this for BCC.

- Its 2023-dollar revenue reflected not only a larger company compared to that a decade ago but also the outlier product price situation.
- The 2021 to 2022 product prices appear to be outlier prices. In the long run, prices would revert to their "nonoutlier" situation.

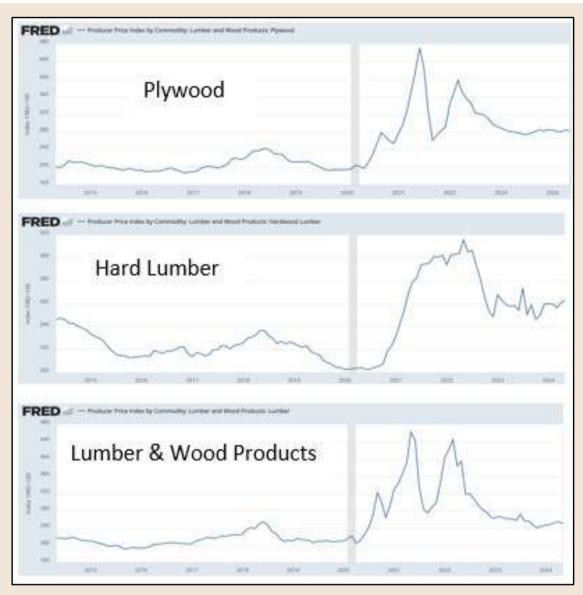


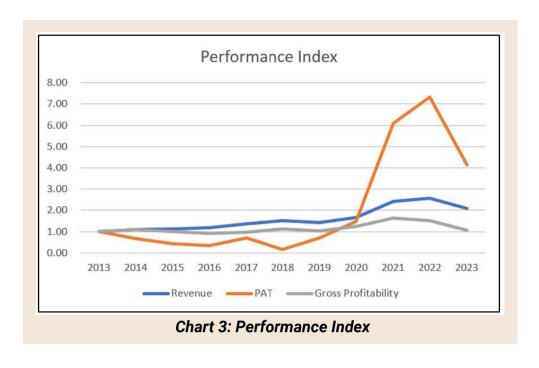
Chart 2: Past decade's wood product prices

OPERATING TRENDS

I looked at 3 metrics to get an overview of the overall performance - revenue, PAT, and gross profitability (gross profits / total assets). Refer to Chart 3. Over the past 10 years, there were growth trends in the 3 metrics. PAT in 2023 was about 4 times larger than in 2013, while revenue was only 2 times larger. The higher PAT growth was attributed to the growth in gross profit margins. This increased from an average of 14% in 2013/14 to an average of 22% in 2022/23.

But do not be misled by the results as they were boosted by the high product prices. When I ran a correlation analysis between

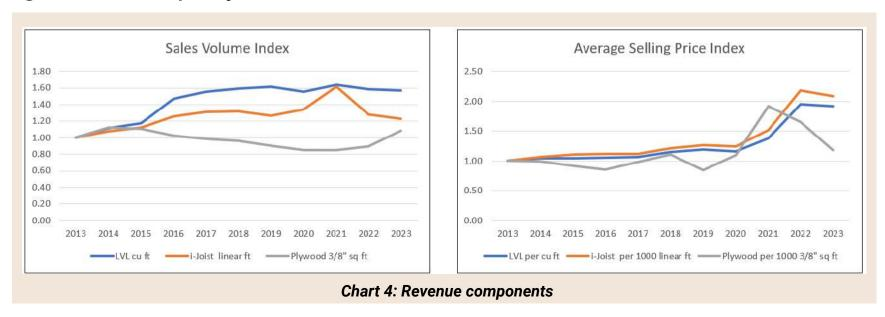
BCC's revenue and the wood products prices (shown in Chart 2), they ranged from 73% to 95% over the past 11 years. I think this suggests that BCC does not have strong pricing power to charge more than the "normal" market prices.



Given the volatile profit pattern, you should not be surprised to see that the ROE was also volatile. Over the past 11 years, its ROE ranged from 3% in 2018 to 53% in 2021 with an average of 20%. The good news is that the average 20% ROE was about double its cost of equity. This meant the BCC created shareholders' value over the past 11 years.

GROWTH

Over the past 11 years, revenue grew at 7.6% CAGR. You can see from Chart 4 that this growth came from both volume growth as well as price growth. On a 2013 constant price basis, revenue grew at 5.2% CAGR. As such I would conclude that volume growth contributed a bit more to the overall revenue growth. Given the past 2 years' outlier prices, I would not consider BCC as a highgrowth company.



The volume growth came from a combination of acquisitions and organic growth.

- The jump in thve LVL and I-joists volume in 2016 was due to the acquisitions of 2 engineered wood products facilities.
- The decline in the plywood volume is in line with its strategy of diverting its production away from plywood to engineered wood products.
- The company attributed the reduction in I-joists volume in 2022 to the decline in Housing Starts and significant customer inventory destocking.

Over the past 11 years, BCC spent about USD 1billion each on CAPEX and cash acquisitions. Using this as the basis, I would conclude that acquisition accounted for about half of the growth. If nothing else this suggests that it is a mature sector.

FINANCIAL STRENGTHS

I would assess BCC as financially sound based on the following:

- It has a 0.19 Debt Capital ratio as of the end of Dec 2023. As per the Damodaran Jan 2023 dataset, the Debt Capital ratio for the paper and forest product sector was 0.30. It was 0.23 for the construction supplies sector.
- As of the end of Dec 2023, it had USD949 million in cash and equivalents. This was about 27% of its total assets.
- Over the past 11 years, it generated positive cash flow from operations every year. Over this period, it generated about USD 3.6billion in cash flow from operations compared to its PAT of USD 2.7billion. This is a good cash conversion ratio.

BCC has a good capital allocation track record as can be seen in Table 1. The cash flow from operations was more than sufficient to

fund its CAPEX and acquisitions with the excess returned to shareholders. My only negative comment was that more could have been returned to shareholders rather than build up its cash position.

	1 -	Г
Items	Sources	Uses
	(USD m)	(USD m)
Cash flow from Ops	3,619	
Net Debt	153	
New shares	263	
Dividends		906
Share buyback		175
Acquisitions		1,038
Net CAPEX		990
Cash		904
Misc		21
Total	4,034	4,034

Table 1: Sources & Uses of Funds

VALUATION

I do not consider BCC a high-growth company. As such I valued it based on a single-stage Free Cash Flow to the Firm (FCFF) model as represented by:

Value of firm = FCFF
$$X (1 + g) / (WACC - g)$$
.
FCFF = EBIT(1-t) $X (1 - Reinvestment rate)$.

Because of the past 2 years' outlier price situation, I broke down the valuation into 2 components:

- The "non-outlier price" situation as represented by the 2013 to 2020 performance.
- The "outlier price" situation is represented by the 2021 and 2022 performance.

The long-term value of BCC is some probability-weighted scenario. I assumed that there was a 90% probability of the non-

outlier scenario and a 10% probability of the outlier scenario. I guesstimated this probability by looking at the past 11 years' performance.

The results of the valuation are shown in Table 2. There is only a margin of safety under the outlier price scenario. We know that this cannot be representative of the future. Rather the weighted scenario is more realistic. On such a basis, there is no margin of safety.

Scenarios	Value	Margin	Notes
	USD/share	of safety %	
Scenario : non-outlier	51	NIL	а
Scenario : Outlier	233	91%	b
Scenario 3 - weighted	69	NIL	С
Market price 21 Jun 2024	122		

Table 2: Valuation

Notes

- a) 2013 to 2020 values:
- b) 2021 to 2022 values.
- c) Weighted average with 90% probability of the non-outlier scenario and 10% probability of the outlier scenario

VALUATION MODEL

The valuation model had to address the following challenges:

- BCC today is much larger than what it was in 2013.
- The past 2 years' product prices were outliers.

BCC is a cyclical company and we have to normalize its performance over the cycle. To address the first issue, I estimated the current revenue at 2013 prices. The next step was to determine the price changes since 2013. At the same time, I had to consider the cyclical situation. I used the average annual price relative to 2013 as the basis to determine the scenario price factor.

- For the non-outlier scenario, I used the average 2013 to 2020 prices.
- For the outlier scenario, I used the average 2021 to 2022 prices.

Based on the "notional volume" and price factor, I then determined the revenue.

The normalized EBIT margin was similarly estimated for the nonoutlier and outlier cases. These were based on the data provided in the various segment reports. Finally, I determined the EBIT. For details of the valuation, its valuation risks, and limitations, refer to the original article.

CONCLUSION

BCC is a reasonably sound company from a fundamental perspective considering its pros and cons. The positive points are:

- · It is financially sound. I would even consider it as a cash cow.
- It delivered returns that were greater than its cost of funds.

On the negative side, there were no significant improvements in the operating efficiencies. Its growth over the past 11 years was due more to external price increases over the past 2 years. A valuation based on its performance over the cycle did not provide any margin of safety. You can see why I do not consider this an investment opportunity.

I am a long-term value investor who has held onto stocks for more than 5 years. My analysis and valuation are from such a perspective. I consider quarterly results "noisy" and focus on long-term trends. This article was re-purposed from my article "Boise Cascade Benefited From High Product Prices. But This Is Not Sustainable" which was first published in Seeking Alpha. Refer to this link for more of my insights on other US companies.

UNLOCK THE SECRET OF WEALTH

DO YOU REALLY WANT TO MASTER VALUE INVESTING



SEE HOW TO GET HIGHER RETURNS WITH LOWER RISK



SC WARNS PUBLIC ON PRE-IPO INVESTMENT SCAMS

he Securities Commission Malaysia (SC) has cautioned the public on investment scams enticing investors with pre-Initial Public Offering (IPO) shares of companies seeking listing on Bursa Malaysia. These scams – mostly involving private placement offerings, are usually timed with upcoming IPO listings published on Bursa Malaysia's website.

Perpetrators of these scams, posing as 'agents', usually create a public group on WhatsApp to promote these pre-IPO investments. Following this, potential victims will be added into said group unsolicited. These schemes may be accompanied by fake testimonials from other investors to appear credible. Payments for the 'subscription' will be required to be made to bank accounts of entities not related to the IPO and suspected of being mule bank accounts.

On the IPO listing day, these 'agents' will proclaim that the IPO shares have been listed and had made profits, and that additional payments are needed for their shares to be allotted. This of course, is fraudulent, so as to convince the victims to give more money.

To date, the SC has received various complaints and inquiries from investors who had reported substantial losses, exceeding RM800,000.

The SC views this matter seriously and will continue to monitor and take appropriate action against such investment scam activities. In addition, the public is advised to be vigilant in evaluating investment offers including ensuring that they do not transfer or deposit money into suspicious accounts. The public is also encouraged to verify investment offers through the SC Investment Checker at www.sc.com.my/investment-checker.



MALAYSIA, THAILAND TO SET UP JOINT TASK FORCE TO BOOST BILATERAL TRADE TO US\$30 BIL BY 2027 - MITI

ccording to Malaysian Investment, Trade and Industry Minister Tengku Datuk Seri Zafrul Abdul Aziz, Malaysia and Thailand have agreed to set up a joint task force focusing on streamlining border trade and investments in both countries to achieve US\$30 billion (RM141.29 billion) in bilateral trade by 2027. The decision on the task force was made at the joint trade committee (JTC) meeting between Malaysia and Thailand. Meanwhile, Thailand was represented by its deputy Prime Minister and Commerce minister Phumtham Wechayachai.

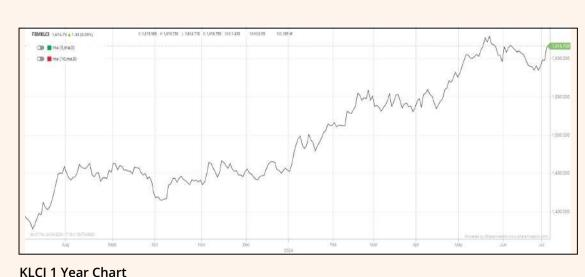
MITI, in a statement, said that in the past seven years (2017-2023), trade between Malaysia and Thailand averaged US\$24.73 billion per annum, recording the highest value in 2022, at US\$27.74 billion. Although bilateral trade in 2023 decreased to US\$24.83 billion in line with slower global trade, Malaysia was still Thailand's largest trading partner in ASEAN. The task force aims to increase cross-border connectivity between both countries and facilitate imports and exports of agricultural products and explore cooperation in various fields such as rubber, land transport and connectivity, entrepreneurship, franchise, agriculture and digital environment. Both countries also agreed to continue collaboration in promoting halal products through export promotional activities.

As for Malaysia's ASEAN Chairmanship in 2025, both countries expressed confidence that the ASEAN Community Vision 2045 and the ASEAN Economic Community (AEC) Strategic Plan 2026-2030 will be finalised by 2025.

EYE ON THE MARKETS

On Thursday (04July), the Ringgit closed at 4.7095 against the USD and 3.4841 to the Sing Dollar. On Monday (01July), the FBM KLCI opened at 1590.26. As at Thursday (04July) 5:00pm, the FBM KLCI closed up 26.49 points at 1616.75. Over in US, the overnight Dow Jones Industrial Average

closed down 23.85 points (-0.06%) to 39,308.00 whilst the NASDAQ added 159.54 points (+0.88%) to 18,188.30.



Invest |33

Over 5 trading days



- ShareInvestor WebPro (www.shareinvestor.com/my)
- Price > Stock Prices
 Select Market: NASDAQ / NYSE / IDX / SET / HKEX / SGX (One bourse at a time)
 select Stocks Tab

4. select Ranking Top Gainers or Top Losers (Over 5 Trading Days)
5. Mouse over Column Layout > select Edit Customs > select Name > select Last Done Price > select 5 Days Change > select 52 Weeks High > select 52 Weeks Low > Mouse Over Column Layout > select Custom

NASDAQ (USD)

Top Gainers						
Name	Last Done	Change Over 5 Days	52 Weeks High	52 Weeks Low		
BROADCOM INC	1,729.22	137.22	1,851.62	795.09		
FIRST CITIZENS BANCSHARES INC NRTH	1,716.10	67.03	1,810.03	1,241.05		
TESLA INC	246.39	50.02	299.29	138.803		
ASML HOLDING NV EURO.09 NY REGISTRY SHS 2012	1,071.41	48.68	1,077.22	563.995		
KLA CORPORATION	853.33	40.03	876.55	440.15		

lop Losers							
Name	Last Done	Change Over 5 Days	52 Weeks High	52 Weeks Low			
MICROSTRATEGY	1,302.090	-155.640	1,999.990	307.110			
MERCADOLIBRE INC	1,591.440	-87.520	1,825.000	1,063.020			
REGENERON PHARMACEUTICALS INC	1,024.090	-45.070	1,081.170	688.520			
BOOKING HOLDINGS INC	3,916.890	-44.610	4,040.000	2,624.495			
OREILLY AUTOMOTIVE INC NEW	1,020.540	-30.310	1,169.110	860.100			

NYSE (USD)

Top Gainers						
Name	Last Done	Change Over 5 Days	52 Weeks High	52 Weeks Low		
FAIR ISAAC CORP	1,530.06	60.06	1,541.37	776.63		
ALPHA METALLURGICAL RESOURCES INC	320.78	40.25	452	151.244		
SERVICENOW INC	785.92	32.01	815.32	527.24		
BIGLARI HOLDINGS INC	939.87	27.37	1,077.20	700		
UNITED RENTALS INC	653.95	24.12	732.37	387.01		

lop Losers						
Name	Last Done	Change Over 5 Days	52 Weeks High	52 Weeks Low		
BERKSHIRE HATHAWAY INC	611,375.000	-866.000	741,971.390	502,000.000		
NVR INC	7,456.990	-199.140	8,211.400	5,210.490		
AUTOZONE INC	2,844.880	-119.220	3,256.370	2,375.350		
METTLER-TOLEDO INTERNATIONAL INC	1,354.100	-73.200	1,535.860	928.495		
LANDBRIDGE COMPANY LLC	24.000	-55.920	25.977	18.750		

IDX (Rupiah)

rop camers					
Last Done	Change Over 5 Days	52 Weeks High	52 Weeks Low		
268,700.00	25,700.00	288,000.00	41,000.00		
18,975.00	3,625.00	21,900.00	14,950.00		
38,000.00	2,500.00	59,050.00	32,525.00		
26,150.00	2,400.00	31,425.00	23,575.00		
23,700.00	1,950.00	28,775.00	20,925.00		
	268,700.00 18,975.00 38,000.00 26,150.00	Last Done Change Over 5 Days 268,700.00 25,700.00 18,975.00 3,625.00 38,000.00 2,500.00 26,150.00 2,400.00	Last Done Change Over 5 Days 52 Weeks High 268,700.00 25,700.00 288,000.00 18,975.00 3,625.00 21,900.00 38,000.00 2,500.00 59,050.00 26,150.00 2,400.00 31,425.00		

156 200010					
Name	Last Done	Change Over 5 Days	52 Weeks High	52 Weeks Low	
GUDANG GARAM TBK	17,200.000	-1,350.000	29,550.000	17,125.000	
INDOFOOD CBP SUKSES MAKMUR TBK PT	10,225.000	-275.000	11,925.000	9,600.000	
GRAHA LAYAR PRIMA	1,980.000	-270.000	3,900.000	1,400.000	
AKASHA WIRA INTERNATIONAL TBK	10,350.000	-250.000	14,125.000	8,500.000	
BANK MEGA	5,000.000	-250.000	5,500.000	4,300.000	

SET (Thai Baht)

Top Gainers					
Name	Last Done	Change Over 5 Days	52 Weeks High	52 Weeks Low	
FE	190	35	199.5	137.5	
SSC	61.75	19.75	62.25	30	
BBL	135.5	5	175	129	
GYT	180	5	212	174	
ТОРР	174	4	180	130	

	Top Losers											
Name	Last Done	Change Over 5 Days	52 Weeks High	52 Weeks Low								
OHTL	397.000	-37.000	500.000	352.000								
KWC	263.000	-9.000	362.000	238.000								
вн	246.000	-5.000	272.000	210.000								
MASTER	60.250	-3.750	81.750	41.500								
SPI	64.250	-3.750	73.000	61.250								

HKEX (HKD)

Top Gainers											
Name	Last Done	Change Over 5 Days	52 Weeks High	52 Weeks Low							
TRIP.COM-S (9961)	395.6	22.2	452.2	251.4							
LI AUTO-W (2015)	80.8	8.6	185.5	68.65							
TENCENT-R (80700)	357.4	8.4	370.4	240							
OOIL (316)	132.3	8	146.2	91.7							
TENCENT (700)	382.4	8	401	260.2							

lop Losers											
Name	Last Done	Change Over 5 Days	52 Weeks High	52 Weeks Low							
CHANGJIU HLDGS (6959)	30.150	-34.100	108.200	6.050							
CONCORD HC GP (2453)	41.200	-13.250	55.000	9.700							
SKB BIO-B (6990)	151.900	-7.900	195.000	60.600							
ZTO EXPRESS-W (2057)	157.400	-7.800	219.400	124.100							
REMEGEN (9995)	21.350	-4.350	50.300	14.960							

SGX (SGD)

Top Gainers											
Name	Last Done	Change Over 5 Days	52 Weeks High	52 Weeks Low							
DBS	37.98	1.93	38.17	27.745							
UOB	32.57	1.46	32.64	26.82							
Azeus	10.44	1.09	10.8	7.4							
OCBC Bank	15.15	0.64	15.15	12							
IFAST	7.67	0.44	8.51	4.4							

Top Losers											
Name	Last Done	Change Over 5 Days	52 Weeks High	52 Weeks Low							
CAMSING HC	0.150	-0.920	1.070	0.140							
JARDINE C&C	26.150	-0.880	34.790	23.760							
CORTINA	2.790	-0.210	4.050	2.760							
PLATOCAPITAL	2.120	-0.210	2.880	1.900							
TJ DARENTANG USD	2.200	-0.190	2.660	1.660							

Disclaimer: The information on this page is provided as a service to readers. It does not constitute financial advice and/or any investment recommendations. Past performance is not indicative of future results. We assume no liability for damages resulting from or arising out of the use of such information. It would be best if you did your own research to make your personal investment decisions wisely or consult a licenced investment advisor.

MITECH'S JOURNEY TO ACHIEVE AT LEAST 30% WOMEN ON BOARD

KEY HIGHLIGHTS

- Not many PLCs speak at length about their gender diversity. An exception is Mi Technovation (MiTech).
- During its recent AGM, we received detailed responses from the Company to our questions on its gender diversity at the board level.
- While the current women's representation at the MiTech's board stands at 25%, it is committed to pursuing the 30% target. A few initiatives were introduced to achieve the target of at least 30% women on board.

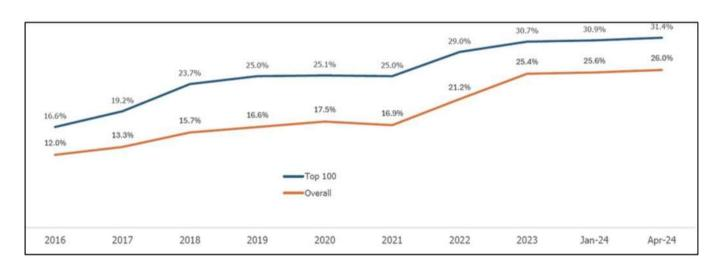
By MSWG Team

he campaign to increase the number of women participating on boards has long been advocated, with the Malaysian government championing this cause since 2017. The question now is whether this campaign continues and remains relevant today. The relevance of this campaign persists in today's global market. Many countries and organisations are still considering and pushing for gender diversity on boards. A diverse board brings varied perspectives, leading to better decisionmaking, enhanced company performance, and improved corporate governance. It is crucial to have a mix of genders to represent the broader demographics of the workforce and society.

In Malaysia, the Securities Commission Malaysia (SC Malaysia) and Bursa Malaysia have recently required at least one woman on every board through the Listing Requirements. Additionally, the Malaysian Code on Corporate Governance 2021 (MCCG) has extended its target of achieving 30% women on boards to all companies, previously applicable only to large companies. This move underscores the nation's commitment to fostering gender diversity at the highest levels of corporate governance.

However, the latest statistics from SC Malaysia reveal that progress still needs to be improved. While the top 100 Public-Listed Companies (PLCs) have achieved 31.4% of women on boards, the overall percentage across all PLCs remains at 26%. Eight PLCs still have all-male boards at the company level, and only 346 have met the target of 30% women on boards.

Percentage of women on the boards of public listed companies on Bursa Malaysia



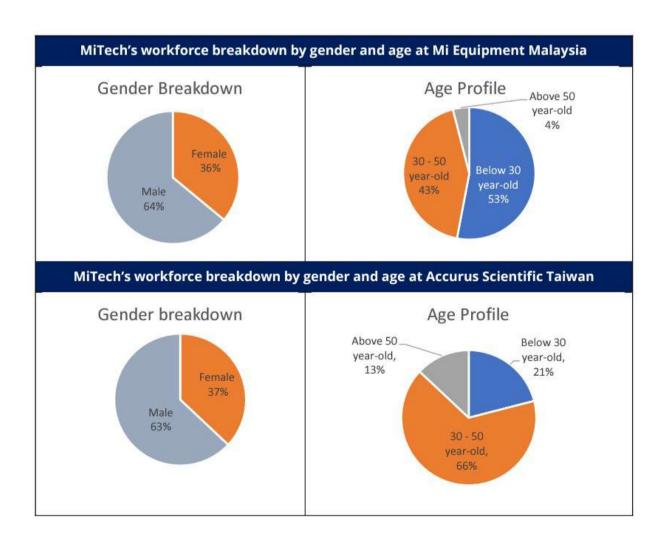
Participation of women on the board (WOB) - Breakdown

	All-male boards		Only 1 wom	Only 1 woman director		6 WOB	≥ 50% WOB		
	All PLCs	TOP 100 PLCs	All PLCs	TOP 100 PLCs	All PLCs	TOP 100 PLCs	All PLCs	TOP 100 PLCs	
1 Apr 2024	7	1	424	13	346	62	53	11	
1 Jan 2024	6	0	441	15	324	57	55	11	
1 Oct 2023	8	0	448	17	308	58	49	9	
1 Jul 2023	22	1	451	18	295	58	42	6	
1 Apr 2023	138	1	359	17	265	54	38	5	
1 Jan 2023	160	1	353	21	254	55	34	4	
1 Oct 2022	188	0	354	23	224	50	28	3	
1 Jul 2022	205	3	360	19	210	52	27	3	

Data as of 1 April 2024 Source: SC Malaysia We call upon companies to push this agenda forward together. At MSWG, we identify this as a critical theme and raise the matter at all Annual General Meetings (AGMs) of the 450 PLCs we cover. We will continue to advocate for and support the increase of women on boards, aiming for a more inclusive and effective corporate governance landscape.

A CASE IN POINT: MI TECHNOVATION BERHAD

Only a few PLCs speak at length about their gender diversity. An exception is Mi Technovation Berhad (MiTech), a leading semiconductor equipment solutions provider. During its recent AGM, the company provided detailed responses to our questions on gender diversity at the board level. According to a woman independent director at MiTech, the Company is committed to the gender diversity agenda. For example, 36% of the workforce in Malaysia are women, while in Taiwan, it is 37%, according to its Annual Report 2023. A gender gap is common in the technology sector, which is still mostly dominated by males. Nevertheless, she said, "Time has changed."





MiTech women's representation at the board level stands at 25%. Even with this, it has introduced a few initiatives to achieve at least 30% women representation on its board. The initiatives are:

1. Conducting independent review

The Company engages an independent expert to review the board's composition, skills, experiences and competencies. This aligns with Practice 6.1 of the Malaysian Code of Corporate Governance 2021. Based on the review, the independent expert recommended that the company consider potential candidates with expertise in HR, IT or Banking.

2. Targeted recruitment

Utilising third-party sources, MiTech seeks to recruit a female director with expertise in investment banking and the equity capital market. This will complement the existing mix of responsibilities, skills, experiences, and competencies of the Board & committees.

3. Active participation in outreach programmes

The independent director elaborated on an outreach programme she participated in last year. She was on the organising committee and was the emcee for a women-onboard event held jointly wit Penang Women's Development Corporation (PWDC). The event aimed to inspire board-ready women to come forward to serve the community and advance their careers. It managed to garner 38 contacts from the event.

With these initiatives, MiTech targets achieving at least 30% women representation on the board by June 2025. It expects the successful appointment of another new female director will help it reach 33% (3/9) women representation on the board. Nevertheless, MiTech emphasises meritocracy and equal opportunities when recruiting suitable directors. For now, it prioritises appointing candidates with expertise in investment banking and equity capital markets, regardless of gender and age. Kudos to MiTech for taking the issue of gender diversity at the board level seriously.

In summary, PLCs should put in more effort to ensure a genderdiverse composition to create a more inclusive and balanced board. The underrepresentation of women on boards is a missed opportunity for PLCs to benefit from a wider talent pool. With that, PLCs should actively work to improve gender diversity metrics within the company and at the board level.



INSIDER ACTIVITY

Invest |39

ON: Insider Activity shows the trades made by substantial shareholders or directors of the company. Purchases by the directors and company share buyback may indicate the share price is undervalued and brings confidence to the price trend of the share price.



ShareInvestor WebPro > Fundamental > Insider Trades > click Search tab > Select Bursa > click Stock name > scroll up and leave at <Select Counter> Type Date Range for Announcement Date > click Search

Notice Period is 23rd Jui	no 2024 20	th lune 2024										
Notice Period is 25rd Jul	116 2024 - 23	tir June 2024	Bought /	No. of S	Charos	Notice Period is 25rd Jul	116 2024 - 23	une 2024	Bought /	No. of	Chares	
Effective Change Date	Stock	Buyer/ Seller Name [Classification]	(Sold) ['000]	After Tra		Effective Change Date	Stock	Buyer/ Seller Name [Classification]	(Sold) ['000]	After Tra		
Effective change bate	Name	buyen seller rame (classification)	Total	Total	% Held	Lifective change bate	Name	bayer/ selier rame [classification]	Total	Total	% Held	
25 JUN 2024 - 25 JUN 2024	1TECH	MR KOH KEAN MUM [SSH]	990	11,457	14.889	20 JUN 2024 - 20 JUN 2024	CGB	MR CHEW HIAN TAT [DIR/CEO]	1,230	237,006	31.424	
26 JUN 2024 - 27 JUN 2024	3A	MR TEO KWEE HOCK [SSH]	386	50,697	10.367	20 JUN 2024 - 20 JUN 2024	CGB	MR CHEW HIAN TAT [SSH]	1,230	237,006	31.424	
24 JUN 2024 - 25 JUN 2024	ЗА	MR TEO KWEE HOCK [SSH]	-254	50,311	10.289	25 JUN 2024 - 25 JUN 2024	CHGP	CHIN HIN GROUP BERHAD [SSH]	20,200	405,915	61.465	
25 JUN 2024 - 25 JUN 2024	ABMB	EMPLOYEES PROVIDENT FUND BOARD [SSH]	668	156,753	10.125	25 JUN 2024 - 25 JUN 2024	CHGP	DATUK SERI CHIAU BENG TEIK [DIR/CEO]	20,200	421,705	63.856	
26 JUN 2024 - 26 JUN 2024	ACME	MR GOH CHOON LYE [SSH]	-133	42,452	11.55	25 JUN 2024 - 25 JUN 2024	CHGP	DATUK SERI CHIAU BENG TEIK [SSH]	20,200	421,705	63.856	
26 JUN 2024 - 26 JUN 2024	ACME	WWT WELLNESS SOLUTIONS SDN BHD [SSH]	-133	42,452	11.55	25 JUN 2024 - 25 JUN 2024	CHGP	DIVINE INVENTIONS SDN BHD [SSH]	20,200	421,705	63.856	
24 JUN 2024 - 24 JUN 2024	ACME	MR GOH CHOON LYE [SSH]	-361	42,585	11.586	25 JUN 2024 - 25 JUN 2024	CHGP	MR CHIAU HAW CHOON [DIR/CEO]	20,200	421,705	63.856	
24 JUN 2024 - 24 JUN 2024	ACME	WWT WELLNESS SOLUTIONS SDN BHD [SSH]	-361	42,585	11.586	25 JUN 2024 - 25 JUN 2024	CHGP	MR CHIAU HAW CHOON [SSH]	20,200	421,705	63.856	
21 JUN 2024 - 21 JUN 2024	AGRICOR	MISS KOAY HOOI LYNN [DIR/CEO]	-50	50	0.025	25 JUN 2024 - 25 JUN 2024	CHGP	PP CHIN HIN REALTY SDN BHD [SSH]	20,200	421,705	63.856	
24 JUN 2024 - 24 JUN 2024	AMBANK	EMPLOYEES PROVIDENT FUND BOARD [SSH]	288	536770	16.238	24 JUN 2024 - 26 JUN 2024	CHINHIN	DATUK SERI CHIAU BENG TEIK JP [DIR/CEO]	5,726	2,062,031	58.269	
21 JUN 2024 - 21 JUN 2024	AMBANK	EMPLOYEES PROVIDENT FUND BOARD [SSH]	1,818	536482	16.229	24 JUN 2024 - 26 JUN 2024	CHINHIN	DATUK SERI CHIAU BENG TEIK JP [SSH]	5,726	2,062,031	58.269	
20 JUN 2024 - 20 JUN 2024	AMBANK	EMPLOYEES PROVIDENT FUND BOARD [SSH]	1,470	534664	16.174	19 JUN 2024 - 21 JUN 2024	CHINHIN	DATUK SERI CHIAU BENG TEIK JP [DIR/CEO]	2,801	2,056,305	58.107	
21 JUN 2024 - 21 JUN 2024	AMWAY	KUMPULAN WANG PERSARAAN (DIPERBADANKAN) [SSH]	16	14,679	8.929	19 JUN 2024 - 21 JUN 2024	CHINHIN	DATUK SERI CHIAU BENG TEIK JP [SSH]	2,801	2,056,305	58.107	
25 JUN 2024 - 26 JUN 2024	ANCOMNY	DATO' SIEW KA WEI [DIR/CEO]	8	157,286	16.543	27 JUN 2024 - 27 JUN 2024	CIMB	KUMPULAN WANG PERSARAAN (DIPERBADANKAN) [SSH]	875	699,120	6.52	
20 JUN 2024 - 24 JUN 2024	ANCOMNY	DATO SIEW KA WEI [DIR/CEO]	9	18,216	20.015	25 JUN 2024 - 25 JUN 2024	CIMB	EMPLOYEES PROVIDENT FUND BOARD [SSH]	9,979	1,627,449	15.24	
24 JUN 2024 - 25 JUN 2024	APM	DATO SIEW NA WEI [BIR/CEO]	35	104,711	53.562	26 JUN 2024 - 26 JUN 2024	CIMB	KUMPULAN WANG PERSARAAN (DIPERBADANKAN)	452	668,245	6.26	
24 JUN 2024 - 25 JUN 2024	APM	DATO TAN HENG CHEW [SSH]	35	96,657	49.442	20 0011 2024 20 0011 2024	O.I.I.D	[SSH]	402	000,240	0.20	
25 JUN 2024 - 25 JUN 2024	ASDION	MR CHEAH KWONG LEE [SSH]	-2,200	44,220	8.659	24 JUN 2024 - 24 JUN 2024	CIMB	EMPLOYEES PROVIDENT FUND BOARD [SSH]	6,900	1,617,470	15.15	
25 JUN 2024 - 25 JUN 2024	ATRIUM	MR CHAN KAM TUCK [SSH]	50	63,019	23.732	25 JUN 2024 - 25 JUN 2024	CIMB	KUMPULAN WANG PERSARAAN (DIPERBADANKAN)	1,000	667,793	6.26	
25 JUN 2024 - 25 JUN 2024	AXIATA	EMPLOYEES PROVIDENT FUND BOARD [SSH]	-3,282	1,666,634	18.151	21 JUN 2024 - 21 JUN 2024	CIMP	[SSH]	4 925	1 610 570	15.00	
24 JUN 2024 - 24 JUN 2024	AXIATA	EMPLOYEES PROVIDENT FUND BOARD [SSH]	2,086	1,669,916	18.187	21 JUN 2024 - 21 JUN 2024 24 JUN 2024 - 24 JUN 2024	CIMB	EMPLOYEES PROVIDENT FUND BOARD [SSH] KUMPULAN WANG PERSARAAN (DIPERBADANKAN)	4,825	1,610,570	15.08	
21 JUN 2024 - 21 JUN 2024	AXIATA	EMPLOYEES PROVIDENT FUND BOARD [SSH]	1,683	1,667,830	18.164	24 JUN 2024 - 24 JUN 2024	CIIVIB	SSH]	-300	666,793	6.25	
20 JUN 2024 - 20 JUN 2024	AXIATA	EMPLOYEES PROVIDENT FUND BOARD [SSH]	-8,265	1,666,147	18.146	20 JUN 2024 - 20 JUN 2024	CIMB	EMPLOYEES PROVIDENT FUND BOARD [SSH]	-26,244	1,605,745	15.04	
19 JUN 2024 - 19 JUN 2024	AXIATA	EMPLOYEES PROVIDENT FUND BOARD [SSH]	686	1,674,412	18.236	21 JUN 2024 - 21 JUN 2024	CIMB	KUMPULAN WANG PERSARAAN (DIPERBADANKAN)	2,048	667,093	6.25	
25 JUN 2024 - 25 JUN 2024	AXREIT	LEMBAGA TABUNG HAJI [SSH]	200	103,422	5.918			[SSH]				
24 JUN 2024 - 24 JUN 2024	AXREIT	LEMBAGA TABUNG HAJI [SSH]	200	103,222	5.907	19 JUN 2024 - 19 JUN 2024	CIMB	EMPLOYEES PROVIDENT FUND BOARD [SSH]	3,051	1,631,988	15.28	
20 JUN 2024 - 20 JUN 2024	AXREIT	EMPLOYEES PROVIDENT FUND BOARD [SSH]	482	307,341	17.588	26 JUN 2024 - 26 JUN 2024	CLMT	KUMPULAN WANG PERSARAAN (DIPERBADANKAN) [SSH]	-90	298,644	10.536	
21 JUN 2024 - 21 JUN 2024	AXREIT	LEMBAGA TABUNG HAJI [SSH]	200	103,022	5.895	24 JUN 2024 - 24 JUN 2024	CLMT	KUMPULAN WANG PERSARAAN (DIPERBADANKAN)	395	298,734	10.54	
19 JUN 2024 - 19 JUN 2024	AXREIT	EMPLOYEES PROVIDENT FUND BOARD [SSH]	649	306,859	17.56			[SSH]				
24 JUN 2024 - 24 JUN 2024	BAUTO	EMPLOYEES PROVIDENT FUND BOARD [SSH]	250	151,923	13.008	21 JUN 2024 - 21 JUN 2024	CLMT	KUMPULAN WANG PERSARAAN (DIPERBADANKAN) [SSH]	964	298,338	10.526	
21 JUN 2024 - 21 JUN 2024	BAUTO	EMPLOYEES PROVIDENT FUND BOARD [SSH]	431	151,673	12.987	21 JUN 2024 - 21 JUN 2024	CPETECH	NORGES BANK [SSH]	-1,900	34,697	5.169	
20 JUN 2024 - 20 JUN 2024	BAUTO	EMPLOYEES PROVIDENT FUND BOARD [SSH]	140	151,243	12.95	27 JUN 2024 - 27 JUN 2024	CTOS	KUMPULAN WANG PERSARAAN (DIPERBADANKAN)	240	162,143	7.019	
19 JUN 2024 - 19 JUN 2024	BAUTO	EMPLOYEES PROVIDENT FUND BOARD [SSH]	-2,814	151,102	12.938		0.00	[SSH]		102,110	1.0.1	
21 JUN 2024 - 25 JUN 2024	BERTAM	PERFECT LINK VENTURES SDN. BHD. [SSH]	61	39,917	12.376	26 JUN 2024 - 26 JUN 2024	CTOS	ABRDN HOLDINGS LIMITED [SSH]	1,600	294,113	12.732	
24 JUN 2024 - 24 JUN 2024	BETA	ENCIK MIRZAN BIN MAHATHIR [DIR/CEO]	-50	320,827	71.295	26 JUN 2024 - 26 JUN 2024	CTOS	ABRDN MALAYSIA SDN BHD [SSH]	1,594	291,726	12.629	
24 JUN 2024 - 24 JUN 2024	BETA	ENCIK MIRZAN BIN MAHATHIR [SSH]	-50	320,827	71.295	26 JUN 2024 - 26 JUN 2024	CTOS	ABRDN PLC [SSH]	1,600	294,113	12.732	
24 JUN 2024 - 24 JUN 2024	BETA	ISKANDAR HOLDINGS SDN. BHD. [SSH]	-50	320,827	71.295	25 JUN 2024 - 25 JUN 2024	CTOS	EMPLOYEES PROVIDENT FUND BOARD [SSH]	2,360	369,171	15.981	
20 JUN 2024 - 21 JUN 2024	BETA	ENCIK MIRZAN BIN MAHATHIR [DIR/CEO]	-2,236	320,877	71.306	26 JUN 2024 - 26 JUN 2024	CTOS	KUMPULAN WANG PERSARAAN (DIPERBADANKAN) [SSH]	314	161,903	7.009	
20 JUN 2024 - 21 JUN 2024	BETA	ENCIK MIRZAN BIN MAHATHIR [SSH]	-2,236	320,877	71.306	25 JUN 2024 - 25 JUN 2024	CTOS	ABRDN HOLDINGS LIMITED [SSH]	2,150	292,513	12.663	
20 JUN 2024 - 21 JUN 2024	BETA	ISKANDAR HOLDINGS SDN. BHD. [SSH]	-2,236	320,877	71.306	25 JUN 2024 - 25 JUN 2024	CTOS	ABRDN MALAYSIA SDN BHD [SSH]	2,142	290,132	12.56	
24 JUN 2024 - 24 JUN 2024	BIMB	EMPLOYEES PROVIDENT FUND BOARD [SSH]	539	395,548	17.452	25 JUN 2024 - 25 JUN 2024	CTOS	ABRDN PLC [SSH]	2,150	292,513	12.663	
21 JUN 2024 - 21 JUN 2024	BIMB	EMPLOYEES PROVIDENT FUND BOARD [SSH]	444	395,009	17.428	24 JUN 2024 - 24 JUN 2024	CTOS	EMPLOYEES PROVIDENT FUND BOARD [SSH]	2,101	366,811	15.879	
20 JUN 2024 - 20 JUN 2024	BIMB	EMPLOYEES PROVIDENT FUND BOARD [SSH]	357	394,566	17.409	25 JUN 2024 - 25 JUN 2024	CTOS	KUMPULAN WANG PERSARAAN (DIPERBADANKAN)	422	161,589	6.995	
19 JUN 2024 - 19 JUN 2024	BIMB	EMPLOYEES PROVIDENT FUND BOARD [SSH]	274	394,208	17.393			[SSH]		101,001	-	
26 JUN 2024 - 26 JUN 2024	BINTAI	DATUK MOHD IDZWAN IZUDDIN BIN DATUK AB RAHMAN [DIR/CEO]	500	2,500	0.205	24 JUN 2024 - 24 JUN 2024	CTOS	ABRDN HOLDINGS LIMITED [SSH]	1,250	290,363	12.57	
25 JUN 2024 - 25 JUN 2024	BINTAI	DATUK MOHD IDZWAN IZUDDIN BIN DATUK AB	1,000	2,000	0.164	24 JUN 2024 - 24 JUN 2024	CTOS	ABRDN MALAYSIA SDN BHD [SSH]	1,245	287,990	12.467	
		RAHMAN [DIR/CEO]				24 JUN 2024 - 24 JUN 2024	CTOS	ABRDN PLC [SSH]	1,250	290,363	12.57	
24 JUN 2024 - 25 JUN 2024	BJCORP	TAN SRI DATO' SERI VINCENT TAN CHEE YIOUN [SSH]	2,000	955,764	16.364	21 JUN 2024 - 21 JUN 2024	CTOS	EMPLOYEES PROVIDENT FUND BOARD [SSH]	2,623	368,410	15.948	
20 JUN 2024 - 21 JUN 2024	BJCORP	TAN SRI DATO' SERI VINCENT TAN CHEE YIOUN [SSH]	2,000	953,764	16.329	24 JUN 2024 - 24 JUN 2024	CTOS	KUMPULAN WANG PERSARAAN (DIPERBADANKAN) [SSH]	245	161,168	6.977	
28 JUN 2024 - 28 JUN 2024	BORNOIL	DATUK JOSEPH LEE YOK MIN @ AMBROSE [DIR/CEO]	31,510	1,697,057	14.151	21 JUN 2024 - 21 JUN 2024	CTOS	ABRDN HOLDINGS LIMITED [SSH]	1,150	289,113	12.516	
28 JUN 2024 - 28 JUN 2024	BORNOIL	DATUK JOSEPH LEE YOK MIN @ AMBROSE [SSH]	31,510	373,592	14.151	21 JUN 2024 - 21 JUN 2024	CTOS	ABRON MALAYSIA SON BHD [SSH]	1,146	286,745	12.413	
27 JUN 2024 - 27 JUN 2024	BORNOIL	DATUK JOSEPH LEE YOK MIN @ AMBROSE [DIR/CEO]	-296,991	1,664,888	13.883	21 JUN 2024 - 21 JUN 2024	CTOS	ABRDN PLC [SSH]	1,150	289,113	12.516	
27 JUN 2024 - 27 JUN 2024	BORNOIL	DATUK JOSEPH LEE YOK MIN @ AMBROSE [DIR/CEO]	-296,332	1,665,547	13.889	20 JUN 2024 - 20 JUN 2024	CTOS	EMPLOYEES PROVIDENT FUND BOARD [SSH]	1,364	365,787	15.835	
27 JUN 2024 - 27 JUN 2024	BORNOIL	DATUK JOSEPH LEE YOK MIN @ AMBROSE [SSH]	-296,991	341,423	13.883	21 JUN 2024 - 21 JUN 2024	CTOS	KUMPULAN WANG PERSARAAN (DIPERBADANKAN)	-1,374	160,923	6.966	
27 JUN 2024 - 27 JUN 2024	BORNOIL	DATUK JOSEPH LEE YOK MIN @ AMBROSE [SSH]	-296,332	342,082	13.889	30.1202		[SSH]		,		
27 JUN 2024 - 27 JUN 2024	BORNOIL	DATUK JOSEPH LEE YOK MIN @ AMBROSE [SSH]	-296,332	342,082	13.889	20 JUN 2024 - 20 JUN 2024	CTOS	ABRDN HOLDINGS LIMITED [SSH]	750	287,963	12.466	
25 JUN 2024 - 25 JUN 2024	BURSA	EMPLOYEES PROVIDENT FUND BOARD [SSH]	322	84,511	10.442	20 JUN 2024 - 20 JUN 2024	CTOS	ABRDN MALAYSIA SDN BHD [SSH]	747	285,599	12.364	
24 JUN 2024 - 24 JUN 2024	BURSA	EMPLOYEES PROVIDENT FUND BOARD [SSH]	282	84,189	10.403	20 JUN 2024 - 20 JUN 2024	CTOS	ABRDN PLC [SSH]	750	287,963	12.466	
21 JUN 2024 - 21 JUN 2024	BURSA	EMPLOYEES PROVIDENT FUND BOARD [SSH]	-1,000	83,758	10.349	19 JUN 2024 - 19 JUN 2024	CTOS	EMPLOYEES PROVIDENT FUND BOARD [SSH]	2,478	364,422	15.776	
21 JUN 2024 - 21 JUN 2024	BURSA	EMPLOYEES PROVIDENT FUND BOARD [SSH]	150	83,908	10.368	25 JUN 2024 - 25 JUN 2024	CYPARK	MR CHUNG CHEE YANG [SSH]	1,320	49,515	6.018	
20 JUN 2024 - 20 JUN 2024	BURSA	EMPLOYEES PROVIDENT FUND BOARD [SSH]	430	84,758	10.473	25 JUN 2024 - 25 JUN 2024	D&O	EMPLOYEES PROVIDENT FUND BOARD [SSH]	187	94,313	7.609	
20 JUN 2024 - 20 JUN 2024	BURSA	EMPLOYEES PROVIDENT FUND BOARD [SSH]	-1,158	84,328	10.42	24 JUN 2024 - 24 JUN 2024	D&O	EMPLOYEES PROVIDENT FUND BOARD [SSH]	-149	94,126	7.594	
21 JUN 2024 - 21 JUN 2024	BURSA	KUMPULAN WANG PERSARAAN (DIPERBADANKAN) [SSH]	-80	88,335	10.915	24 JUN 2024 - 24 JUN 2024	DIALOG	EMPLOYEES PROVIDENT FUND BOARD [SSH]	2,244	916,996	16.25	
19 JUN 2024 - 19 JUN 2024	BURSA	EMPLOYEES PROVIDENT FUND BOARD [SSH]	-214	85,086	10.514	20 JUN 2024 - 20 JUN 2024	DIALOG	EMPLOYEES PROVIDENT FUND BOARD [SSH]	1,366	914,752	16.21	
19 JUN 2024 - 19 JUN 2024	BURSA	EMPLOYEES PROVIDENT FUND BOARD [SSH]	400	85,486	10.563	19 JUN 2024 - 19 JUN 2024	DIALOG	EMPLOYEES PROVIDENT FUND BOARD [SSH]	1,034	913,386	16.19	
21 JUN 2024 - 21 JUN 2024	CABNET	MR TAN BOON SIANG [SSH]	-276	17,462	9.769	25 JUN 2024 - 25 JUN 2024	DPHARMA	EMPLOYEES PROVIDENT FUND BOARD [SSH]	-500	84,296	8.763	
20 JUN 2024 - 21 JUN 2024	CABNET	MR YONG THIAM YUEN [DIR/CEO]	-342	200	0.112	20 JUN 2024 - 20 JUN 2024	DPHARMA	EMPLOYEES PROVIDENT FUND BOARD [SSH]	550	84,796	8.815	
07 JUN 2024 - 07 JUN 2024	CAPITALA	TAN SRI ANTHONY FRANCIS FERNANDES [DIR/CEO]	400	1,027,485	24.144	24 JUN 2024 - 24 JUN 2024	DUFU	LEE SU HUI-FEN ALSO KNOWN AS FLORA SU [SSH]	18	50,955	9.585	
07 JUN 2024 - 07 JUN 2024	CAPITALA	TAN SRI ANTHONY FRANCIS FERNANDES [SSH]	400	1,027,485	24.144	24 JUN 2024 - 24 JUN 2024	DUFU	LEE WEN-JUNG [SSH]	18	51,020	9.597	
21 JUN 2024 - 21 JUN 2024	CBIP	DATUK LIM CHAI BENG [DIR/CEO]	-4,000	197,334	42.106	24 JUN 2024 - 24 JUN 2024	DUFU	PERFECT COMMERCE SDN. BHD. [SSH]	18	50,955	9.585	
21 JUN 2024 - 21 JUN 2024	CBIP	DATUK LIM CHAI BENG [SSH]	-4,000	197,334	42.106	24 JUN 2024 - 24 JUN 2024	E&0	DATO' TEE ENG SENG [DIR/CEO]	30,000	1,061,840	51.123	

Disclaimer: The Information in Insider Activity is extracted from www.shareinvestor.com/fundamental/insider_trades. The information on this page is provided as a service to readers. It does not constitute financial advice and/or any investment recommendations. We assume no liability for damages resulting from or arising out of the use of such information. Whilst every effort is made to ensure accuracy, the information presented is not the official record of shareholder fillings. Readers are advised to read the original fillings on the Bursa Malaysia website at www.bursamalaysia.com







StromWatch Asia Tele:+65.9817.3378 Email: Il.stromasia@gmail.com **WWW.STROMWATCH.SWISS**

Notice Period is 23rd Jun	ne 2024 – 29t	tn june 2024					116 2024 - 23	th June 2024			
	Can ale		Bought /	No. of S			Charle		Bought /	No. of S	
Effective Change Date	Stock Name	Buyer/ Seller Name [Classification]	(Sold) ['000] Total	After Trac	de ['000] % Held	Effective Change Date	Stock Name	Buyer/ Seller Name [Classification]	(Sold) ['000] Total	After Trac	de ['000] % Held
24 JUN 2024 - 24 JUN 2024	E&O	DATO' TEE ENG SENG [SSH]	30,000	1,061,840	51.123	19 JUN 2024 - 19 JUN 2024	IGBREIT	EMPLOYEES PROVIDENT FUND BOARD ("EPF BOARD")	350	413,474	11.456
24 JUN 2024 - 24 JUN 2024	E&O	DATUK TEE ENG HO [DIR/CEO]	30,000	1,062,124	51.136			[SSH]			
24 JUN 2024 - 24 JUN 2024	E&O	DATUK TEE ENG HO [SSH]	30,000	1,061,840	51.123	24 JUN 2024 - 24 JUN 2024 21 JUN 2024 - 21 JUN 2024	IHH	EMPLOYEES PROVIDENT FUND BOARD [SSH] EMPLOYEES PROVIDENT FUND BOARD [SSH]	-192 2,988	992,340 992,742	11.268
24 JUN 2024 - 24 JUN 2024	E&O	KERJAYA PROSPEK DEVELOPMENT (M) SDN BHD [SSH]	30,000	304,928	14.681	20 JUN 2024 - 20 JUN 2024	IHH	EMPLOYEES PROVIDENT FUND BOARD [SSH]	2,184	989,755	11.238
24 JUN 2024 - 24 JUN 2024 24 JUN 2024 - 24 JUN 2024	E&O-LC E&O-LC	DATO' TEE ENG SENG [DIR/CEO] DATUK TEE ENG HO [DIR/CEO]	30,000	376,137 381,369	81.333 82.464	27 JUN 2024 - 27 JUN 2024	IJM	KUMPULAN WANG PERSARAAN (DIPERBADANKAN)	-300	340,401	9.709
27 JUN 2024 - 27 JUN 2024	EATECH	VOULTIER SDN BHD [SSH]	226,388	676,388	51	25 JUN 2024 - 25 JUN 2024	IJM	[SSH] EMPLOYEES PROVIDENT FUND BOARD [SSH]	1,080	577,262	16.464
24 JUN 2024 - 24 JUN 2024	ECONBHD	EMPLOYEES PROVIDENT FUND BOARD [SSH]	500	104,954	7.404	26 JUN 2024 - 26 JUN 2024	IJM	KUMPULAN WANG PERSARAAN (DIPERBADANKAN)	-500	340,701	9.717
24 JUN 2024 - 24 JUN 2024	EFRAME	MR KHOO SOON BENG [DIR/CEO]	-6,000	695	0.191			[SSH]	245		
25 JUN 2024 - 25 JUN 2024	ELKDESA EMETALL	ENG LEE KREDIT SDN BHD [SSH]	-5,280 1,870	141,000 122,629	31.002 44.272	24 JUN 2024 - 24 JUN 2024 25 JUN 2024 - 25 JUN 2024	IJM	EMPLOYEES PROVIDENT FUND BOARD [SSH] KUMPULAN WANG PERSARAAN (DIPERBADANKAN)	345 -2,162	576,182 341,201	16.433 9.731
26 JUN 2024 - 27 JUN 2024 26 JUN 2024 - 27 JUN 2024	EMETALL	DATIN TAN PAK SAY [SSH] DATO' GOH CHENG HUAT [DIR/CEO]	1,870	122,629	44.272			[SSH]			
26 JUN 2024 - 27 JUN 2024	EMETALL	DATO' GOH CHENG HUAT [SSH]	1,870	122,629	44.272	21 JUN 2024 - 21 JUN 2024	IJM	EMPLOYEES PROVIDENT FUND BOARD [SSH]	-7,239 -163	575,837 343,362	16.424 9.793
25 JUN 2024 - 25 JUN 2024	EMETALL	DATIN TAN PAK SAY [SSH]	581	120,759	43.597	24 JUN 2024 - 24 JUN 2024	IJW	KUMPULAN WANG PERSARAAN (DIPERBADANKAN) [SSH]	-103	343,302	9.793
25 JUN 2024 - 25 JUN 2024	EMETALL	DATO: GOLL CHENG HUAT [DIR/CEO]	581	120,759	43.597	20 JUN 2024 - 20 JUN 2024	IJM	EMPLOYEES PROVIDENT FUND BOARD [SSH]	-3,036	583,076	16.63
25 JUN 2024 - 25 JUN 2024 25 JUN 2024 - 25 JUN 2024	F&N	DATO' GOH CHENG HUAT [SSH] EMPLOYEES PROVIDENT FUND BOARD [SSH]	581 66	120,759 41,794	43.597 11.395	21 JUN 2024 - 21 JUN 2024	IJM	KUMPULAN WANG PERSARAAN (DIPERBADANKAN) [SSH]	131	343,525	9.798
24 JUN 2024 - 24 JUN 2024	F&N	EMPLOYEES PROVIDENT FUND BOARD [SSH]	210	41,728	11.377	19 JUN 2024 - 19 JUN 2024	IJM	EMPLOYEES PROVIDENT FUND BOARD [SSH]	-1,199	586,112	16.717
21 JUN 2024 - 21 JUN 2024	F&N	EMPLOYEES PROVIDENT FUND BOARD [SSH]	-222	41,518	11.32	27 JUN 2024 - 27 JUN 2024	INARI	KUMPULAN WANG PERSARAAN (DIPERBADANKAN) [SSH]	415	356,319	9.44
20 JUN 2024 - 20 JUN 2024	F&N	EMPLOYEES PROVIDENT FUND BOARD [SSH]	150	41,740	11.38	25 JUN 2024 - 25 JUN 2024	INARI	EMPLOYEES PROVIDENT FUND BOARD [SSH]	2,812	341,125	9.038
19 JUN 2024 - 19 JUN 2024 24 JUN 2024 - 24 JUN 2024	F&N FOCUSP	EMPLOYEES PROVIDENT FUND BOARD [SSH] PERBADANAN NASIONAL BERHAD [SSH]	-299	41,590 43,261	9.364	24 JUN 2024 - 24 JUN 2024	INARI	EMPLOYEES PROVIDENT FUND BOARD [SSH]	-653	338,313	8.964
21 JUN 2024 - 21 JUN 2024	FOCUSP	PERBADANAN NASIONAL BERHAD [SSH]	-225	43,560	9.429	25 JUN 2024 - 25 JUN 2024	INARI	KUMPULAN WANG PERSARAAN (DIPERBADANKAN) [SSH]	495	355,904	9.429
25 JUN 2024 - 25 JUN 2024	FRONTKN	EMPLOYEES PROVIDENT FUND BOARD [SSH]	964	175,232	11.137	20 JUN 2024 - 20 JUN 2024	INARI	EMPLOYEES PROVIDENT FUND BOARD [SSH]	-3,199	338,966	8.996
24 JUN 2024 - 24 JUN 2024	FRONTKN	EMPLOYEES PROVIDENT FUND BOARD [SSH]	3,139	174,267	11.076	21 JUN 2024 - 21 JUN 2024	INARI	KUMPULAN WANG PERSARAAN (DIPERBADANKAN) [SSH]	985	355,408	9.433
21 JUN 2024 - 21 JUN 2024 20 JUN 2024 - 20 JUN 2024	FRONTKN FRONTKN	EMPLOYEES PROVIDENT FUND BOARD [SSH] EMPLOYEES PROVIDENT FUND BOARD [SSH]	-834 274	171,128 171,962	10.876	19 JUN 2024 - 19 JUN 2024	INARI	EMPLOYEES PROVIDENT FUND BOARD [SSH]	-7,611	342,164	9.081
19 JUN 2024 - 19 JUN 2024	FRONTKN	EMPLOYEES PROVIDENT FUND BOARD [SSH] EMPLOYEES PROVIDENT FUND BOARD [SSH]	1,426	171,962	10.929	24 JUN 2024 - 24 JUN 2024	INFOTEC	MR CHOO WEI CHUEN [DIR/CEO]	-17,000	154,109	42.427
25 JUN 2024 - 25 JUN 2024	GAMUDA	EMPLOYEES PROVIDENT FUND BOARD (EPF BOARD)	3,641	251,197	9.06	24 JUN 2024 - 24 JUN 2024	INFOTEC	MR CHOO WEI CHUEN [SSH]	-17,000	154,109	42.427
24 JUN 2024 - 24 JUN 2024	GAMUDA	[SSH] EMPLOYEES PROVIDENT FUND BOARD (EPF BOARD)	3,208	247,556	8.93	25 JUN 2024 - 25 JUN 2024 25 JUN 2024 - 25 JUN 2024	INTA	DR LIM PANG KIAM [DIR/CEO] MR LIM 001 JO0 [DIR/CEO]	40	200	0.036 41.14
		[SSH]				25 JUN 2024 - 25 JUN 2024	INTA	MR LIM OOI JOO [SSH]	40	225,541	41.14
26 JUN 2024 - 26 JUN 2024	GAMUDA	DATO' LIN YUN LING [DIR/CEO]	1,200	80,415	2.9	25 JUN 2024 - 25 JUN 2024	IOICORP	EMPLOYEES PROVIDENT FUND BOARD [SSH]	1,349	788,904	12.717
21 JUN 2024 - 21 JUN 2024	GAMUDA	EMPLOYEES PROVIDENT FUND BOARD (EPF BOARD) [SSH]	4,322	244,348	8.81	21 JUN 2024 - 21 JUN 2024	IOICORP	EMPLOYEES PROVIDENT FUND BOARD [SSH]	3,000	787,554	12.695
20 JUN 2024 - 20 JUN 2024	GAMUDA	EMPLOYEES PROVIDENT FUND BOARD (EPF BOARD) [SSH]	859	240,025	8.66	20 JUN 2024 - 20 JUN 2024	IOICORP	EMPLOYEES PROVIDENT FUND BOARD [SSH]	2,250	784,554	12.647
19 JUN 2024 - 19 JUN 2024	GAMUDA	EMPLOYEES PROVIDENT FUND BOARD (EPF BOARD)	-259	239,166	8.63	19 JUN 2024 - 19 JUN 2024 25 JUN 2024 - 25 JUN 2024	IOICORP	EMPLOYEES PROVIDENT FUND BOARD [SSH] EMPLOYEES PROVIDENT FUND BOARD [SSH]	1,000	782,304 374,885	6.808
		[SSH]				24 JUN 2024 - 24 JUN 2024	IOIPG	EMPLOYEES PROVIDENT FUND BOARD [SSH]	2,000	373,884	6.79
25 JUN 2024 - 25 JUN 2024 24 JUN 2024 - 24 JUN 2024	GASMSIA GASMSIA	EMPLOYEES PROVIDENT FUND BOARD [SSH] EMPLOYEES PROVIDENT FUND BOARD [SSH]	18 50	70,345 70,327	5.478 5.477	21 JUN 2024 - 21 JUN 2024	IOIPG	EMPLOYEES PROVIDENT FUND BOARD [SSH]	3,105	371756	6.752
21 JUN 2024 - 21 JUN 2024	GASMSIA	EMPLOYEES PROVIDENT FUND BOARD [SSH]	783	70,278	5.473	20 JUN 2024 - 20 JUN 2024	IOIPG	EMPLOYEES PROVIDENT FUND BOARD [SSH]	100	368,559	6.694
20 JUN 2024 - 20 JUN 2024	GASMSIA	EMPLOYEES PROVIDENT FUND BOARD [SSH]	302	69,494	5.412	19 JUN 2024 - 19 JUN 2024 24 JUN 2024 - 24 JUN 2024	JAG	EMPLOYEES PROVIDENT FUND BOARD [SSH] DATIN TAN SIEW CHING [DIR/CEO]	3,250	368,252 23,339	6.688 3.163
25 JUN 2024 - 27 JUN 2024	GHLSYS	NTT DATA JAPAN CORPORATION [SSH]	24,696	939,165	82.275	24 JUN 2024 - 24 JUN 2024	JAG	DATIN TAN SIEW CHING [DIR/CEO]	11,670	11,670	3.163
24 JUN 2024 - 24 JUN 2024 21 JUN 2024 - 21 JUN 2024	GHLSYS	NTT DATA JAPAN CORPORATION [SSH] NTT DATA JAPAN CORPORATION [SSH]	69,822 68,387	914,470 844,647	73.995	24 JUN 2024 - 24 JUN 2024	JAG	DATO' NG AIK KEE [SSH]	38,300	229,800	31.146
25 JUN 2024 - 25 JUN 2024	GLOMAC	SHAPADU CAPITAL SDN. BHD. [SSH]	100	89,240	11.627	24 JUN 2024 - 24 JUN 2024	JAG	DATO' NG MEOW GIAK [DIR/CEO]	30,296	30,296	8.212
20 JUN 2024 - 20 JUN 2024	GREENYB	MR THAM FOO KEONG [DIR/CEO]	-690	310,248	57.21	24 JUN 2024 - 24 JUN 2024 24 JUN 2024 - 24 JUN 2024	JAG JAG	DATO' NG MEOW GIAK [DIR/CEO] DATO' NG MEOW GIAK [SSH]	10,099	60,592 60,592	8.212 8.212
20 JUN 2024 - 20 JUN 2024	GREENYB	MR THAM FOO KEONG [SSH]	-690	310,248	57.21	24 JUN 2024 - 24 JUN 2024	JAG	LIBRA VALEN SDN. BHD. [SSH]	8,095	48,571	6.583
20 JUN 2024 - 20 JUN 2024	GREENYB	MR THAM KIN-ON [DIR/CEO]	-690	23,410	4.317	24 JUN 2024 - 24 JUN 2024	JAG	MR NG YAW LONG [SSH]	7,294	43,767	5.932
26 JUN 2024 - 26 JUN 2024 27 JUN 2024 - 27 JUN 2024	GUH HEXIND	DATUK SERI KENNETH H'NG BAK TEE [DIR/CEO] MR SHAM WENG KONG [DIR/CEO]	59	7,619 1,800	2.701 0.066	24 JUN 2024 - 24 JUN 2024	JAG	NKK CAPITAL SDN. BHD. [SSH]	8,171	49,026	6.645
26 JUN 2024 - 26 JUN 2024	HEXTAR	DATO' ONG CHOO MENG [SSH]	920	2,377,531	61.339	27 JUN 2024 - 27 JUN 2024	JIANKUN	MR EDWIN SILVESTER DAS [DIR/CEO]	-400	16,739	3.369
26 JUN 2024 - 26 JUN 2024	HEXTAR	DATO' ONG SOON HO [DIR/CEO]	920	2,377,531	61.339	26 JUN 2024 - 26 JUN 2024 24 JUN 2024 - 25 JUN 2024	JIANKUN	MR TERENCE CHEAH EU LEE [DIR/CEO] MR TERENCE CHEAH EU LEE [DIR/CEO]	532 1,753	9,269 8,737	1.866
26 JUN 2024 - 26 JUN 2024	HEXTAR	DATO' ONG SOON HO [SSH]	920	2,377,531	61.339	25 JUN 2024 - 25 JUN 2024	KERJAYA	EMPLOYEES PROVIDENT FUND BOARD [SSH]	274	69,956	5.547
25 JUN 2024 - 25 JUN 2024 25 JUN 2024 - 25 JUN 2024	HEXTECH	DATO' ONG CHOO MENG [DIR/CEO] DATO' ONG CHOO MENG [SSH]	-12,960 -12,960	1,308,669	63.577	24 JUN 2024 - 24 JUN 2024	KERJAYA	EMPLOYEES PROVIDENT FUND BOARD [SSH]	104	69,683	5.526
20 JUN 2024 - 21 JUN 2024	HEXTECH	DATO ONG CHOO MENG [DIR/CEO]	15,831	1,321,629	64.207	20 JUN 2024 - 24 JUN 2024	KGB	MR SOO YUIT WENG [DIR/CEO]	60	610	0.33
20 JUN 2024 - 21 JUN 2024	HEXTECH	DATO' ONG CHOO MENG [SSH]	15,831	1,321,629	64.207	26 JUN 2024 - 26 JUN 2024 24 JUN 2024 - 24 JUN 2024	KITACON	MISS QUA MU IM [DIR/CEO] EMPLOYEES PROVIDENT FUND BOARD [SSH]	368 100	368 192,060	10.638
27 JUN 2024 - 27 JUN 2024	HHRG	MR GOH BOON LEONG [SSH]	-9,000	157,764	18.171	24 JUN 2024 - 24 JUN 2024	KLCC	EMPLOYEES PROVIDENT FUND BOARD [SSH]	100	192,060	10.638
24 JUN 2024 - 25 JUN 2024	HHRG	MR GOH BOON LEONG [SSH]	-14,000	166,764	19.208	19 JUN 2024 - 19 JUN 2024	KLCC	EMPLOYEES PROVIDENT FUND BOARD [SSH]	3	191,960	10.633
21 JUN 2024 - 21 JUN 2024 25 JUN 2024 - 25 JUN 2024	HLBANK	MR GOH BOON LEONG [SSH] EMPLOYEES PROVIDENT FUND BOARD [SSH]	-7,000 467	180,764 206,066	9.876	19 JUN 2024 - 19 JUN 2024	KLCC	EMPLOYEES PROVIDENT FUND BOARD [SSH]	3	191,960	10.633
21 JUN 2024 - 21 JUN 2024	HLBANK	EMPLOYEES PROVIDENT FUND BOARD [SSH]	174	205,599	9.853	25 JUN 2024 - 25 JUN 2024	KLK	EMPLOYEES PROVIDENT FUND BOARD [SSH]	609	160,619	14.65
20 JUN 2024 - 20 JUN 2024	HLBANK	EMPLOYEES PROVIDENT FUND BOARD [SSH]	37	205,426	9.845	24 JUN 2024 - 24 JUN 2024 21 JUN 2024 - 21 JUN 2024	KLK	EMPLOYEES PROVIDENT FUND BOARD [SSH] EMPLOYEES PROVIDENT FUND BOARD [SSH]	263 500	160,010 159,747	14.594
19 JUN 2024 - 19 JUN 2024	HLBANK	EMPLOYEES PROVIDENT FUND BOARD [SSH]	168	205,389	9.843	20 JUN 2024 - 20 JUN 2024	KLK	EMPLOYEES PROVIDENT FUND BOARD [SSH]	782	159,247	14.524
21 JUN 2024 - 21 JUN 2024 21 JUN 2024 - 21 JUN 2024	HTPADU HTPADU	DATO' SRI MOHD HILMEY BIN MOHD TAIB [DIR/CEO] DATO' SRI MOHD HILMEY BIN MOHD TAIB [SSH]	40	18,233 18,233	17.821 17.821	19 JUN 2024 - 19 JUN 2024	KLK	EMPLOYEES PROVIDENT FUND BOARD [SSH]	250	158,465	14.453
21 JUN 2024 - 21 JUN 2024 21 JUN 2024 - 21 JUN 2024	ICON	DATO SRI MOHD HILMEY BIN MOHD TAIB [SSH] DATO' SRI HADIAN BIN HASHIM [DIR/CEO]	-388	23,962	3.849	24 JUN 2024 - 25 JUN 2024	KNM	DATO' TUNKU YAACOB KHYRA [DIR/CEO]	7,000	735,840	18.196
27 JUN 2024 - 27 JUN 2024	IFCAMSC	MR YONG KEANG CHEUN [DIR/CEO]	680	229,546	37.929	24 JUN 2024 - 25 JUN 2024 24 JUN 2024 - 25 JUN 2024	KNM	DATO' TUNKU YAACOB KHYRA [SSH] MAA GROUP BERHAD [SSH]	7,000	735,840 697,640	18.196 17.251
27 JUN 2024 - 27 JUN 2024	IFCAMSC	MR YONG KEANG CHEUN [SSH]	680	229,546	37.929	21 JUN 2024 - 21 JUN 2024	KNM	DATO' TUNKU YAACOB KHYRA [DIR/CEO]	4,000	728,840	18.022
27 JUN 2024 - 27 JUN 2024 27 JUN 2024 - 27 JUN 2024	IFCAMSC IFCAMSC	MR YONG KIAN KEONG [DIR/CEO] MR YONG KIAN KEONG [SSH]	680	229,546 229,546	37.929 37.929	21 JUN 2024 - 21 JUN 2024	KNM	DATO' TUNKU YAACOB KHYRA [SSH]	4,000	728,840	18.022
25 JUN 2024 - 25 JUN 2024 25 JUN 2024 - 25 JUN 2024	IGBB	MR YONG KIAN KEONG [SSH] HSBC ASIA HOLDINGS LIMITED (HAHO) [SSH]	-5	90,382	6.758	21 JUN 2024 - 21 JUN 2024	KNM	MAA GROUP BERHAD [SSH]	4,000	690,640	17.078
25 JUN 2024 - 25 JUN 2024	IGBB	HSBC HOLDINGS PLC (HGHQ) [SSH]	-5	90,382	6.758	19 JUN 2024 - 19 JUN 2024	KOSSAN	EMPLOYEES PROVIDENT FUND BOARD [SSH]	-890 -11	140,961 350	5.524 0.044
25 JUN 2024 - 25 JUN 2024	IGBB	HSBC INTERNATIONAL TRUSTEE (HOLDINGS) PTE. LTD. (HTHL) [SSH]	-5	90,382	6.758	21 JUN 2024 - 21 JUN 2024 26 JUN 2024 - 26 JUN 2024	LAGENDA	MR CHUA CHAI HUA [DIR/CEO] DATO' DOH JEE CHAI [SSH]	-11 400	483,162	57.703
25 JUN 2024 - 25 JUN 2024	IGBB	HSBC INTERNATIONAL TRUSTEE LIMITED (HKIT) [SSH]	-5	90,382	6.758	26 JUN 2024 - 26 JUN 2024	LAGENDA	DATO' DOH JEE MING [DIR/CEO]	400	496,662	59.315
25 JUN 2024 - 25 JUN 2024	IGBB	THE HONGKONG AND SHANGHAI BANKING CORPORA-	-5	90,382	6.758	26 JUN 2024 - 26 JUN 2024	LAGENDA	DATO' DOH JEE MING [SSH]	400	496,662	59.315
24 JUN 2024 - 24 JUN 2024	IGBB	TION LIMITED (HBAP) [SSH] TAN CHIN NAM SDN BHD ("TCNSB") [SSH]	1,167	667,040	49.879	26 JUN 2024 - 26 JUN 2024	LAGENDA	DATO' DOH TEE LEONG [SSH]	400	487,341	58.202
24 JUN 2024 - 24 JUN 2024	IGBB	HSBC ASIA HOLDINGS LIMITED (HAHO) [SSH]	-1,880	90,387	6.759	26 JUN 2024 - 26 JUN 2024 26 JUN 2024 - 26 JUN 2024	LAGENDA	LAGENDA LAND SDN BHD [SSH] DATO' MOHAMED SHARIL BIN MOHAMED TARMIZI	100	445,590 100	53.216 0.012
24 JUN 2024 - 24 JUN 2024	IGBB	HSBC HOLDINGS PLC (HGHQ) [SSH]	-1,880	90,387	6.759			[DIR/CEO]			
24 JUN 2024 - 24 JUN 2024	IGBB	HSBC INTERNATIONAL TRUSTEE (HOLDINGS) PTE. LTD. (HTHL) [SSH]	-1,880	90,387	6.759	24 JUN 2024 - 25 JUN 2024	LAGENDA	DATO' DON JEE CHAI [SSH]	1,330	482,762	57.655
24 JUN 2024 - 24 JUN 2024	IGBB	HSBC INTERNATIONAL TRUSTEE LIMITED (HKIT) [SSH]	-1,880	90,387	6.759	24 JUN 2024 - 25 JUN 2024 24 JUN 2024 - 25 JUN 2024	LAGENDA	DATO' DOH JEE MING [DIR/CEO] DATO' DOH JEE MING [SSH]	1,330	496,262 496,262	59.267 59.267
24 JUN 2024 - 24 JUN 2024	IGBB	THE HONGKONG AND SHANGHAI BANKING CORPORA-	-1,880	90,387	6.759	24 JUN 2024 - 25 JUN 2024	LAGENDA	DATO DON'SEE MING [SSH]	1,330	486,941	58.154
19 JUN 2024 - 20 JUN 2024	IGBB	TION LIMITED (HBAP) [SSH] HSBC ASIA HOLDINGS LIMITED (HAHO) [SSH]	-28	92,267	6.899	24 JUN 2024 - 25 JUN 2024	LAGENDA	LAGENDA LAND SDN BHD [SSH]	1,330	445,190	53.168
19 JUN 2024 - 20 JUN 2024	IGBB	HSBC HOLDINGS PLC (HGHQ) [SSH]	-28	92,267	6.899	27 JUN 2024 - 27 JUN 2024	LAMBO	CHEETAH HOLDINGS BERHAD [SSH]	-4,902	289,665	18.803
19 JUN 2024 - 20 JUN 2024	IGBB	HSBC INTERNATIONAL TRUSTEE (HOLDINGS) PTE. LTD.	-28	92,267	6.899	27 JUN 2024 - 27 JUN 2024	LAMBO	CHEETAH MARKETING SDN BHD [SSH]	-4,902	289,665	18.803
19 JUN 2024 - 20 JUN 2024	IGBB	(HTHL) [SSH] HSBC INTERNATIONAL TRUSTEE LIMITED (HKIT) [SSH]	-28	92,267	6.899	24 JUN 2024 - 24 JUN 2024	LBS	KUMPULAN WANG PERSARAAN (DIPERBADANKAN) [SSH]	-472	172,440	11.126
19 JUN 2024 - 20 JUN 2024	IGBB	THE HONGKONG AND SHANGHAI BANKING CORPORA-	-28	92,267	6.899	21 JUN 2024 - 21 JUN 2024	LBS	KUMPULAN WANG PERSARAAN (DIPERBADANKAN) [SSH]	-902	172,912	11.156
27 JUN 2024 - 27 JUN 2024	IGBREIT	TION LIMITED (HBAP) [SSH] KUMPULAN WANG PERSARAAN (DEPERBADANKAN)	-820	246,848	6.84	25 JUN 2024 - 25 JUN 2024	LEFORM	MR LAW KOK THYE [DIR/CEO]	1,000	1,102,349	74.432
		[SSH]				25 JUN 2024 - 25 JUN 2024	LEFORM	MR LAW KOK THYE [SSH]	1,000	1,102,349	74.432
25 JUN 2024 - 25 JUN 2024	IGBREIT	EMPLOYEES PROVIDENT FUND BOARD ("EPF BOARD") [SSH]	-237	412,796	11.437	21 JUN 2024 - 21 JUN 2024	LFECORP	MR LIEW KIAM WOON [CEL]	8,000	85,154	7.681
24 JUN 2024 - 24 JUN 2024	IGBREIT	EMPLOYEES PROVIDENT FUND BOARD ("EPF BOARD")	-441	413,033	11.444	21 JUN 2024 - 21 JUN 2024 26 JUN 2024 - 26 JUN 2024	LFECORP M&A	MR LIEW KIAM WOON [SSH] CIK SITI NUR AISHAH BINTI ISHAK [SSH]	8,000 -3,820	85,154 114,804	7.681 5.744
21 JUN 2024 - 21 JUN 2024	IGBREIT	[SSH] KUMPULAN WANG PERSARAAN (DEPERBADANKAN)	584	247,668	6.862	24 JUN 2024 - 24 JUN 2024	M&A	CIK SITI NUR AISHAH BINTI ISHAK [SSH]	1,700	118,624	5.935
		[SSH]		.,		21 JUN 2024 - 21 JUN 2024	M&A	CIK SITI NUR AISHAH BINTI ISHAK [SSH]	539	116,924	5.85

Notice Period is 23rd June 2024 – 29th June 2024						Notice Period is 23rd Jui	ne 2024 – 29	th June 2024			
Effective Change Date	Stock	Buser/ Seller Name (Classification)	Bought / (Sold) ['000]	No. of S After Trac		Effective Change Date	Stock	Buyen/ Salley Name (Classification)	Bought / (Sold) ['000]	No. of S After Tra	
Effective Change Date	Name	Buyer/ Seller Name [Classification]	Total	Total	% Held	Effective Change Date	Name	Buyer/ Seller Name [Classification]	Total	Total	% Held
20 JUN 2024 - 21 JUN 2024	M&A	DATO' SRI THONG KOK KHEE [SSH]	11,500	1,127,219	56.397	19 JUN 2024 - 19 JUN 2024	PCHEM	EMPLOYEES PROVIDENT FUND BOARD ("EPF BOARD") [SSH]	260	937712	11.721
20 JUN 2024 - 21 JUN 2024	M&A		11,500	1,127,219	56.397	24 JUN 2024 - 24 JUN 2024	PECCA	DATIN SAM YIN THING [DIR/CEO]	100	425037	56.537
20 JUN 2024 - 21 JUN 2024 26 JUN 2024 - 27 JUN 2024	M&A MAGNI	INSAS PLAZA SDN BHD [SSH] MR TAN POAY SENG [DIR/CEO]	11,500 200	118,128 126,000	5.91 29.07	24 JUN 2024 - 24 JUN 2024	PECCA	DATIN SAM YIN THING [SSH]	100	425037	56.537
21 JUN 2024 - 21 JUN 2024	MAGNI		11	125,800	29.02	27 JUN 2024 - 27 JUN 2024	PENTA	KUMPULAN WANG PERSARAAN (DIPERBADANKAN) [SSH]	-418	44983	6.324
19 JUN 2024 - 19 JUN 2024	MATRIX		24	63,965	5.112	21 JUN 2024 - 21 JUN 2024	PENTA	KUMPULAN WANG PERSARAAN (DIPERBADANKAN) [SSH]	-540	45401	6.383
25 JUN 2024 - 25 JUN 2024 25 JUN 2024 - 25 JUN 2024	MAYBANK MAYBANK	EMPLOYEES PROVIDENT FUND BOARD [SSH] AMANAHRAYA TRUSTEES BERHAD - AMANAH SAHAM	1,798 6,000	1,553,812 3,722,704	12.877 30.85	19 JUN 2024 - 19 JUN 2024	PENTA	EMPLOYEES PROVIDENT FUND BOARD [SSH]	68	59394	8.35
		BUMIPUTERA [SSH]				24 JUN 2024 - 24 JUN 2024	PERDANA	DATUK LING SUK KIONG [SSH]	1,000	1413390	63.533
24 JUN 2024 - 24 JUN 2024 24 JUN 2024 - 24 JUN 2024	MAYBANK MAYBANK	EMPLOYEES PROVIDENT FUND BOARD [SSH] AMANAHRAYA TRUSTEES BERHAD - AMANAH SAHAM	-2,682 5,521	1,552,014 3,716,704	12.862 30.801	21 JUN 2024 - 21 JUN 2024 21 JUN 2024 - 21 JUN 2024	PERTAMA PERTAMA	CGS INTERNATIONAL HOLDINGS LIMITED [SSH] CGS INTERNATIONAL SECURITIES GROUP MALAYSIA	-150 -150	31100 31100	7.1
		BUMIPUTERA [SSH]						SDN. BHD.(FORMERLY KNOWN AS CGS-CIMB HOLD- INGS SDN. BHD.) [SSH]			
21 JUN 2024 - 21 JUN 2024 20 JUN 2024 - 20 JUN 2024	MAYBANK MAYBANK	EMPLOYEES PROVIDENT FUND BOARD [SSH] EMPLOYEES PROVIDENT FUND BOARD [SSH]	966 -200	1,554,696 1,553,730	12.884	21 JUN 2024 - 21 JUN 2024	PERTAMA	CGS INTERNATIONAL SECURITIES MALAYSIA SDN. BHD. (FORMERLY KNOWN AS CGS-CIMB SECURITIES	-150	31100	7.1
19 JUN 2024 - 19 JUN 2024	MAYBANK		8,000	1,553,931	12.878	04	DEDTALL	SDN. BHD.) [SSH]	150	01100	7.1
25 JUN 2024 - 25 JUN 2024	MENANG	MISS LIEW SOOK PIN [DIR/CEO]	10,000	77,267	13.733	21 JUN 2024 - 21 JUN 2024 25 JUN 2024 - 25 JUN 2024	PETTAMA PETDAG	CHINA GALAXY SECURITIES CO. LTD. [SSH] EMPLOYEES PROVIDENT FUND BOARD ("EPF BOARD")	-150 200	31100 122989	7.1
25 JUN 2024 - 25 JUN 2024 25 JUN 2024 - 25 JUN 2024	MENANG MENANG	MISS LIEW SOOK PIN [SSH] MR TOH MAY FOOK [DIR/CEO]	10,000	77,267 102,109	13.733 18.148	24 JUN 2024 - 24 JUN 2024	PETDAG	[SSH] EMPLOYEES PROVIDENT FUND BOARD ("EPF BOARD")	84	122789	12.36
25 JUN 2024 - 25 JUN 2024	MENANG	MR TOH MAY FOOK [SSH]	10,000	102,109	18.148			[SSH]			
25 JUN 2024 - 25 JUN 2024	MENANG	TTYC HOLDINGS SDN. BHD. [SSH]	10,000	41,009	7.289	21 JUN 2024 - 21 JUN 2024	PETDAG	EMPLOYEES PROVIDENT FUND BOARD ("EPF BOARD") [SSH]	200	122744	12.355
27 JUN 2024 - 27 JUN 2024	MISC	KUMPULAN WANG PERSARAAN (DIPERBADANKAN) (KWAP) [SSH]	50	231,977	5.197	25 JUN 2024 - 25 JUN 2024	PETGAS	EMPLOYEES PROVIDENT FUND BOARD [SSH]	500	259448	13.112
25 JUN 2024 - 25 JUN 2024	MISC		4,113	537,385	12.039	24 JUN 2024 - 24 JUN 2024 20 JUN 2024 - 20 JUN 2024	PETGAS PETGAS	EMPLOYEES PROVIDENT FUND BOARD [SSH] EMPLOYEES PROVIDENT FUND BOARD [SSH]	9 285	258948 258939	13.087
24 JUN 2024 - 24 JUN 2024 25 JUN 2024 - 25 JUN 2024	MISC	EMPLOYEES PROVIDENT FUND BOARD [SSH] KUMPULAN WANG PERSARAAN (DIPERBADANKAN)	3,350 -1,000	533,273 231,927	11.947 5.195	19 JUN 2024 - 19 JUN 2024	PETGAS	EMPLOYEES PROVIDENT FUND BOARD [SSH]	369	258654	13.072
		(KWAP) [SSH]				24 JUN 2024 - 24 JUN 2024	PGF	EQUAPLUS SDN BHD [SSH]	12,500	83693	43.18
21 JUN 2024 - 21 JUN 2024 20 JUN 2024 - 20 JUN 2024	MISC	EMPLOYEES PROVIDENT FUND BOARD [SSH] EMPLOYEES PROVIDENT FUND BOARD [SSH]	1,178 -348	529,923 528,744	11.872	24 JUN 2024 - 24 JUN 2024 24 JUN 2024 - 24 JUN 2024	PGF PGF	MR FONG WAH KAI [DIR/CEO] MR FONG WAH KAI [SSH]	12,500 12,500	90475	46.68
21 JUN 2024 - 21 JUN 2024	MISC	KUMPULAN WANG PERSARAAN (DIPERBADANKAN)	-142	232,927	5.218	25 JUN 2024 - 25 JUN 2024	PPB	EMPLOYEES PROVIDENT FUND BOARD [SSH]	-3,056	168580	11.85
19 JUN 2024 - 19 JUN 2024	MISC	(KWAP) [SSH] EMPLOYEES PROVIDENT FUND BOARD [SSH]	-553	529,092	11.853	24 JUN 2024 - 24 JUN 2024	PPB	EMPLOYEES PROVIDENT FUND BOARD [SSH]	286	168080	11.815
27 JUN 2024 - 27 JUN 2024	MKHOP		35	88	0.009	21 JUN 2024 - 21 JUN 2024 20 JUN 2024 - 20 JUN 2024	PPB PPB	EMPLOYEES PROVIDENT FUND BOARD [SSH] EMPLOYEES PROVIDENT FUND BOARD [SSH]	500	167794 167294	11.795
25 JUN 2024 - 25 JUN 2024	мкнор		35	53	0.005	19 JUN 2024 - 19 JUN 2024	PPB	EMPLOYEES PROVIDENT FUND BOARD [SSH]	147	166794	11.725
26 JUN 2024 - 26 JUN 2024	MPI	MR MANUEL ZARAUZA BRANDULAS [DIR/CEO]	-14 -4	312	0.157	20 JUN 2024 - 20 JUN 2024 25 JUN 2024 - 25 JUN 2024	PRESTAR QL	DATO' SIEW MUN WAI [DIR/CEO] EMPLOYEES PROVIDENT FUND BOARD [SSH]	-30 681	186 129992	0.052 5.341
20 JUN 2024 - 20 JUN 2024 27 JUN 2024 - 27 JUN 2024	MPI MRCB	MR MANUEL ZARAUZA BRANDULAS [DIR/CEO] LEMBAGA TABUNG HAJI [SSH]	-3,000	326 239,660	0.164 5.365	24 JUN 2024 - 24 JUN 2024	QL	EMPLOYEES PROVIDENT FUND BOARD [SSH]	-393	129392	5.313
26 JUN 2024 - 26 JUN 2024	MRCB	LEMBAGA TABUNG HAJI [SSH]	-2,000	242,660	5.432	21 JUN 2024 - 21 JUN 2024	QL	EMPLOYEES PROVIDENT FUND BOARD [SSH]	2,106	129704	5.33
25 JUN 2024 - 25 JUN 2024	MRCB	LEMBAGA TABUNG HAJI [SSH]	-2,000	244,660	5.476	20 JUN 2024 - 20 JUN 2024 19 JUN 2024 - 19 JUN 2024	QL QL	EMPLOYEES PROVIDENT FUND BOARD [SSH] EMPLOYEES PROVIDENT FUND BOARD [SSH]	1,033 450	127598 126564	5.243 5.201
24 JUN 2024 - 24 JUN 2024 25 JUN 2024 - 25 JUN 2024	MRCB	LEMBAGA TABUNG HAJI [SSH] EMPLOYEES PROVIDENT FUND BOARD [SSH]	-2,000 1,070	246,660 621,339	5.521 6.574	13 JUN 2024 - 13 JUN 2024	RANHILL	PERBADANAN SETIAUSAHA KERAJAAN JOHOR [THE	585	117511	9.068
27 JUN 2024 - 27 JUN 2024	MYEG	KUMPULAN WANG PERSARAAN (DIPERBADANKAN)	-8,191	427,923	5.737	13 JUN 2024 - 13 JUN 2024	RANHILL	STATE SECRETARY JOHORE (INCORPORATED)] [SSH] STATE GOVERNMENT OF JOHOR [SSH]	585	117511	9.068
26 JUN 2024 - 26 JUN 2024	MYEG	[SSH] KUMPULAN WANG PERSARAAN (DIPERBADANKAN)	-4.703	436,114	5.847	26 JUN 2024 - 27 JUN 2024	RESINTC	MISS WEI HWEI HONG [DIR/CEO]	728	16697	8.589
	10/50	[SSH]	0.040		5.000	26 JUN 2024 - 27 JUN 2024	RESINTC	MISS WEI HWEI HONG [SSH]	728	16697	8.589
25 JUN 2024 - 25 JUN 2024	MYEG	KUMPULAN WANG PERSARAAN (DIPERBADANKAN) [SSH]	-3,362	440,816	5.909	26 JUN 2024 - 27 JUN 2024 26 JUN 2024 - 27 JUN 2024	RESINTC RESINTC	MR TEH LENG KANG [DIR/CEO] MR TEH LENG KANG [SSH]	728 728	16697 16697	8.589 8.589
24 JUN 2024 - 24 JUN 2024	MYEG	KUMPULAN WANG PERSARAAN (DIPERBADANKAN) [SSH]	-3,138	444,178	5.955	21 JUN 2024 - 25 JUN 2024	RESINTC	MISS WEI HWEI HONG [DIR/CEO]	1,018	15969	8.214
21 JUN 2024 - 21 JUN 2024	MYEG	KUMPULAN WANG PERSARAAN (DIPERBADANKAN)	-4,552	447,316	5.997	21 JUN 2024 - 25 JUN 2024 21 JUN 2024 - 25 JUN 2024	RESINTC RESINTC	MISS WEI HWEI HONG [SSH] MR TEH LENG KANG [DIR/CEO]	1,018	15969 15969	8.214 8.214
26 JUN 2024 - 27 JUN 2024	NCT	[SSH] DATO' SRI YAP NGAN CHOY [DIR/CEO]	5,401	834,378	53.466	21 JUN 2024 - 25 JUN 2024	RESINTC	MR TEH LENG KANG [SSH]	1,018	15969	8.214
26 JUN 2024 - 27 JUN 2024	NCT	DATO' SRI YAP NGAN CHOY [SSH]	5,401	834,378	53.466	27 JUN 2024 - 27 JUN 2024	RGB	DATUK LIM TOW BOON [DIR/CEO]	-2,000	5089	0.33
24 JUN 2024 - 25 JUN 2024	NCT	DATO' SRI YAP NGAN CHOY [DIR/CEO]	5,249	828,977	53.121	25 JUN 2024 - 25 JUN 2024 24 JUN 2024 - 24 JUN 2024	RHBBANK	EMPLOYEES PROVIDENT FUND BOARD [SSH] EMPLOYEES PROVIDENT FUND BOARD [SSH]	-4,886 -7,956	1766640 1771526	40.524
24 JUN 2024 - 25 JUN 2024 21 JUN 2024 - 21 JUN 2024	NCT		5,249 116	828,977 116	53.121 0.007	25 JUN 2024 - 25 JUN 2024	RHBBANK	KUMPULAN WANG PERSARAAN (DIPERBADANKAN)	-1,029	248628	5.703
21 JUN 2024 - 21 JUN 2024	NCT	DATO' SRI YAP NGAN CHOY [DIR/CEO]	2,474	823,729	52.785	21 JUN 2024 - 21 JUN 2024	RHBBANK	[SSH] EMPLOYEES PROVIDENT FUND BOARD [SSH]	2,714	1779482	40.819
21 JUN 2024 - 21 JUN 2024	NCT		2,474	823729	52.785	24 JUN 2024 - 24 JUN 2024	RHBBANK	KUMPULAN WANG PERSARAAN (DIPERBADANKAN)	-233	249657	5.726
25 JUN 2024 - 25 JUN 2024 24 JUN 2024 - 24 JUN 2024	NESTLE NESTLE	EMPLOYEES PROVIDENT FUND BOARD [SSH] EMPLOYEES PROVIDENT FUND BOARD [SSH]	-364	27,338	11.658	20 JUN 2024 - 20 JUN 2024	RHBBANK	[SSH] EMPLOYEES PROVIDENT FUND BOARD [SSH]	2,500	1776769	40.756
21 JUN 2024 - 21 JUN 2024	NESTLE		116	27,502	11.728	21 JUN 2024 - 21 JUN 2024	RHBBANK	KUMPULAN WANG PERSARAAN (DIPERBADANKAN) [SSH]	-234	249890	5.732
20 JUN 2024 - 20 JUN 2024	NESTLE	EMPLOYEES PROVIDENT FUND BOARD [SSH]	121	27,385	11.678	26 JUN 2024 - 27 JUN 2024	RHONEMA	TEO KWEE HOCK [SSH]	257	11849	5.356
19 JUN 2024 - 19 JUN 2024 24 JUN 2024 - 24 JUN 2024	NESTLE NGGB	EMPLOYEES PROVIDENT FUND BOARD [SSH] DATO' LIM THIAM HUAT [DIR/CEO]	78 1,400	27,265 132,536	11.627	26 JUN 2024 - 27 JUN 2024	SALCON	BERJAYA CAPITAL BERHAD [SSH]	4,200	135198	13.358
24 JUN 2024 - 24 JUN 2024	NGGB	DATO' LIM THIAM HUAT [SSH]	1,400	132,536	13.055	26 JUN 2024 - 27 JUN 2024 26 JUN 2024 - 27 JUN 2024	SALCON	BERJAYA CORPORATION BERHAD [SSH] BERJAYA GROUP BERHAD [SSH]	4,200 4,200	179028 179028	17.689 17.689
24 JUN 2024 - 24 JUN 2024	NGGB	DR LIM KAH YEN [DIR/CEO]	1,400	124,201	12.234	26 JUN 2024 - 27 JUN 2024	SALCON	BIZURAI BIJAK (M) SDN BHD [SSH]	4,200	135198	13.358
24 JUN 2024 - 24 JUN 2024 24 JUN 2024 - 24 JUN 2024	NGGB NGGB	DR LIM KAH YEN [SSH] MISS LIM KAH YEE [DIR/CEO]	1,400	124,201 110,930	12.234	26 JUN 2024 - 27 JUN 2024	SALCON	INTER-PACIFIC CAPITAL SDN BHD [SSH]	4,200	135198	13.358
24 JUN 2024 - 24 JUN 2024	NGGB	MISS LIM KAH YEE [SIH]	1,400	110930	10.927	26 JUN 2024 - 27 JUN 2024 24 JUN 2024 - 25 JUN 2024	SALCON	JUARA SEJATI SDN BHD [SSH] BERJAYA CAPITAL BERHAD [SSH]	4,200 6,200	179028 130998	17.689 12.943
20 JUN 2024 - 24 JUN 2024	NGGB	DATO' GAN KONG HIOK [SSH]	-2,065	174610	17.199	24 JUN 2024 - 25 JUN 2024	SALCON	BERJAYA CORPORATION BERHAD [SSH]	6,200	174828	17.274
25 JUN 2024 - 25 JUN 2024 24 JUN 2024 - 25 JUN 2024	NOTION NOTION	MR LEE TIAN YOKE [DIR/CEO] MR CHOO WING HONG [DIR/CEO]	-1,200 240	18079 37,913	3.47 7.277	24 JUN 2024 - 25 JUN 2024 24 JUN 2024 - 25 JUN 2024	SALCON	BERJAYA GROUP BERHAD [SSH] BIZURAI BIJAK (M) SDN BHD [SSH]	6,200 6,200	174828 130998	17.274 12.943
24 JUN 2024 - 25 JUN 2024 24 JUN 2024 - 25 JUN 2024	NOTION		240	37,913	7.277	24 JUN 2024 - 25 JUN 2024 24 JUN 2024 - 25 JUN 2024	SALCON	INTER-PACIFIC CAPITAL SDN BHD [SSH]	6,200	130998	12.943
19 JUN 2024 - 20 JUN 2024	OLYMPIA	DATO' SRI YAP WEE KEAT [DIR/CEO]	609	544,038	53.154	24 JUN 2024 - 25 JUN 2024	SALCON	JUARA SEJATI SDN BHD [SSH]	6,200	174828	17.274
19 JUN 2024 - 20 JUN 2024 19 JUN 2024 - 20 JUN 2024	OLYMPIA OLYMPIA		609	544,038	53.154 53.15	26 JUN 2024 - 26 JUN 2024 26 JUN 2024 - 26 JUN 2024	SCICOM	DATO' SRI LEO SURESH ARIYANAYAKAM [DIR/CEO] DATO' SRI LEO SURESH ARIYANAYAKAM [SSH]	40	92637 92637	26.062 26.062
19 JUN 2024 - 20 JUN 2024 19 JUN 2024 - 20 JUN 2024	OLYMPIA		609	543,993 543,993	53.15	24 JUN 2024 - 26 JUN 2024	SCIENTX	MR LIM PENG CHEONG [DIR/CEO]	1,788	854121	55.059
19 JUN 2024 - 20 JUN 2024	OLYMPIA	TAN SRI DATO' YAP YONG SEONG [DIR/CEO]	609	544,049	53.155	24 JUN 2024 - 26 JUN 2024	SCIENTX	MR LIM PENG CHEONG [SSH]	1,788	848079	54.67
19 JUN 2024 - 20 JUN 2024	OLYMPIA		609	544,049	53.155	24 JUN 2024 - 26 JUN 2024 24 JUN 2024 - 26 JUN 2024	SCIENTX	MR LIM PENG JIN [DIR/CEO] MR LIM PENG JIN [SSH]	1,788	900268	58.034 58.028
25 JUN 2024 - 25 JUN 2024 24 JUN 2024 - 24 JUN 2024	PADINI PADINI	EMPLOYEES PROVIDENT FUND BOARD [SSH] KUMPULAN WANG PERSARAAN (DIPERBADANKAN)	-0.8 233	47,333 63,811	7.195 9.699	24 JUN 2024 - 26 JUN 2024	SCIENTX	SCIENTEX INFINITY SDN BHD [SSH]	1,788	715952	46.153
		[SSH]				25 JUN 2024 - 25 JUN 2024	SCOMNET	EMPLOYEES PROVIDENT FUND BOARD [SSH]	250	46664	5.446
21 JUN 2024 - 21 JUN 2024	PADINI	KUMPULAN WANG PERSARAAN (DIPERBADANKAN) [SSH]	81	63,578	9.664	21 JUN 2024 - 21 JUN 2024 20 JUN 2024 - 20 JUN 2024	SCOMNET SCOMNET	EMPLOYEES PROVIDENT FUND BOARD [SSH] EMPLOYEES PROVIDENT FUND BOARD [SSH]	808	46414 46377	5.417 5.413
25 JUN 2024 - 25 JUN 2024	PANAMY		11	6,274	10.328	19 JUN 2024 - 19 JUN 2024	SCOMNET	EMPLOYEES PROVIDENT FUND BOARD [SSH]	546	45569	5.319
24 JUN 2024 - 24 JUN 2024 21 JUN 2024 - 21 JUN 2024	PANAMY PANAMY	EMPLOYEES PROVIDENT FUND BOARD [SSH] EMPLOYEES PROVIDENT FUND BOARD [SSH]	-16 -29	6,262	10.309	21 JUN 2024 - 24 JUN 2024 24 JUN 2024 - 24 JUN 2024	SCOPE SDG	MISS ONG LAI CHOON [DIR/CEO] EMPLOYEES PROVIDENT FUND BOARD [SSH]	-1,205 2,175	1923 1093211	0.167 15.807
20 JUN 2024 - 20 JUN 2024	PANAMY	EMPLOYEES PROVIDENT FUND BOARD [SSH]	-12	6,307	10.383	21 JUN 2024 - 21 JUN 2024	SDG	EMPLOYEES PROVIDENT FUND BOARD [SSH]	3,402	1093211	15.807
21 JUN 2024 - 21 JUN 2024	PANAMY	KUMPULAN WANG PERSARAAN (DIPERBADANKAN) [SSH]	20	3,517	5.79	20 JUN 2024 - 20 JUN 2024	SDG	EMPLOYEES PROVIDENT FUND BOARD [SSH]	1,070	1087633	15.727
19 JUN 2024 - 19 JUN 2024	PANAMY		-2	6,319	10.403	24 JUN 2024 - 24 JUN 2024	SDG	KUMPULAN WANG PERSARAAN (DIPERBADANKAN) [SSH]	-421	461848	6.678
21 JUN 2024 - 21 JUN 2024	PANSAR	HIGHLINE SHIPPING SDN BHD [SSH]	940	41081	8.136	19 JUN 2024 - 19 JUN 2024	SDG	EMPLOYEES PROVIDENT FUND BOARD [SSH]	1,486	1086563	15.711
27 JUN 2024 - 27 JUN 2024	PAVREIT	KUMPULAN WANG PERSARAAN (DIPERBADANKAN) [SSH]	-271	209934	5.741	25 JUN 2024 - 27 JUN 2024 25 JUN 2024 - 27 JUN 2024	SDRED SDRED	MISS TEH LIP KIM [DIR/CEO] MISS TEH LIP KIM [SSH]	749 749	258521 257638	60.668
26 JUN 2024 - 26 JUN 2024	PAVREIT	KUMPULAN WANG PERSARAAN (DIPERBADANKAN) [SSH]	-236	210205	5.748	27 JUN 2024 - 27 JUN 2024 27 JUN 2024 - 27 JUN 2024	SENTRAL	KUMPULAN WANG PERSARAAN (DIPERBADANKAN)	-43	67754	5.668
25 JUN 2024 - 25 JUN 2024	PAVREIT	KUMPULAN WANG PERSARAAN (DIPERBADANKAN)	-236	210441	5.754	26 JUN 2024 - 26 JUN 2024	SENTRAL	[SSH] KUMPULAN WANG PERSARAAN (DIPERBADANKAN)	-30	67797	5.671
24 JUN 2024 - 24 JUN 2024	PAVREIT	[SSH] KUMPULAN WANG PERSARAAN (DIPERBADANKAN)	-236	210676	5.761			[SSH]			
		[SSH]				25 JUN 2024 - 25 JUN 2024	SENTRAL	KUMPULAN WANG PERSARAAN (DIPERBADANKAN) [SSH]	-210	67827	5.674
21 JUN 2024 - 21 JUN 2024	PAVREIT	KUMPULAN WANG PERSARAAN (DIPERBADANKAN) [SSH]	-236	210912	5.767	24 JUN 2024 - 24 JUN 2024	SENTRAL	KUMPULAN WANG PERSARAAN (DIPERBADANKAN) [SSH]	-71	68037	5.691
24 JUN 2024 - 24 JUN 2024	PBBANK		5,000	3169867	16.33	21 JUN 2024 - 21 JUN 2024	SENTRAL	KUMPULAN WANG PERSARAAN (DIPERBADANKAN) [SSH]	-551	68108	5.697
21 JUN 2024 - 21 JUN 2024 19 JUN 2024 - 19 JUN 2024	PBBANK PBBANK	EMPLOYEES PROVIDENT FUND BOARD [SSH] EMPLOYEES PROVIDENT FUND BOARD [SSH]	7,669	3164867 3157198	16.3	25 JUN 2024 - 25 JUN 2024	SIME	AMANAHRAYA TRUSTEES BERHAD - AMANAH SAHAM	5,000	2471000	36.255
		ctivity is extracted from www.shareinvestor.com/fu				n an this name is provided as a	anning to ve	BUMIPUTERA [SSH]			dations M

Notice Period is 23rd Jun	ne 2024 – 291	th June 2024				Notice Period is 23rd June 2024 – 29th June 2024					
Cffeetive Change Date	Stock	Duncar/ Sallar Nama (Classification)	Bought / (Sold) ['000]	No. of S After Tra		Effective Change Date	Stock	Burrary Sallar Nama (Classification)	Bought / (Sold) ['000]	No. of S After Tra	
	Name	Buyer/ Seller Name [Classification]	Total	Total	% Held	Effective Change Date	Name	Buyer/ Seller Name [Classification]	Total	Total	% Held
	SIME	EMPLOYEES PROVIDENT FUND BOARD [SSH]	6,000	1013677	14.873	20 JUN 2024 - 20 JUN 2024	TENAGA	EMPLOYEES PROVIDENT FUND BOARD [SSH]	-3,341	1003314	17.34
21 JUN 2024 - 21 JUN 2024 19 JUN 2024 - 20 JUN 2024	SIME	EMPLOYEES PROVIDENT FUND BOARD [SSH] EMPLOYEES PROVIDENT FUND BOARD [SSH]	-2,568 9,700	1007677 1010246	14.785	19 JUN 2024 - 19 JUN 2024 20 JUN 2024 - 20 JUN 2024	TENAGA	EMPLOYEES PROVIDENT FUND BOARD [SSH] EMPLOYEES PROVIDENT FUND BOARD [SSH]	4,975	1011655 228341	17.48 12.351
	SIME	KUMPULAN WANG PERSARAAN (DIPERBADANKAN)	-1,417	488921	7.173	21 JUN 2024 - 21 JUN 2024	TIMECOM	KUMPULAN WANG PERSARAAN (DIPERBADANKAN)	300	132603	7.172
18 JUN 2024 - 18 JUN 2024	SIME	[SSH] EMPLOYEES PROVIDENT FUND BOARD [SSH]	-6,352	1000546	14.68	19 JUN 2024 - 19 JUN 2024	TIMECOM	("KWAP") [SSH] EMPLOYEES PROVIDENT FUND BOARD [SSH]	300	227936	12.329
	SIMEPROP	EMPLOYEES PROVIDENT FUND BOARD [SSH]	1,559	363563	5.346	26 JUN 2024 - 26 JUN 2024	TM	AMANAHRAYA TRUSTEES BERHAD-AMANAH SAHAM	-5,000	246190	6.415
26 JUN 2024 - 26 JUN 2024	SIMEPROP	KUMPULAN WANG PERSARAAN (DIPERBADANKAN) [SSH]	-299	441838	6.497	25 JUN 2024 - 25 JUN 2024	TM	BUMIPUTERA [SSH] EMPLOYEE PROVIDENT FUND BOARD (EPF BOARD)	5,000	645700	16.825
24 JUN 2024 - 24 JUN 2024	SIMEPROP	EMPLOYEES PROVIDENT FUND BOARD [SSH]	5,000	362004	5.323			[SSH]			
25 JUN 2024 - 25 JUN 2024	SIMEPROP	KUMPULAN WANG PERSARAAN (DIPERBADANKAN) [SSH]	-1,201	442137	6.501	26 JUN 2024 - 26 JUN 2024	ТМ	KUMPULAN WANG PERSARAAN (DIPERBADANKAN) [SSH]	97	356925	9.301
21 JUN 2024 - 21 JUN 2024	SIMEPROP	EMPLOYEES PROVIDENT FUND BOARD [SSH]	9,000	357004	5.25	25 JUN 2024 - 25 JUN 2024	ТМ	AMANAHRAYA TRUSTEES BERHAD-AMANAH SAHAM BUMIPUTERA [SSH]	-2,986	251190	6.545
20 JUN 2024 - 20 JUN 2024	SIMEPROP	EMPLOYEES PROVIDENT FUND BOARD [SSH]	1,373	348004	5.117	24 JUN 2024 - 24 JUN 2024	ТМ	EMPLOYEE PROVIDENT FUND BOARD (EPF BOARD)	11,000	640700	16.695
27 JUN 2024 - 27 JUN 2024	SKPRES	KUMPULAN WANG PERSARAAN (DIPERBADANKAN) [SSH]	997	142860	9.143	25 JUN 2024 - 25 JUN 2024	TM	[SSH] KUMPULAN WANG PERSARAAN (DIPERBADANKAN)	-364	356829	9.298
25 JUN 2024 - 25 JUN 2024	SKPRES	KUMPULAN WANG PERSARAAN (DIPERBADANKAN) [SSH]	2,318	141863	9.08	24 JUN 2024 - 24 JUN 2024	TM	[SSH] AMANAHRAYA TRUSTEES BERHAD-AMANAH SAHAM	-8,624	254176	6.623
21 JUN 2024 - 21 JUN 2024	SKPRES	KUMPULAN WANG PERSARAAN (DIPERBADANKAN)	1,162	139545	8.931	24 JUN 2024 - 24 JUN 2024		BUMIPUTERA [SSH]	*0,024	254176	0.023
25 JUN 2024 - 25 JUN 2024	SLVEST	[SSH] EMPLOYEES PROVIDENT FUND BOARD [SSH]	236	39153	5.631	21 JUN 2024 - 21 JUN 2024	ТМ	EMPLOYEE PROVIDENT FUND BOARD (EPF BOARD) [SSH]	5,774	629700	16.408
24 JUN 2024 - 24 JUN 2024	SLVEST	EMPLOYEES PROVIDENT FUND BOARD [SSH]	445	38918	5.597	21 JUN 2024 - 21 JUN 2024	ТМ	AMANAHRAYA TRUSTEES BERHAD-AMANAH SAHAM BUMIPUTERA [SSH]	-3,000	262800	6.848
	SLVEST	EMPLOYEES PROVIDENT FUND BOARD [SSH]	340 75	38473	5.533	20 JUN 2024 - 20 JUN 2024	ТМ	EMPLOYEE PROVIDENT FUND BOARD (EPF BOARD)	-1,274	623926	16.258
20 JUN 2024 - 20 JUN 2024 24 JUN 2024 - 25 JUN 2024	SLVEST	EMPLOYEES PROVIDENT FUND BOARD [SSH] DATIN WONG CHIEN YUE [DIR/CEO]	215	38133 128111	5.488	21 JUN 2024 - 21 JUN 2024	TM	[SSH] KUMPULAN WANG PERSARAAN (DIPERBADANKAN)	-260	357193	9.308
24 JUN 2024 - 25 JUN 2024	SMILE	DATIN WONG CHIEN YUE [SSH]	215	128111	50.788			[SSH]			
24 JUN 2024 - 25 JUN 2024	SMILE	DATO DR WONG RUEN YUAN [SSH]	215	128029	50.756	20 JUN 2024 - 20 JUN 2024	ТМ	AMANAHRAYA TRUSTEES BERHAD-AMANAH SAHAM BUMIPUTERA [SSH]	-3,000	265800	6.926
24 JUN 2024 - 25 JUN 2024 25 JUN 2024 - 25 JUN 2024	SMILE SPRITZER	DATO' DR WONG RUEN YUAN [DIR/CEO] MR LAM SANG [DIR/CEO]	215 10	128029 2948	50.756 0.923	19 JUN 2024 - 19 JUN 2024	ТМ	EMPLOYEE PROVIDENT FUND BOARD (EPF BOARD) [SSH]	-30,182	625200	16.291
26 JUN 2024 - 26 JUN 2024	SPSETIA	AMANAHRAYA TRUSTEES BERHAD - AMANAH SAHAM	-5,000	1054903	22.156	24 JUN 2024 - 24 JUN 2024	TOPGLOV	KUMPULAN WANG PERSARAAN (DIPERBADANKAN)	685	524370	6.547
25 JUN 2024 - 25 JUN 2024	SPSETIA	BUMIPUTERA [SSH] AMANAHRAYA TRUSTEES BERHAD - AMANAH SAHAM	-2,000	1059903	22.261	26 JUN 2024 - 26 JUN 2024	TURIYA	[SSH] JAYAPALASINGAM A/L KANDIAH [DIR/CEO]	-25	100	0.044
		BUMIPUTERA [SSH]				24 JUN 2024 - 24 JUN 2024	TURIYA	JAYAPALASINGAM A/L KANDIAH [DIR/CEO]	-33	125	0.055
24 JUN 2024 - 24 JUN 2024	SPSETIA	AMANAHRAYA TRUSTEES BERHAD - AMANAH SAHAM BUMIPUTERA [SSH]	-3,000	1061903	22.303	21 JUN 2024 - 21 JUN 2024	UNIMECH	MADAM LIM MEE HWA [SSH]	98	8045	5.479
21 JUN 2024 - 21 JUN 2024	SPSETIA	KUMPULAN WANG PERSARAAN (DIPERBADANKAN) [SSH]	1,323	429482	9.021	21 JUN 2024 - 21 JUN 2024 20 JUN 2024 - 21 JUN 2024	UNIMECH	MR YEO SENG CHONG [SSH] MADAM TEH BENG KHIM [SSH]	98 1,500	8045 1030247	5.479 63.179
26 JUN 2024 - 27 JUN 2024	SPTOTO	BERJAYA CORPORATION BERHAD [SSH]	-290	686981	50.913	20 JUN 2024 - 21 JUN 2024	UNITRAD	MR SIM KENG CHOR [DIR/CEO]	1,500	1030247	63.177
	SPTOTO	BERJAYA GROUP BERHAD [SSH]	-290	647213	47.966	20 JUN 2024 - 21 JUN 2024	UNITRAD	MR SIM KENG CHOR [SSH]	1,500	1030247	63.177
26 JUN 2024 - 27 JUN 2024 24 JUN 2024 - 25 JUN 2024	SPTOTO SPTOTO	JUARA SEJATI SDN BHD [SSH] BERJAYA CORPORATION BERHAD [SSH]	-290 -2,120	597090 687271	44.251 50.935	25 JUN 2024 - 25 JUN 2024	UOADEV	EMPLOYEES PROVIDENT FUND BOARD ("EPF BOARD") [SSH]	-230	305194	12.255
24 JUN 2024 - 25 JUN 2024	SPTOTO	BERJAYA GROUP BERHAD [SSH]	-2,120	647503	47.988	24 JUN 2024 - 24 JUN 2024	UOADEV	EMPLOYEES PROVIDENT FUND BOARD ("EPF BOARD") [SSH]	-117	305424	12.264
	SPTOTO	JUARA SEJATI SDN BHD [SSH]	-2,120	597380	44.273	20 JUN 2024 - 20 JUN 2024	UOADEV	EMPLOYEES PROVIDENT FUND BOARD ("EPF BOARD")	-155	305541	12.269
24 JUN 2024 - 24 JUN 2024 25 JUN 2024 - 25 JUN 2024	SRIDGE SSB8	MR LOH SEONG YEW [DIR/CEO] MR CHAI THAM POH [DIR/CEO]	150 -183	1083 1523	0.486	19 JUN 2024 - 19 JUN 2024	UOADEV	[SSH] EMPLOYEES PROVIDENT FUND BOARD ("EPF BOARD")	-213	305697	12.275
	STAR	MALAYSIAN CHINESE ASSOCIATION [SSH]	70	342339	47.235			[SSH]			
25 JUN 2024 - 25 JUN 2024	SUNCON	EMPLOYEES PROVIDENT FUND BOARD [SSH]	1,492	84127	6.525	25 JUN 2024 - 25 JUN 2024 24 JUN 2024 - 24 JUN 2024	UTDPLT	EMPLOYEES PROVIDENT FUND BOARD [SSH] EMPLOYEES PROVIDENT FUND BOARD [SSH]	134	29387 29356	7.085
	SUNCON	EMPLOYEES PROVIDENT FUND BOARD [SSH] EMPLOYEES PROVIDENT FUND BOARD [SSH]	2,078 485	82635 80557	6.409	21 JUN 2024 - 21 JUN 2024	UTDPLT	EMPLOYEES PROVIDENT FUND BOARD [SSH]	-188	29222	7.045
	SUNCON	EMPLOYEES PROVIDENT FUND BOARD [SSH]	-4	80072	6.21	20 JUN 2024 - 20 JUN 2024	UTDPLT	EMPLOYEES PROVIDENT FUND BOARD [SSH]	72	29410	7.091
21 JUN 2024 - 21 JUN 2024	SUNREIT	KUMPULAN WANG PERSARAAN (DIPERBADANKAN) ("KWAP") [SSH]	-1,419	201511	5.884	19 JUN 2024 - 19 JUN 2024 25 JUN 2024 - 25 JUN 2024	UTDPLT	EMPLOYEES PROVIDENT FUND BOARD [SSH] EMPLOYEES PROVIDENT FUND BOARD [SSH]	10	29339 90705	7.073 8.231
25 JUN 2024 - 25 JUN 2024	SUNWAY	EMPLOYEES PROVIDENT FUND BOARD [SSH]	-283	339322	6.02	24 JUN 2024 - 24 JUN 2024	UWC	EMPLOYEES PROVIDENT FUND BOARD [SSH]	181	90462	8.209
	SUNWAY	EMPLOYEES PROVIDENT FUND BOARD [SSH]	1,893	339605	6.02	21 JUN 2024 - 21 JUN 2024	UWC	EMPLOYEES PROVIDENT FUND BOARD [SSH]	37	90281	8.193
	SUNWAY	EMPLOYEES PROVIDENT FUND BOARD [SSH] EMPLOYEES PROVIDENT FUND BOARD [SSH]	-927 -403	337712 338639	5.99 6.01	20 JUN 2024 - 20 JUN 2024 21 JUN 2024 - 21 JUN 2024	VITROX	EMPLOYEES PROVIDENT FUND BOARD [SSH] CHU JENN WENG [DIR/CEO]	-4,000	90243 503913	8.189 26.636
	SUNWAY	EMPLOYEES PROVIDENT FUND BOARD [SSH]	-1,129	339042	6.01	21 JUN 2024 - 21 JUN 2024	VITROX	CHU JENN WENG [SSH]	-4,000	503913	26.636
25 JUN 2024 - 26 JUN 2024	SWIFT	MR LOO HOOI KEAT [DIR/CEO]	160	256028	28.997	21 JUN 2024 - 21 JUN 2024	VITROX	SIAW KOK TONG [DIR/CEO]	-4,000	355801	18.807
	SWIFT	MR LOO HOOI KEAT [SSH] MR LOO HOOI KEAT [DIR/CEO]	160 320	256028 255868	28.997	21 JUN 2024 - 21 JUN 2024	VITROX	SIAW KOK TONG [SSH]	-4,000 1,500	355801 14100	18.807 7.763
	SWIFT	MR LOO HOO! KEAT [SIH]	320	255868	28.979	24 JUN 2024 - 24 JUN 2024 24 JUN 2024 - 24 JUN 2024	VOLCANO	ACME SKY SDN. BHD. [SSH] MR ANDREW SU MENG KIT [DIR/CEO]	1,500	16800	9.25
24 JUN 2024 - 26 JUN 2024	SYS- TECH-WA	DATO' HOOI JIA HAO [DIR/CEO]	-26,762	36492	22.714	24 JUN 2024 - 24 JUN 2024	VOLCANO	MR ANDREW SU MENG KIT [SSH]	1,500	16800	9.25
20 JUN 2024 - 21 JUN 2024	SYS-	DATO' HOOI JIA HAO [DIR/CEO]	-6,337	63254	39.372	27 JUN 2024 - 28 JUN 2024	VS	DATO GAN TIONG SIA [DIR/CEO]	-1,600	64216	1.674
25 JUN 2024 - 26 JUN 2024	TECH-WA	ARMANI SYNERGY SDN. BHD. [SSH]	128	206356	54.386	27 JUN 2024 - 27 JUN 2024 25 JUN 2024 - 25 JUN 2024	VS VS	KUMPULAN WANG PERSARAAAN [SSH] EMPLOYEES PROVIDENT FUND BOARD [SSH]	-16,252 -15,214	295553 299667	7.702
	TAFI	DATO' SRI ANDREW LIM ENG GUAN [DIR/CEO]	128	216965	57.182	26 JUN 2024 - 26 JUN 2024	VS	KUMPULAN WANG PERSARAAAN [SSH]	-2,000	311805	8.126
25 JUN 2024 - 26 JUN 2024	TAFI	DATO' SRI ANDREW LIM ENG GUAN [SSH]	128	216965	57.182	24 JUN 2024 - 24 JUN 2024	VS	EMPLOYEES PROVIDENT FUND BOARD [SSH]	-400	314881	8.206
	TAFI	DATO: SRI AZLAN BIN AZMI [CIR/CEO]	128	206521	54.429	25 JUN 2024 - 25 JUN 2024 25 JUN 2024 - 25 JUN 2024	VS VS	DATUK GAN SEM YAM [DIR/CEO] KUMPULAN WANG PERSARAAAN [SSH]	-4,000 -7,313	207263 313805	5.402 8.178
	TAFI	DATO' SRI AZLAN BIN AZMI [SSH] DATO' SRI WONG SZE CHIEN [DIR/CEO]	128	206521 216661	54.429 57.102	25 JUN 2024 - 25 JUN 2024	VS	NG YONG KANG [DIR/CEO]	-400	1024	0.027
25 JUN 2024 - 26 JUN 2024	TAFI	DATO' SRI WONG SZE CHIEN [SSH]	128	216661	57.102	25 JUN 2024 - 25 JUN 2024	VS	NG YONG KANG [DIR/CEO]	-400	1024	0.027
21 JUN 2024 - 21 JUN 2024 24 JUN 2024 - 24 JUN 2024	TAKAFUL TAKAFUL	EMPLOYEES PROVIDENT FUND BOARD [SSH] KUMPULAN WANG PERSARAAN (DIPERBADANKAN)	-341 346	128129 57696	15.303 6.891	20 JUN 2024 - 20 JUN 2024 21 JUN 2024 - 21 JUN 2024	VS VS	EMPLOYEES PROVIDENT FUND BOARD [SSH] KUMPULAN WANG PERSARAAAN [SSH]	1,710 -6,000	315281 321119	8.217 8.369
		[SSH]				25 JUN 2024 - 25 JUN 2024	VSTECS	VSTECS HOLDINGS (SINGAPORE) LIMITED [SSH]	20	162709	45.634
20 JUN 2024 - 20 JUN 2024 21 JUN 2024 - 21 JUN 2024	TAKAFUL TAKAFUL	EMPLOYEES PROVIDENT FUND BOARD [SSH] KUMPULAN WANG PERSARAAN (DIPERBADANKAN)	148	128470 57350	15.343 6.849	25 JUN 2024 - 25 JUN 2024	VSTECS	VSTECS HOLDINGS LIMITED [SSH]	20	162709	45.634
		[SSH]				20 JUN 2024 - 20 JUN 2024 20 JUN 2024 - 20 JUN 2024	VSTECS VSTECS	VSTECS HOLDINGS (SINGAPORE) LIMITED [SSH] VSTECS HOLDINGS LIMITED [SSH]	11	162689 162689	45.628 45.628
19 JUN 2024 - 19 JUN 2024 24 JUN 2024 - 24 JUN 2024	TAKAFUL TANCO	EMPLOYEES PROVIDENT FUND BOARD [SSH] DATO' SRI ANDREW TAN JUN SUAN [DIR/CEO]	96 4,700	128323 1083621	15.326 51.85	26 JUN 2024 - 26 JUN 2024	WANGZNG	MR HUI CHING CHI [DIR/CEO]	100	111873	70.203
	TANCO	DATO' SRI ANDREW TAN JUN SUAN [SSH]	4,700	1083621	51.85	26 JUN 2024 - 26 JUN 2024	WANGZNG	MR HUI CHING CHI [SSH]	100	111873	70.203
	TASHIN	MR FOONG KOK CHUIN [DIR/CEO]	-74	2050	0.587	25 JUN 2024 - 25 JUN 2024	WIDAD	TAN SRI MUHAMMAD IKMAL OPAT BIN ABDULLAH [SSH]	-510	442352	14.286
	TAWIN TAWIN	ASIA POLY HOLDINGS BERHAD [SSH]	1,000	192000 481641	5.589 14.02	25 JUN 2024 - 25 JUN 2024	WIDAD	WIDAD BUSINESS GROUP SDN. BHD. [SSH]	-510	437637	14.133
	TAWIN	DATO' YEO BOON LEONG JP [DIR/CEO] DATO' YEO BOON LEONG JP [SSH]	1,000	481641 481641	14.02	21 JUN 2024 - 21 JUN 2024	WIDAD	TAN SRI MUHAMMAD IKMAL OPAT BIN ABDULLAH [SSH]	-19,500	442862	14.302
	TCHONG	DATO' TAN HENG CHEW [DIR/CEO]	20	323760	49.68	21 JUN 2024 - 21 JUN 2024	WIDAD	WIDAD BUSINESS GROUP SDN. BHD. [SSH]	-19,500	438147	14.15
	TCHONG	DATIO YOU ALL NEE [SSH]	20	308179	47.289	28 JUN 2024 - 28 JUN 2024 28 JUN 2024 - 28 JUN 2024	WOODLAN	DATO' SERI MUN WENG SUM [DIR/CEO] DATO' SERI MUN WENG SUM [SSH]	0.6	7259 7259	18.147
	TCS	DATIN KOH AH NEE [SSH] DATO' IR TEE CHAI SENG [DIR/CEO]	97,265 97,265	340428 340428	56.681 56.681	24 JUN 2024 - 24 JUN 2024	WPRTS	KUMPULAN WANG PERSARAAN (DIPERBADANKAN)	-33	230646	6.763
	TCS	DATO' IR TEE CHAI SENG [SSH]	97,265	340428	56.681	21 JUN 2024 - 21 JUN 2024	WPRTS	[SSH] KUMPULAN WANG PERSARAAN (DIPERBADANKAN)	-130	230679	6.764
26 JUN 2024 - 26 JUN 2024	TCS-WB	DATO' IR TEE CHAI SENG [DIR/CEO]	58,359	58359	56.681			[SSH]			
	TECHNAX	DATUK LIM CHIH LI @ LIN ZHILI [DIR/CEO] DATIN LEE CHENG LING [SSH]	-22,206 -15,000	118 22206	0.05 9.444	24 JUN 2024 - 24 JUN 2024 25 JUN 2024 - 25 JUN 2024	WTK XIN	MR WONG KIE CHIE [SSH] MR TAN BOON WOOI [DIR/CEO]	-2,000 3,100	167236 32250	35.749 7.068
21 JUN 2024 - 24 JUN 2024	TECHNAX	DATUK LIM CHIH LI @ LIN ZHILI [DIR/CEO]	-15,000	22323	9.494	25 JUN 2024 - 25 JUN 2024	XIN	MR TAN BOON WOOI [SSH]	3,100	32250	7.068
	TECHNAX	DATUK LIM CHIH LI @ LIN ZHILI [SSH]	-15,000	22323	9.494	24 JUN 2024 - 25 JUN 2024	XINHWA	MR NG AIK CHUAN [DIR/CEO]	6,340	159136	62.246
21 JUN 2024 - 24 JUN 2024 21 JUN 2024 - 24 JUN 2024	TECHNAX	TAP PARTNERS SDN. BHD. [SSH] TREMENDOUS ASIA MANAGEMENT INC. [SSH]	-15,000 -15,000	22206 22206	9.444	24 JUN 2024 - 25 JUN 2024 27 JUN 2024 - 27 JUN 2024	XINHWA YINSON	MR NG AIK CHUAN [SSH] KUMPULAN WANG PERSARAAN (DIPERBADANKAN)	6,340 -192	159136 228691	62.246 7.642
28 JUN 2024 - 28 JUN 2024	TENAGA	DATUK IR MEGAT JALALUDDIN BIN MEGAT HASSAN	80	110	0.002			[SSH]			
25 JUN 2024 - 25 JUN 2024	TENAGA	[DIR/CEO] EMPLOYEES PROVIDENT FUND BOARD [SSH]	1,197	1005730	17.38	25 JUN 2024 - 25 JUN 2024 19 JUN 2024 - 19 JUN 2024	YINSON	EMPLOYEES PROVIDENT FUND BOARD [SSH] EMPLOYEES PROVIDENT FUND BOARD [SSH]	2,500 -76	532359 531559	17.765 17.665
	TENAGA	EMPLOYEES PROVIDENT FUND BOARD [SSH]	-1,233	1003730	17.36	21 JUN 2024 - 21 JUN 2024	YLI	PUAN SHAMSHIAH BINTI HASHIM @ ABU BAKAR	32,510	32510	31.62
25 JUN 2024 - 25 JUN 2024	TENAGA	KUMPULAN WANG PERSARAAN (DIPERBADANKAN) [SSH]	-568	419563	7.25	25 JUN 2024 - 25 JUN 2024	YTLPOWR	[DIR/CEO] DATO' SERI YEOH SEOK HONG [DIR/CEO]	135	165008	2.013
		EMPLOYEES PROVIDENT FUND BOARD [SSH]	-2,698	1005616	17.38	20 00.1 2027 20 00N 2024		OLIA I EGIT OLOK HONG [DIII/OLO]		. 55550	2.010







The Board of Directors of Affin Bank Berhad (AFFIN) wishes to announce that Affin Bank Berhad and its wholly-owned subsidiary, Affin Hwang Investment Bank Berhad had on 28 June 2024 successfully established a CP Programme and a CP/MTN Programme respectively.



AwanBiru Technology Berhad (AWANTEC) wishes to announce that its wholly-

owned subsidiary, Awantec Systems Sdn. Bhd. has been awarded a contract for "Langganan Google Workspace for Education Plus Bagi Sekolah-Sekolah Di Bawah READ MORE Kementerian Pendidikan Malaysia" to the Ministry of Education.



Capital A Berhad (CAPITALA)

wishes to announce for public information that as at 28 June 2024, 17.859% of the

issued and paid-up share capital of Capital A of 4,302,853,531 ordinary shares were held by foreigners. The percentage of ownership of shares in the Company by READ MORE foreigners has not exceeded the limit of 45% of the Company's total issued and paid-up share capital.

celcomdigi

CelcomDigi Berhad (CDB)

is pleased to announce the

conditional share subscription agreement between Infranation Sdn Bhd, a wholly-owned subsidiary of CelcomDigi Berhad, Minister of Finance READ MORE and Digital Nasional Berhad.





HSS Engineers Berhad (HSSEB) is pleased to announce that on 30 June 2024, a joint venture comprising HSS Engineering Sdn Bhd, and Consultant HSS, L.L.C, entered into a Contract with the Mayoralty of Baghdad for the provision of Project Management **Consultancy and Supervision Services** for the Metro Project within the Capital City Baghdad.





The Board of Directors of Kinergy Advancement Berhad (KAB) wishes to announce that KAB Energy Holdings Sdn. Bhd., a wholly-owned subsidiary of KAB, had

on 1 July 2024 entered into Memorandum of Understanding with Johor Corporation to declare their respective intentions and to establish a basis of co-operation and collaboration between KABEH and JCorp READ MORE upon the terms as contained therein.



Pursuant to Paragraph 9.19(51) of the Main Market Listing Requirements of Bursa Malaysia

Securities Berhad, the Company wishes to announce that Maxis Berhad (MAXIS) had today, made the offer of a performance share award under the LTIP involving 13,116,600 ordinary shares in Maxis to the eligible **READ MORE** employees of Maxis and its subsidiaries.





The Board of Directors of Naim **Holdings Berhad** wishes to announce that its wholly-owned subsidiary, Naim Land Sdn. Bhd.

has entered into a Conditional Sale and Purchase Agreement with Onlyee Flora Sdn. Bhd. for the disposal by Naim Land of all that piece of land measuring approximately 180.8 hectares, situated at Sungai Sajiram/Sungai Kuap, Sungai Merdang, Samarahan and described as Lot 5234 Block 25 Muara Tuang Land District for a cash consideration of RM223.38 million, subject to the terms of the SPA.







The Board of Directors of Reach **Energy Berhad (REACH)** wishes to inform that the Company has on 19 March 2024 submitted an application to Bursa Malaysia Securities Berhad for an extension of time up to 2 October 2024 for the Company to submit a regularisation plan to the relevant authorities.



The Board of Directors of Southern Score Builders Berhad (SSB8) is pleased

to announce that SSSB, a wholly-owned subsidiary of the Company had on 1 July 2024, accepted a letter of award dated 1 July 2024 from SARSB to act as turnkey contractor for the proposed development of 3 residential READ MORE apartment blocks.



Sunsuria Berhad (SUNSURIA)

shares sales and purchase agreement and shareholders agreement in relation to the proposed acquisition of 80% equity interest in Mayer Land Sdn Bhd.



Telekom Malaysia Berhad (TM) is pleased to announce the execution of concession agreement on the Next Generation Emergency Services (NG999) as a continuation of the existing Malaysia **Emergency Response Services 999** (MERS999).

Disclaimer:

The information in the Investor Relations page is extracted from individual companies' announcements in www.bursamalaysia.com. The information on this page is provided as a service to readers. We assume no liability for damages resulting from or arising out of the use of such information. Whilst every effort is made to ensure accuracy, the information presented has been simplified for your reading pleasure. Readers are advised to read the original and complete filings on the Bursa Malaysia website at https://www.bursamalaysia.com/market_information/announcements/company_announcement

Upcoming PO												
NAME OF COMPANY	OFFER	PERIOD	ISSUE PRICE	LISTING	DATE OF							
	OPENING	CLOSING	(Per Ordinary Share)	SOUGHT	LISTING							
EPB GROUP BERHAD	27 June 2024	31 July 2024	RM0.56	ACE MARKET	23 Aug 2024							
KUCINGKO BERHAD	28 June 2024	12 July 2024	RM0.30	ACE MARKET	26 July 2024							
WELL CHIP GROUP BERHAD	26 June 2024	10 July 2024	RM1.15	ACE MARKET	23 July 2024							
BWYS GROUP BERHAD	18 June 2024	5 July 2024	RM0.22	ACE MARKET	22 July 2024							
JOHOR PLANTATIONS GROUP BERHAD	12 June 2024	24 June 2024	RM0.84	MAIN MARKET	9 July 2024							