

A Weekly e-Publication by SHAREINVESTOR

**ISSUE** FRIDAY 03 MAY 2024



# **ALSO**

**COMPANY SPOTLIGHT Top Glove Corporation Berhad** 

See more on page **07** 

#### **MSWG**

**Exploring Cross-**Shareholdings: A Closer Look at Malaysia's Corporate Landscape

See more on pages 34-38

**MICROSOFT TO INVEST US\$2.2 BIL IN MALAYSIA OVER NEXT FOUR YEARS** ON CLOUD & AI

**STEADY CLIMB IN AIR PASSENGER TRAFFIC -MAVCOM** 

see more on pages 28-32



Is a gold proxy?

See more on pages 20-26

**04** LEADERBOARD

**06** SHARIAH HOT STOCKS

**08** SHARIAH MOMENTUM UP STOCKS

10 NON SHARIAH HOT STOCKS

**12** UP TRENDING STOCKS

**14** VALUE STOCKS

**15** GROWTH STOCKS

**16** DIVIDEND STOCKS

**17** BROKERS' CALL

**18** LONG COMPANIES

**REGIONAL MARKETS** 

**INSIDER ACTIVITY** 

**INVESTOR RELATIONS** 

# **SHAREINVESTOR®**

An AlphaInvest Company

Invest with Knowledge

#### **INVESTOR PLATFORMS**

Director

Darren Chong

darren.chong@shareinvestor.com

**Business Development Manager** 

Jay Cheong

jay.cheong.@shareinvestor.com

**Senior Executive** 

Daniel Wong

daniel.wong@shareinvestor.com

#### **ADMIN & OPERATIONS**

**Senior Executive** Watie Nordin

watie.nordin@shareinvestor.com

**Executive** 

Silas Emmanuel Joseph

silas.joseph@shareinvestor.com

#### **PROCESS AUTOMATION & DATA ANALYTICS**

**Data Analyst** Tan Yong Sheng

#### **INVESTOR RELATIONS**

**Group Managing Director & Publisher** 

**Edward Stanislaus** 

edward@shareinvestor.com

**Senior Manager** 

Letticia Wong

letticia.wong@shareinvestor.com

Manager

Aida Norzeti Binti Ab Talib

aida.norzeti@shareinvestor.com

#### InveSt WEEKLY

**Senior Manager Advertising Sales & Marketing** 

Mark Rodrigues

mark.rodrigues@shareinvestor.com

#### **ALPHAINVEST HOLDINGS BOARD OF DIRECTORS**

Chairman | Patrick Daniel | Christopher Lee **Group CEO Group COO** | Lim Dau Hee **Group CFO** Teo Siew May **Group MD** Shanison Lin



GIVE A MAN A FISH AND YOU FEED HIM FOR A DAY; TEACH A MAN TO FISH AND YOU FEED HIM FOR A LIFETIME



#### ShareInvestor Malaysia Sdn. Bhd.

(200001023956) (526564-M) Unit No. DF2-07-03A. Level 7,

Persoft Tower, 6B Persiaran Tropicana, 47410 Petaling Java, Selangor Darul Ehsan.

Hotline: 603 7803 1791 Mobile : 011 6343 8939

Website: www.ShareInvestor.com.my

www.alphainvestholdings.com

www.Facebook.com/ShareInvestorMalaysia


**ADVERTISEMENT ENQUIRY** 

bulthaup takes care of the details so that you can enjoy a harmonious environment.



XTRA FURNITURE SDN BHD The Gardens Mall, Mid Valley City xtrafurniture.com/bulthaup fb.com/bulthaupmalaysia











StromWatch Asia Tele: +65.9817.3378 Email: ll.stromasia@gmail.com





## www.shareinvestor.com - market data at your fingertips



## ShareInvestor WebPro (www.shareinvestor.com/my) Prices > Stock Prices > Bursa > click Stocks tab

- 1. mouse over Ranking > select Top Active > all Shariah stocks are denoted with an [S] > mouse over Column Layout > select Edit Customs > select Name > select Volume > select Last Done Price > Mouse Over Column Layout > select Custom
- 2. mouse over Ranking > select Top Turnover > all Shariah stocks are denoted with an [S] > mouse over Column Layout > select Edit Customs > select Name > select Last Done Price > select Value > Mouse Over Column Layout > select Custom
- 3. mouse over Ranking > select Top Gainers (Over 5 Trading Days) > mouse over Column Layout > select Edit Customs > select Name > select Last Done Price > select 5 Days Change > select 5 Days % Change > Mouse Over Column Layout > select Custom
- 4. mouse over Ranking > select Top Losers (Over 5 Trading
- 5. mouse over Ranking > select Top % Gainers (Over 5 Trading Days)
- 6. mouse over Ranking > select Top % Losers (Over 5 Trading Days)

#### **Shariah Top Actives** (as at Yesterday)

Name	Price (RM)	Volume
MYEG [S]	0.905	943,866.000
BPURI [S]	0.075	586,433.000
TOPGLOV [S]	0.870	494,215.000
VELESTO [S]	0.260	463,431.000
GHLSYS [S]	0.905	457,154.000
SNS [S]	0.380	428,131.000
ICONIC [S]	0.105	396,365.000
INGENIEU [S]	0.130	368,089.000
MRDIY [S]	1.660	283,645.000
CAPITALA [S]	0.810	283,265.000

#### **Shariah Top Turnover** (as at Yesterday)

Name	Price (RM)	Value (RM)
TENAGA [S]	12.020	121,474,994
MYEG [S]	0.905	86,514,272
IHH [S]	6.330	57,555,827
SUNWAY [S]	3.600	56,451,874
TM [S]	6.140	54,652,509
KLK [S]	23.240	53,976,114
SIME [S]	2.800	47,864,240
MRDIY [S]	1.660	46,809,272
TOPGLOV [S]	0.870	43,891,465
OPPSTAR [S]	1.470	41,165,895

#### **Top Gainers** (over 5 Trading days as at Yesterday)

Name	Price (RM)	Change (RM)	
Ivairie	Frice (KW)	Change (KW)	
NESTLE	127.900	+0.900	
APOLLO	7.040	+0.570	
AJI	19.740	+0.520	
CHINHIN	2.980	+0.500	
YTLPOWR	4.610	+0.490	
MPI	30.420	+0.480	
GESHEN	4.190	+0.420	
YTL	3.160	+0.390	
ALLIANZ	21.280	+0.380	
CHGP	2.200	+0.370	

**Top % Gainers** (over 5 Trading days as at Yesterday)

Name	Price (RM)	Change (%)
EAH	0.010	+100.00
FINTEC	0.010	+100.00
HONGSENG	0.015	+50.00
SCBUILD	0.015	+50.00
MERIDIAN	0.055	+37.50
ETH	0.200	+33.33
CVIEW	1.510	+25.83
MAGMA	0.245	+25.64
GHLSYS	0.905	+24.83
AAX	1.500	+23.97

#### **Top Losers** (over 5 Trading days as at Yesterday)

Name	Price (RM)	Change (RM)
UTDPLT	25.300	-0.680
CRESNDO	3.470	-0.410
HLBANK	19.240	-0.220
VITROX	7.400	-0.220
KESM	6.030	-0.170
TIMECOM	5.160	-0.160
UWC	2.990	-0.160
HIBISCS	2.620	-0.130
PBBANK	4.100	-0.130
MALPAC	0.905	-0.125

Top % Losers (over 5 Trading days as at Yesterday)

Name	Price (RM)	Change (%)
BORNOIL	0.005	-50.00
MQTECH	0.015	-25.00
ITRONIC	0.045	-18.18
NEXGRAM	0.025	-16.67
ANCOMLB	0.150	-14.29
MCLEAN	0.240	-14.29
HBGLOB	0.135	-12.90
VIZIONE	0.035	-12.50
MALPAC	0.905	-12.14
CNOUHUA	0.040	-11.11

Disclaimer: The information on this page is provided as a service to readers. It does not constitute financial advice and/or any investment recommendations. Past performance is not indicative of future



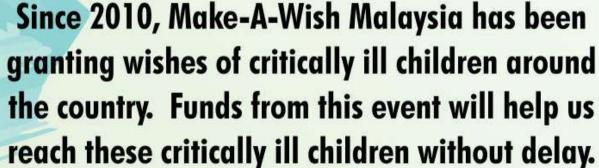
















# **BOOK NOW**

Date: Wednesday, 8 May 2024

Time: 1.30pm Tee Off

Venue: Tropicana GCR

Flight cost: RM5,000 (for 4 golfers)

# SHARE THE POWER OF A WISH

To find out more please call Make-A-Wish T: (03) 2276 3344 E: info@makeawish.org.my



### Price & Volume Distribution Charts (as at Yesterday)

**Technical Analysis** 

DEFINITION: Shariah compliant stocks with Technical Analysis showing 5-days & 10-days Moving Average Price below Yesterday's Close over past 3 days and with Volume Spike.

CHART GUIDE: Volume Distribution Chart is a statistical interpretation of the current sentiment on each stock in graphical format. The highest bar categorized as >150k is likely to be traded by institutions or super dealers, while the lowest bar categorized as <15k usually represents retail investors. "Buy Up" refers to more buyers snatching up the lots queued at selling price. "Sell Down" refers to sellers selling their shares to the buying queue





ShareInvestor WebPro > Screener > Market Screener (FA &

#### TA)>select BURSA>add criteria

- Technical Analysis Conditions tab select (i) Moving Average Below Close (ii) Volume Spike
- Fundamental Analysis Conditions tab >select (iii) Revenue
   Prices & Other Conditions tab > select (iv) Is Shariah Compliant
- Technical Analysis Conditions tab select (v) Moving Average
- Technical Analysis Conditions tab select (vii) Moving Average

#### B. Conditions (Criteria Filters)

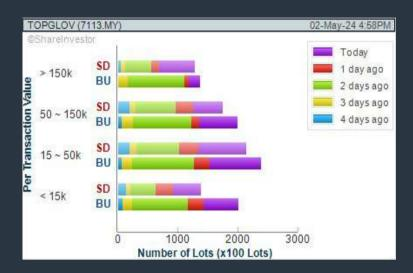
- 1. Moving Average Below Close select (MA) type (5) below close price for type (3) days
- 2. Volume Spike Volume type (1) greater than type (5) days average
- 3. Revenue ("000) select (more than) type (1) for the past select (1) financial year(s)
- 4. Is Shariah Compliant select Yes
- 5. Moving Average Below Close select (MA) type (10) below close price for type (3) days
- Last Done Price select (more than) type (0.3)
- 7. Moving Average Below Close select (EMA) type (5) below close price for type (3) days
- > click Save Template > Create New Template type (Shariah Hot Stocks) > click Create
- > click Save Template as > select Shariah Hot Stocks >
- > Sort By: Select (Vol) Select (Desc)
- > Mouse over stock name > Charts > click C2 Charts or Volume Distribution

# Analysis

## **TOP GLOVE CORPORATION BERHAD (7113)**

C<sup>2</sup> Chart





#### MR D.I.Y. GROUP (M) BERHAD (5296) C<sup>2</sup> Chart







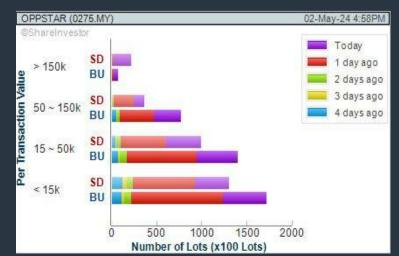


# **OPPSTAR BERHAD (0275)**

C<sup>2</sup> Chart







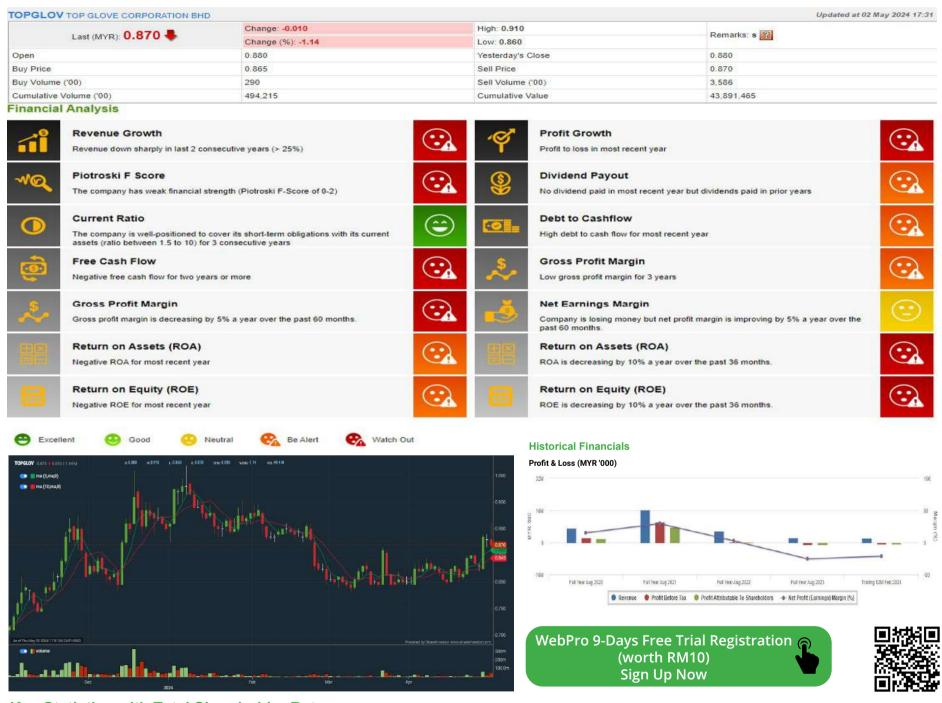
Disclaimer: The information on this page is provided as a service to readers. It does not constitute financial advice and/or any investment recommendations. Past performance is not indicative of future

#### **COMPANY BACKGROUND**

Top Glove Corporation Berhad is the world's largest rubber glove manufacturer. It is a comprehensive one-stop glove sourcing centre, with more than a dozen variations of latex and nitrile gloves. It also offers a wide range non-glove products. It's market spans every corner of the globe with operations in Malaysia, Thailand, Vietnam, China, USA, Germany and Brazil. In the glove segment, it's products serve the medical, surgical procedure, food & services, clean room and safety & industrial sectors. The non-glove segment serves medical care, personal care,



oral care, home care, industrial care and the food sectors.





Disclaimer: The information on this page is provided as a service to readers. It does not constitute financial advice and/or any investment recommendations. Past performance is not indicative of future results. We assume no liability for damages resulting from or arising out of the use of such information. It would be best if you did your own research to make your personal investment decisions wisely or consult a licenced investment advisor.

# Invest

### Price & Volume Distribution Charts (as at Yesterday)

**Technical Analysis** 

**DEFINITION:** Shariah compliant stocks with Technical Analysis showing Bullish Momentum and Price Uptrend. The share price closed at the highest price yesterday. The typical price was higher than the previous day's typical price.

CHART GUIDE: Volume Distribution Chart is a statistical interpretation of the current sentiment on each stock in graphical format. The highest bar categorized as >150k is likely to be traded by institutions or super dealers, while the lowest bar categorized as <15k usually represents retail investors. "Buy Up" refers to more buyers snatching up the lots queued at selling price. "Sell Down" refers to sellers selling their shares to the buying queue.

SHAREINVESTOR **WEBPR** step-by-step GUIDE  $\textbf{ShareInvestor WebPro} > \textbf{Screener} > \texttt{Market Screener} \ (\texttt{FA \& }$ 

TA)>select BURSA>add criteria

#### A. Criteria

- > click Add Criteria
- Fundamental Analysis Conditions tab >select (i) Revenue Technical Analysis Conditions tab select (ii) Average Volume
- Prices & Other Conditions tab > select (iii) Last Done Price
- Prices & Other Conditions tab > select (iv) Is Shariah Compliant
- Technical Analysis Conditions tab select (v) RSI Overbought Technical Analysis Conditions tab select (vi) Moving Average
- · Technical Analysis Conditions tab select (vii) CCI Overbought
- **B. Conditions (Criteria Filters)**
- 1. Revenue ("000) select (more than) type (1) for the past select (1) financial year(s)
- 2. Average Volume type (1) days average volume greater than type
- 3. Last Done Price select (more than) type (0.3)
- 4. Is Shariah Compliant select Yes 5. RSI Overbought select RSI 1 above 99 for 1 days
- 6. Moving Average Below Close select (MA) type (10) below close
- 7. CCI Overbought select CCI (2) above (0) for (1) days
- > click Save Template > Create New Template type (Shariah Momentum Up Stocks) > click Create
- click Save Template as > select Shariah Momentum Up Stocks > click Save
- > click Screen Now (may take a few minutes)

Sort By: Select (Vol) Select (Desc)

or Volume Distribution



#### **GHL SYSTEMS BERHAD (0021)**

C<sup>2</sup> Chart

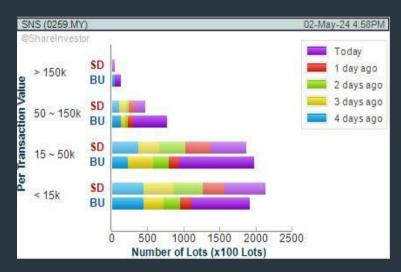




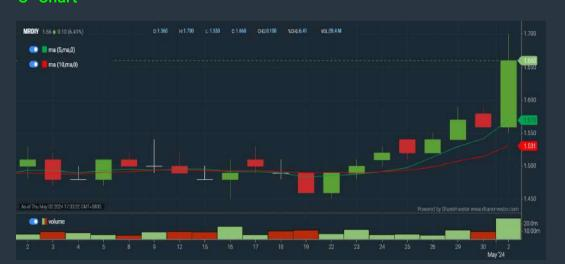
#### **SNS NETWORK TECHNOLOGY BERHAD (0259)** C<sup>2</sup> Chart



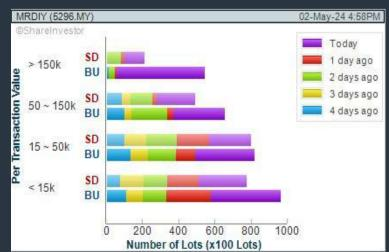




#### MR D.I.Y. GROUP (M) BERHAD (5296) C<sup>2</sup> Chart







Disclaimer: The information on this page is provided as a service to readers. It does not constitute financial advice and/or any investment recommendations. Past performance is not indicative of future results. We assume no liability for damages resulting from or arising out of the use of such information. It would be best if you did your own research to make your personal investment decisions



# **Fundamental Analysis ®**

Bursa, NYSE, Nasdag,

HKEX, SGX, IDX, SET & ASX

# Financial Analysis Statement

- Profit & Loss
- Balance Sheet
- ▶ Cash Flow Statement
- More than 20 Financial Ratios
- Dividend Analysis

# Technical Charting

 C² chart (Customisable & Comprehensive)

# Brokers' Call

Intrinsic Value Calculator

**FactSheet** 

Customizable column layout

- Key Stock Information
- Ownership
- Consensus Estimates
- Annual Report
- Historical Price
- Insider Trades

# What's new on WebPro (Stable Release 12.1.0)

In our effort to keep our platform at the forefront of trading technology, we have added on some new features onto our C2 Chart in WebPro

#### ADDITIONAL NEW FEATURES:

- Anchor selector for AVWAP, PVAT, and PAV indicators
- Volume profile indicator by date range
- Moving Average Cross indicator
- Guppy Multiple Moving Average (GMMA) indicator
- GoNoGo Trend Signal indicators
- SignallQ

So what are you waiting for? Head to our platform today and check out our new trading chart features and indicators. We're confident that you'll love the improvements we've made and that they'll help you become a more successful trader.

Click here to start your 9 days FREE trial (Valued at RM10)





## Price & Volume Distribution Charts (as at Yesterday)

**Technical Analysis** 

**DEFINITION:** Stocks with Technical Analysis showing 5-days & 10-days Moving Average Price below Close over past 1 days and with Volume Spike

CHART GUIDE: Volume Distribution Chart is a statistical interpretation of the current sentiment on each stock in graphical format. The highest bar categorized as >150k is likely to be traded by institutions or super dealers, while the lowest bar categorized as <15k usually represents retail investors. "Buy Up" refers to more buyers snatching up the lots queued at selling price. "Sell Down" refers to sellers selling their shares to the buying queue.

SHARFINVESTOR **WEBPR** step-by-step **GUIDE**  ShareInvestor WebPro > Screener > Market Screener (FA & TA) > select BURSA > add criteria

- > click Add Criteria
- Technical Analysis Conditions tab select (i) Moving Average Below Close (ii) Volume Spike
- · Fundamental Ánalysis Conditions tab >select (iii) Revenue
- Prices & Other Conditions tab > select (iv) Is Shariah Compliant Technical Analysis Conditions tab select (v) Moving Average Below Close
- · Prices & Other Conditions tab > select (vi) Last Done Price
- Technical Analysis Conditions tab select (vii) Moving Average

#### B. Conditions (Criteria Filters)

- . Moving Average Below Close select (MA) type (5) below close price for type (3) days
- 2. Volume Spike Volume type (1) greater than type (5) days average
- 3. Revenue ("000) select (more than) type (1) for the past select (1) financial year(s)
- 4. Is Shariah Compliant select NO
- 5. Moving Average Below Close select (MA) type (10) below close price for type (1) days
- 6. Last Done Price select (more than) type (0.3)
  7. Moving Average Below Close select (EMA) type (5) below close
- > click Save Template > Create New Template type (Non-Shariah Hot Stocks) > click Create
- click Save Template as > select Non-Shariah Hot Stocks > click Save
- Sort By: Select (Vol) Select (Desc)

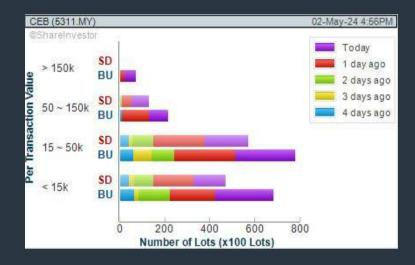
Mouse over stock name > Charts > click C2 Charts tab

### **CAPE EMS BERHAD (5311)**

#### C<sup>2</sup> Chart



# Analysis



# **SUPERMAX CORPORATION BERHAD (7106)**

#### C<sup>2</sup> Chart





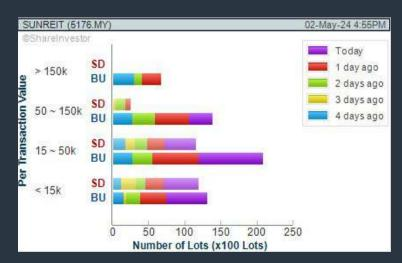


#### **SUNWAY REAL ESTATE INVT TRUST (5176)**

#### C<sup>2</sup> Chart







Disclaimer: The information on this page is provided as a service to readers. It does not constitute financial advice and/or any investment recommendations. Past performance is not indicative of future

# **MAKE BETTER TRADING STRATEGIES**

# SHAREINVESTOR

STATION



# 8 Markets Data

▶ Get access to data from Bursa, NYSE, Nasdag, HKEX, SGX, IDX, SET & ASX

# **Intraday Data**

- Market Depth
- Trade Summary Matrix & Chart
- Times & Sales
- Intraday Market Ticker

# **Market Screener**

- ▶ 96 criteria ranging from FA. TA, Consensus Estimate
- Real-time Data

# **Dynamic Chart**

- ▶ Candlestick Pattern Recognition
- ▶ 111 Indicators

0

- ▶ 39 Drawing Tools
- ▶ Performance Comparison Chart

## **Power Frame**

Combining few Dynamic Charts together with intraday information in one frame

# **Technical Analysis**

**Fundamental Analysis** 

#### **Financial Analysis** Statement

- Profit & Loss
- Balance Sheet
- Cash Flow Statement
- More than 20 Financial Ratios
- Dividend Analysis

Start your 18 days FREE trial now (Valued at RM82)



#### **FactSheet**

- Key Stock Information
- Ownership
- Consensus Estimates
- Annual Report
- Historical Price
- Insider Trades





#### Price & Volume Distribution Charts (Over 3 trading days as at Yesterday)

**Technical Analysis** 

**DEFINITION:** Stocks with Technical Analysis showing Bullish Momentum and Price Uptrend

CHART GUIDE: Volume Distribution Chart is a statistical interpretation of the current sentiment on each stock in graphical format. The highest bar categorized as >150k is likely to be traded by institutions or super dealers, while the lowest bar categorized as <15k usually represents retail investors. "Buy Up" refers to more buyers snatching up the lots queued at selling price. "Sell Down" refers to sellers selling their shares to the buying queue.

SHAREINVESTOR **WEBPR** step-by-step

ShareInvestor WebPro > Screener > Market Screener (FA & TA) > select BURSA > add criteria

- > click Add Criteria
- Fundamental Analysis Conditions tab >select (i) Revenue
- · Technical Analysis Conditions tab select (ii) Moving Average
- Technical Analysis Conditions tab select (iii) Average Volume
- Prices & Other Conditions tab > select (iv) Last Done Price
- Technical Analysis Conditions tab select (v) Moving Average
- Technical Analysis Conditions tab select (v) Moving Average

#### **B.** Conditions

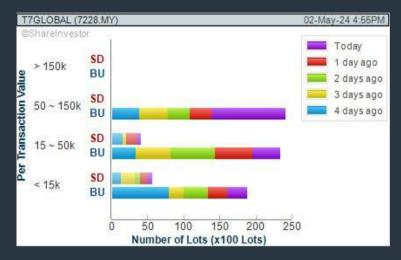
- 1. Revenue select (more than) type (1) for the past select (1) financial
- 2. Moving Average Below Close select (MA) type (20) below close price for type (1) days
- 3. Average Volume type (5) days average volume type (10000) lots
- 4. Last Done Price select (more than) type (0.3) 5. Moving Average Below Close - select (MA) type (10) below close
- 6. Moving Average Bullish Crossover select (MA) type (5) crossed above select (MA) type (10)
- > click Save Template > Create New Template type (Non-Shariah Up-Trending Stocks) > click Create Click Save Template As > select Non-Shariah Up Trending
- > click Screen Now (may take a few minutes) Sort By: Select (Vol) Select (Desc)
- Mouse over stock name > Charts > click C2 Charts tab

#### **T7 GLOBAL BERHAD (7228)**

#### C<sup>2</sup> Chart



# **Analysis**

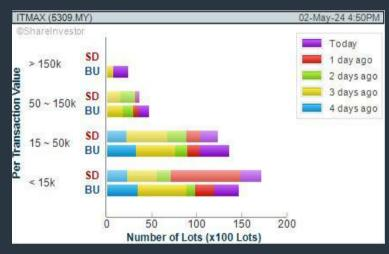


## **ITMAX SYSTEM BERHAD (5309)**

#### C<sup>2</sup> Chart







Disclaimer: The information on this page is provided as a service to readers. It does not constitute financial advice and/or any investment recommendations. Past performance is not indicative of future









XTRA FURNITURE SDN BHD
The Gardens Mall, Mid Valley City, Lot S-236 & 237
Lingkaran Syed Putra, 59200 Kuala Lumpur
T. +603 2282 9088 | living@xtrafurniture.com | xtrafurniture.com

TRAfurniture | • xtrafurnituremsia



### Price & Total Shareholder Return (as at Yesterday)

**Fundamental Analysis** 

**DEFINITION:** Share price of a company trading at a lower price as compared to its fundamentals (FA) such as financial performance and dividend, allowing it to be attractive to value investors.

CHART GUIDE: Total Shareholder Return (TSR) combines share price appreciation and dividend distributions paid to show the total return to the shareholder expressed as a percentage.

# SHAREINVESTOR WEBPR step-by-step GUIDE

ShareInvestor WebPro > Screener > Market Screener (FA & TA) >

select BURSA > add criteria

- > click Add Criteria
- Fundamental Analysis Conditions tab (i) Price Earnings Ratio
- Fundamental Analysis Conditions tab >select (ii) CAGR of Net Earninge
- Fundamental Analysis Conditions tab >select (iii) Net Debt To Equity
   Fundamental Analysis Conditions tab >select (iv) Return On Equity

#### **B. Conditions**

- 1. Price Earnings Ratio select (less than) type (15) times now 2. CAGR of Net Earnings select (more than) type (10) % for the
- past type (3) financial year(s)

  3. Net Debt To Equity select (less than) type (1) for the past select (1) financial year(s)
- select (1) financial year(s)

  4. Peturn On Equity (POE) select (more than) type (10) % for its content of the policy of the po
- 4. Return On Equity (ROE) select (more than) type (10) % for the past select (1) financial year(s)
- > click Save Template > Create New Template type (Value Stock) > click Create
- > click Save Template as > select Value Companies >
- > click Screen Now (may take a few minutes)
- Sort by: Select (PE Ratio) Select (Ascending)
- > Mouse over stock name > Factsheet > looking for Total Shareholder Return
- > Mouse over stock name > Charts > click C2 Charts tab

#### **SYNERGY HOUSE BERHAD (0279)**

#### C<sup>2</sup> Chart



# Analysis 🕦



#### **TEO SENG CAPITAL BERHAD (7252)**

#### C<sup>2</sup> Chart



# Analysis 🕦

TEOSENG (72	52.MY)				
Period		Dividend Capital Received Appreciation		Total Shareholder Return	
	5 Days	81	40.050	1	-2.81 %
Short Term Return	10 Days	82	+0.020	l I	+1,17 %
	20 Days	44	4.200		-10.36 %
	3 Months	41	40.003	1	-5.10 %
Medium Term Return	6 Months	42	+0.410	-	+31.06 %
	1 Year	82	+0.892		+106.44 %
	2 Years	82	+0.858		+98.39 %
Long Term Return	3 Years	62	+0.956	6	+123.51 %
	5 Years	0.080	+0.528		+48.92 %
Annualised Return	Annualised	82	S.		+8.29 %

#### **TIME DOTCOM BERHAD (5031)**

#### C<sup>2</sup> Chart





TIMECOM (50	31.MY)				
Period		Dividend Capital Received Appreciation		Total Shareholder Return	
	5 Days	181	-0.050	1	-4.15%
Short Term Return	10 Days	*	-0 840	Ĺ	-0.77 %
	20 Days	*	-0.020	İ	-0.39 %
	3 Months	8	-0.340	•	-6.18 %
Medium Term Return	6 Months	8	-0.168	1	-3.01 %
	1 Year	*	-0.530		-9.31 %
	2 Years	*	+0.710	-	+15.96 %
Long Term Return	3 Years	0.214	+0.657	-	+19,34 %
	5 Years	0.835	+2383		+109.84%
Annualised Return	Annualised	8	*	-	+15.98 %

Disclaimer: The information on this page is provided as a service to readers. It does not constitute financial advice and/or any investment recommendations. Past performance is not indicative of future results. We assume no liability for damages resulting from or arising out of the use of such information. It would be best if you did your own research to make your personal investment decisions wisely or consult a licenced investment advisor.



### Price & Total Shareholder Return (as at Yesterday)

**Fundamental Analysis** 

**DEFINITION:** Company revenue is growing and making good quality of earnings with positive Free Cash Flow.

CHART GUIDE: Total Shareholder Return (TSR) combines share price appreciation and distributions paid to show the total return to the shareholder expressed as a percentage.



ShareInvestor WebPro > Screener > Market Screener (FA & TA) > select BURSA > add criteria

- A. Criteria
- 1.Fundamental Analysis Conditions tab >select (i) Free Cash Flow, (ii) Revenue Growth, (iii) Gross Profit (Earnings) Margin, (iv) Quality of Earnings, (v) Total Shareholder Returns,
- > click Add Criteria
- 2. Fundamental Analysis Conditions tab > select (vi) Total Shareholder Returns
- > click Add Criteria

#### **B.Conditions (Criteria Filters)**

- 1.Free Cash Flow select (more than) type (1) for the past select (1) financial year(s)
- 2. Revenue Growth select (more than) type (1) for the past select (1) financial year(s)
- 3. Gross Profit (Earnings) Margin select (more than) type (30) % for the past select (1) financial year(s)
- 4.Quality of Earnings select (more than) type (1) for the past select (1) financial year(s) 5.Total Shareholder Return - - select (more than) type (5) % for the
- past select (3) financial year(s) 6.Total Shareholder Return – select (more than) type (5) % for the past select (5) financial year(s)
- > click Save Template > Create New Template type (Growth Companies) > click Create
- > click Save Template as > select Growth Companies > click Save
- > click Screen Now (may take a few minutes)
- > Sort By: Select (Revenue Growth) Select (Desc)
- > Mouse over stock name > Factsheet > looking for Total Shareholder Return

### **MALAYSIA AIRPORTS HOLDINGS BERHAD (5014)**





Period		Dividend Capital Received Appreciation		Total Shareholder Return	
	5 Days	4	+0.150	I F	+1.81 5
Short Term Return	10 Days	4	+0 060		+0.60
	20 Days	()4	+0.450		+4.98
Medium Term Return	3 Wonths	04	+2 460		+32.11
	6 Months	94	+2.730		+36.94
	1 Year	194	+2 950	W	+41,14
	2 Years	194	+3.260		+47.52
Long Term Return	3 Years	.+	+4 320	No.	+74.48
	5 Years	0.190	+2.560		+36,38
Annualised Return	Annualised		900		+6.40

# **SL INNOVATION CAPITAL BERHAD (03008)**





Period		Dividend Capital Received Appreciation		Total Shareholder Return	
	5 Days	194	181		-
Short Term Return	10 Days	14	(4)		-
	20 Days	74	19.1		. 40
	3 Months	69	181		
Medium Term Return	6 Months	0.5			1
	1 Year	12	+0.270	0.5	+67.50
	2 Years	12	+0.265		+65.43
ong Term Return	3 Years	192	+0.265	No.	+65.43
	5 Years	0.015	+0.250		+63.10
Annualised Return	Annualised	19			+10.28

# **EDARAN BERHAD (5036)**





EDARAN (503	6.MY)				
Period		Dividend Received	Capital Appreciation	Total Shareholder Return	
	5 Days	2	+0.040	1	+3.54 %
Short Term Return	10 Days	2	+0.040	1	+3.54 %
	20 Days	2	-0.029	İ	-1.68 %
	3 Months	¥	-0.060	1	4.88 %
Medium Term Return	6 Months	8	+0.665		+131.68 %
	1 Year	8	+0.645		+122.86 %
	2 Years	*	+0.525		+81.40%
Long Term Return	3 Years	0.035	+0.655		+133.98 %
	5 Years	0.053	40 63D	E	+126.48 %
Annualised Return	Annualised	3.	8	-	+17.76%

Disclaimer: The information on this page is provided as a service to readers. It does not constitute financial advice and/or any investment recommendations. Past performance is not indicative of future



### Price & Total Shareholder Return (as at Yesterday)

**Fundamental Analysis** 

**DEFINITION:** Company is paying out dividend with low or moderate leverage.

CHART GUIDE: Total Shareholder Return (TSR) combines share price appreciation and distributions paid to show the total return to the shareholder expressed as a percentage.





ShareInvestor WebPro > Screener > Market Screener (FA & TA) > select BURSA > add criteria

#### A. Criteria

(Historical)

- > click Add Criteria
- Fundamental Analysis Conditions tab >select (i) Dividend Yield Fundamental Analysis Conditions tab >select (ii) Dividend Payout
- Fundamental Analysis Conditions tab >select (iii) Total Debt To
- Equity Fundamental Analysis Conditions tab >select (iv) Total Share
- holder Returns
- Fundamental Analysis Conditions tab >select (v) Total Shareholder Returns
- Fundamental Analysis Conditions tab / >select (vi) CAGR of Dividend Per Share
- Fundamental Analysis Conditions tab >select (vii) CAGR of Dividend Per Share

#### **B. Conditions (Criteria Filters)**

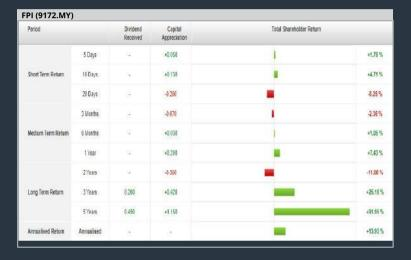
- 1. Dividend Yield select (more than) type (1) % for the past select (1)
- 2. Dividend Payout (Historical) select (between) type (0.5) to type (1) times for the past select (1) financial year(s)
- 3. Total Debt to Equity select (less than) type (1) for the past select (1) financial year(s)
- 4. Total Shareholder Return - select (more than) type (5) % for the past select (3) financial year(s)
- 5. Total Shareholder Return - select (more than) type (5) % for the past select (5) financial year(s)
- 6. CAGR of Dividend Per Share - select (less than) type
- (30) % for the past select (5) financial year(s)
  7. CAGR of Dividend Per Share – select (more than) type (1) % for the past select (5) financial year(s)
- > click Save Template > Create New Template type (Dividend Companies) > click Create
- > click Save Template as > select Dividend Companies >
- > click Screen Now (may take a few minutes)
- > Sort By: Select (Dividend Yield) Select (Desc)
- > Mouse over stock name > Factsheet > looking for Total Shareholder Return

#### **FORMOSA PROSONIC INDUSTRIES (9172)**

#### C<sup>2</sup> Chart



# **Analysis**



#### **GAS MALAYSIA BERHAD (5209)**

#### C<sup>2</sup> Chart





GASMSIA (520	19.IVIY)				
Period		Dividend Capital Received Appreciation		Total Shareholder Return	
	5 Days	92	79.7		1189
Short Term Return	10 Days	92	+0.040	1	+1.14 %
	20 Days	12	+0.060		+1.72 %
	3 Months	12	+0.250	-	+7.58 %
Medium Term Return	6 Months	12	+0.260		+7.90 %
	1 Year	102	+0.220	-	+6.61 %
	2 Years	0.069	+0.810		+31.60 %
Long Term Return	3 Years	0.231	+0.830		+39.01 %
	5 Years	0.513	+0.790		+42.56 %
Annualised Return	Annualised	- 4	200		+7.35%

#### **BERMAZ AUTO BERHAD (5248)**

#### C<sup>2</sup> Chart





Period		Dividend Received	Capital Appreciation	Total Shareholder Return	
	5 Days	4	-0.040	1	-1.59 %
Short Term Return	10 Days	102	-0 100		4.13%
	20 Days	92	-0.130		-5.21 %
	3 Worths	14	-0.146		-5.69 %
Medium Term Return	6 Wonths	(3)	-0.180	•	-7.20 %
	1 Year	84	+0.079	1	+3.53 9
	2 Years	(62	+0.634		+37.60
Long Term Return	3 Years	0.075	+0,953	il e	+75.20
	5 Years	0.287	+0.144		+19.81
Annualised Return	Annualised	4	(4)	Y	+3.68 %

Disclaimer: The information on this page is provided as a service to readers. It does not constitute financial advice and/or any investment recommendations. Past performance is not indicative of future

# **BROKERS' CALL**

FRIDAY MAY 03 2024 Invest | 17

Week: 26 April 2024 - 2 May 2024



AMINVESTMENT BANK Se	ee More	Call	Target Price	Release Date
Axiata Group Berhad (6888)		HOLD	RM2.90	30 Apr 2024
Nestle (Malaysia) Berhad (4707)		HOLD	RM129.00	30 Apr 2024
Kuala Lumpur Kepong Berhad (2445)		BUY	RM25.20	29 Apr 2024
				·
APEX So	ee More	Call	Target Price	Release Date
Kawan Renergy Berhad (0307)		BUY	RM0.46	2 May 2024
Tasco Berhad (5140)		BUY	RM1.12	2 May 2024
CCK Consolidated Holdings Berhad (7035)		HOLD	RM1.11	30 Apr 2024
BIMB SECURITIES SDN BHD Se	ee More	Call	Target Price	Release Date
Nestlé (Malaysia) Berhad (4707)		HOLD	RM134.20	29 Apr 2024
KENANGA Se	ee More	Call	Target Price	Release Date
Maxis Berhad (6012)		OUTPERFORM	RM5.30	2 May 2024
Oppstar Berhad (0275)		OUTPERFORM	RM1.72	2 May 2024
Axiata Group Berhad (6888)		OUTPERFORM	RM3.00	30 Apr 2024
Nestlé (Malaysia) Berhad (4707)		UNDERPERFORM	RM115.00	30 Apr 2024
MIDF Se	ee More	Call	Target Price	Release Date
CIMB Group Holdings Berhad (1023)		BUY	RM6.95	2 May 2024
Tasco Berhad (5140)		BUY	RM1.20	2 May 2024
Nestlé (Malaysia) Berhad (4707)		NEUTRAL	RM126.00	30 Apr 2024
Unisem (M) Berhad (5005)		NEUTRAL	RM3.41	29 Apr 2024
UOB KAYHIAN Se	ee More	Call	Target Price	Release Date
IOI Properties Group Berhad (5249)		BUY	RM3.06	30 Apr 2024
Nestlé (Malaysia) Berhad (4707)		BUY	RM146.00	30 Apr 2024
Malaysia Airports Holdings Berhad (5014)		HOLD	RM9.86	29 Apr 2024
<b>Disclaimer:</b> InveSt does not accept any liability whatsoever for any direct indirect of				

FRIDAY MAY 03 2024 Invest | 18

**DEFINITION:** Top 7 stocks with Technical Analysis plus Pattern Matching by 60 pre-defined indicators by the system showing a higher probability of bullish sentiment on the share price.



ShareInvestor WebPro > Screener > Predefined TA Screens > select market BURSA > Most Long Signals > click Scan Results or mouse over each company



# ICONIC WORLDWIDE BERHAD (9113.MY)

#### **ICONIC**

Price updated at 02 May 2024 16:54

Last: <b>0.105</b>	Change: -	Volume: <b>396,365</b>
Last: U. 1U3	Change (%): -	Range: <b>0.100 - 0.110</b>

TA Scanner Results based on historical data up to 02 May 2024

Condition	Signal	Explanation
Bollinger Band: Bullish Long Term Volatility Breakout and Trending	Long	<ol> <li>Close price above upper bollinger band(33,1).</li> <li>Volume above average volume(50).</li> <li>Average volume(50) is above 300,000.</li> </ol>
Bollinger Band: Bullish Lower Bollinger Band Support	Long	<ol> <li>Low 1 day ago below lower bollinger band(20,2).</li> <li>Close above close 1 day ago.</li> <li>Average volume(5) is above 100,000.</li> </ol>
Bollinger Band: Bullish Short Term Volatility Breakout and Trending	Long	<ol> <li>Close price above upper bollinger band(33,1).</li> <li>Volume above average volume(10).</li> <li>Average volume(10) is above 300,000.</li> </ol>
Bollinger Band: High Above Upper Bollinger Band	Neutral	<ol> <li>High above upper bollinger band(14,2).</li> <li>Average volume(5) is above 100,000.</li> </ol>
Bollinger Band: Low Below Lower Bollinger Band	Neutral	1. Low below lower bollinger band(14,2). 2. Average volume(5) is above 100,000.
Candlestick: Bullish Engulfing	Long	Bullish: Engulfing
DM: Bullish Directional Movement	Long	-DI(14) crossed below +DI(14)
Donchian Channels: High Above Upper Donchian Channels	Long	High crossed above the upper Donchian Channel(14,4)
Historical Volatility: Increasing Historical Volatility	Neutral	Historical Volatility(100,365) increasing for the last 10 days
MA: Bullish Price Crossover	Long	Close price crossed above MA(40) within the last 1 day.     Previous day close price is below the MA(10) for the last 5 days
Parabolic SAR: Bearish Parabolic SAR Reversal	Neutral	Parabolic SAR 1 day ago above close price 1 day ago for the last 5 days.     Parabolic SAR below close price
Price: New 52 Week Low	Short	<ol> <li>Stock reach a new 52 week low.</li> <li>Average volume(30) is above 50000.</li> </ol>
RSI: Short Term RSI 50 Bullish Crossover	Long	1. RSI(20) crossed above 50 within the last 1 day and RSI(20) 1 day ago below 50 for the last 5 days. 2. Volume above average volume(125). 3. Average volume(5) is above 100,000.
Volume: Volume Spike	Long	<ol> <li>Volume is more than 500% above average volume(10).</li> <li>Volume above 200000.</li> <li>Close price above 0.10</li> </ol>



#### MARCO HOLDINGS BERHAD (3514.MY)

#### **MARCO**

Price updated at 02 May 2024 16:53

Last: <b>0.190</b>	Change: -0.005	Volume: <b>84,017</b>
I act I MI		Range: <b>0.185 - 0.195</b>

TA Scanner Results based on historical data up to 02 May 2024

Condition	Signal	Explanation
Bollinger Band: Bullish Long Term Volatility Breakout and Trending	Long	<ol> <li>Close price above upper bollinger band(33,1).</li> <li>Volume above average volume(50).</li> <li>Average volume(50) is above 300,000.</li> </ol>
Bollinger Band: Bullish Short Term Volatility Breakout and Trending	Long	<ol> <li>Close price above upper bollinger band(33,1).</li> <li>Volume above average volume(10).</li> <li>Average volume(10) is above 300,000.</li> </ol>



# SWIFT HAULAGE BERHAD (5303 MY)

#### SWIFT

Price updated at 02 May 2024 16:57

	Change: -	Volume: <b>24,560</b>
Last: <b>0.535</b>	Change (%): -	Range: <b>0.530 - 0.545</b>

TA Scanner Results based on historical data up to 02 May 2024

Condition	Signal	Explanation
Bollinger Band: Bullish Long Term Volatility Breakout and Trending	Long	<ol> <li>Close price above upper bollinger band(33,1).</li> <li>Volume above average volume(50).</li> <li>Average volume(50) is above 300,000.</li> </ol>
Bollinger Band: Bullish Short Term Volatility Breakout and Trending	Long	<ol> <li>Close price above upper bollinger band(33,1).</li> <li>Volume above average volume(10).</li> <li>Average volume(10) is above 300,000.</li> </ol>
Bollinger Band: High Above Upper Bollinger Band	Neutral	1. High above upper bollinger band(14,2). 2. Average volume(5) is above 100,000.
DM: Bullish Directional Movement	Long	-DI(14) crossed below +DI(14)
Donchian Channels: High Above Upper Donchian Channels	Long	High crossed above the upper Donchian Channel(14,4)
Parabolic SAR: Bearish Parabolic SAR Reversal	Neutral	<ol> <li>Parabolic SAR 1 day ago above close price 1 day ago for the last 5 days.</li> <li>Parabolic SAR below close price</li> </ol>
RSI: Short Term RSI 50 Bullish Crossover	Long	1. RSI(20) crossed above 50 within the last 1 day and RSI(20) 1 day ago below 50 for the last 5 days. 2. Volume above average volume(125). 3. Average volume(5) is above 100,000.
Volume: 10 Days large value Buy Up trade	Long	1. 150K value Buy Up greater than Sell Down by 20% for 10 days. 2. 50K-100K value Buy Up greater than Sell Down by 20% for 10 days. 3. Average volume(10) is above 1000000
Volume: 5 Days large value Buy Up trade	Long	1. 150K value Buy Up greater than Sell Down by 20% for 5 days. 2. 50K-100K value Buy Up greater than Sell Down by 20% for 5 days. 3. Average volume(10) is above 1000000
Williams %R: Bearish Williams %R	Short	1. Williams %R(26) between 0 and -20. 2. Average volume(5) is above 100,000.

#### Disclaimer:

The information on this page is provided as a service to readers. It does not constitute financial advice and/or any investment recommendations. Past performance is not indicative of future results. We assume no liability for damages resulting from or arising out of the use of such information. It would be best if you did your own research to make your personal investment decisions wisely or consult a licenced investment advisor.

Condition	Signal	Explanation
Bollinger Band: High Above Upper Bollinger Band	Neutral	<ol> <li>High above upper bollinger band(14,2).</li> <li>Average volume(5) is above 100,000.</li> </ol>
DM: Bullish Directional Movement	Long	-DI(14) crossed below +DI(14)
Donchian Channels: High Above Upper Donchian Channels	Long	High crossed above the upper Donchian Channel(14,4)
MA: Short Term Bullish Moving Average Crossover	Long	MA(10) crossed above MA(15) within the last 1 day.
Parabolic SAR: Bearish Parabolic SAR Reversal	Neutral	<ol> <li>Parabolic SAR 1 day ago above close price 1 day ago for the last 5 days.</li> <li>Parabolic SAR below close price</li> </ol>
RSI: Short Term RSI 50 Bullish Crossover	Long	1. RSI(20) crossed above 50 within the last 1 day and RSI(20) 1 day ago below 50 for the last 5 days. 2. Volume above average volume(125). 3. Average volume(5) is above 100,000.
Volume: Volume Spike	Long	<ol> <li>Volume is more than 500% above average volume(10).</li> <li>Volume above 200000.</li> <li>Close price above 0.10</li> </ol>



## CAPE EMS BERHAD (5311.MY)

#### **CEB**

Price updated at 02 May 2024 16:56

Last: <b>0.985</b>	Change: <b>+0.035</b>	Volume: <b>126,042</b>
Last: <b>0.965</b>	Change (%): <b>+3.68</b>	Range: <b>0.935 - 0.995</b>

TA Scanner Results based on historical data up to 02 May 2024

Condition	Signal	Explanation		
Bollinger Band: Bullish Long Term Volatility Breakout and Trending	Long	<ol> <li>Close price above upper bollinger band(33,1).</li> <li>Volume above average volume(50).</li> <li>Average volume(50) is above 300,000.</li> </ol>		
Bollinger Band: Bullish Short Term Volatility Breakout and Trending	Long	<ol> <li>Close price above upper bollinger band(33,1).</li> <li>Volume above average volume(10).</li> <li>Average volume(10) is above 300,000.</li> </ol>		
Bollinger Band: High Above Upper Bollinger Band	Neutral	1. High above upper bollinger band(14,2). 2. Average volume(5) is above 100,000.		
Donchian Channels: High Above Upper Donchian Channels	Long	High crossed above the upper Donchian Channel(14,4)		
MA: Short Term Bullish Moving Average Crossover	Long	MA(10) crossed above MA(15) within the last 1 day.		
RSI: Short Term RSI 50 Bullish Crossover	Long	1. RSI(20) crossed above 50 within the last 1 day and RSI(20) 1 day ago below 50 for the last 5 days. 2. Volume above average volume(125). 3. Average volume(5) is above 100,000.		
Volume: 10 Days large value Buy Up trade	Long	1. 150K value Buy Up greater than Sell Down by 20% for 10 days. 2. 50K-100K value Buy Up greater than Sell Down by 20% for 10 days. 3. Average volume(10) is above 1000000		
Volume: 5 Days large value Buy Up trade	Long	1. 150K value Buy Up greater than Sell Down by 20% for 5 days. 2. 50K-100K value Buy Up greater than Sell Down by 20% for 5 days. 3. Average volume(10) is above 1000000		
Williams %R: Bearish Williams %R	Short	1. Williams %R(26) between 0 and -20. 2. Average volume(5) is above 100,000.		



# SUNWAY BERHAD (5211.MY)

#### **SUNWAY**

Price updated at 02 May 2024 16:59

Last: <b>3.600</b>	Change: <b>+0.080</b>	Volume: <b>158,206</b>	
Last: <b>3.000</b>	Change (%): <b>+2.27</b>	Range: <b>3.480 - 3.600</b>	

TA Scanner Results based on historical data up to 02 May 2024

Condition Signal Explanation					
Bollinger Band: High Above Upper Bollinger Band	Neutral	<ol> <li>High above upper bollinger band(14,2).</li> <li>Average volume(5) is above 100,000.</li> </ol>			
CCI: Bearish CCI Overbought And Reversing	Short	1. CCI(26) above 100 and CCI(26) 1 day ago increasing for the last 3 days. 2. CCI(26) below CCI(26) 1 day ago			
Donchian Channels: High Above Upper Donchian Channels	Long	High crossed above the upper Donchian Channel(14,4)			
Price: Consecutive Days Gains	Long	<ol> <li>Close price has been increasing over the last 5 days.</li> <li>Average volume(5) above 100,000.</li> </ol>			
Price: New 52 Week High	Long	<ol> <li>Stock reach a new 52 week high.</li> <li>Average volume(30) is above 50000.</li> </ol>			
Volume: 10 Days large value Buy Up trade	Long	1. 150K value Buy Up greater than Sell Down by 20% for 10 days. 2. 50K-100K value Buy Up greater than Sell Down by 20% for 10 days. 3. Average volume(10) is above 1000000			
Volume: 5 Days large value Buy Up trade	Long	1. 150K value Buy Up greater than Sell Down by 20% for 5 days. 2. 50K-100K value Buy Up greater than Sell Down by 20% for 5 days. 3. Average volume(10) is above 1000000			

# CAPITAL A BERHAD (5099.MY)

#### CAPITALA

Price updated at 02 May 2024 16:59

Last: <b>0.810</b>	Change: <b>+0.015</b>	Volume: <b>283,265</b>		
Last: U.O IU	Change (%): +1.89	Range: <b>0.795 - 0.825</b>		

TA Scanner Results based on historical data up to 02 May 2024

Condition	Signal	Explanation			
Bollinger Band: High Above Upper Bollinger Band	Neutral	<ol> <li>High above upper bollinger band(14,2).</li> <li>Average volume(5) is above 100,000.</li> </ol>			
CCI: Bearish CCI Overbought And Reversing	Short	1. CCI(26) above 100 and CCI(26) 1 day ago increasing for the last 3 days. 2. CCI(26) below CCI(26) 1 day ago			
Candlestick: Indecision Doji	Neutral	Indecision: Doji			
MA: Medium Term Bullish Moving Average Crossover	Long	MA(25) crossed above MA(50) within the last 1 day.			
MA: Short Term Bullish Moving Average Crossover	Long	MA(10) crossed above MA(15) within the last 1 day.			
Price: Consecutive Days Gains	Long	<ol> <li>Close price has been increasing over the last 5 days.</li> <li>Average volume(5) above 100,000.</li> </ol>			
Volume: 10 Days large value Buy Up trade	Long	1. 150K value Buy Up greater than Sell Down by 20% for 10 days. 2. 50K-100K value Buy Up greater than Sell Down by 20% for 10 days. 3. Average volume(10) is above 1000000			
Volume: 5 Days large value Buy Up trade	Long	<ol> <li>1. 150K value Buy Up greater than Sell Down by 20% for 5 days.</li> <li>2. 50K-100K value Buy Up greater than Sell Down by 20% for 5 days.</li> <li>3. Average volume(10) is above 1000000</li> </ol>			
Williams %R: Bearish Williams %R	Short	1. Williams %R(26) between 0 and -20. 2. Average volume(5) is above 100,000.			

**Disclaimer:** The information on this page is provided as a service to readers. It does not constitute financial advice and/or any investment recommendations. Past performance is not indicative of future results. We assume no liability for damages resulting from or arising out of the use of such information. It would be best if you did your own research to make your personal investment decisions wisely or consult a licenced investment advisor.



# GAMUDA BERHAD (5398.MY)

#### **GAMUDA**

Price updated at 02 May 2024 16:57

Last: <b>5.360</b>	Change: <b>+0.050</b>	Volume: <b>48,850</b>
Last: <b>3.300</b>	Change (%): +0.94	Range: <b>5.300 - 5.400</b>

TΔ Scanner Results based on historical data up to 02 May 2024

TA Scanner Results based on historical data up to 02 May 2024					
Condition	Signal	Explanation			
Bollinger Band: Bearish Upper Bollinger Band Resistance	Short	<ol> <li>High 1 day ago above upper bollinger band(20,2).</li> <li>Close below close 1 day ago.</li> <li>Average volume(5) is above 100,000.</li> </ol>			
Bollinger Band: High Above Upper Bollinger Band	Neutral	<ol> <li>High above upper bollinger band(14,2).</li> <li>Average volume(5) is above 100,000.</li> </ol>			
Candlestick: Bearish Harami	Short	Bearish: Harami			
Donchian Channels: High Above Upper Donchian Channels	Long	High crossed above the upper Donchian Channel(14,4)			
MA: Short Term Bullish Moving Average Crossover	Long	MA(10) crossed above MA(15) within the last 1 day.			
Price: New 52 Week High	Long	<ol> <li>Stock reach a new 52 week high.</li> <li>Average volume(30) is above 50000.</li> </ol>			
Volume: 10 Days large value Buy Up trade	Long	1. 150K value Buy Up greater than Sell Down by 20% for 10 days. 2. 50K-100K value Buy Up greater than Sell Down by 20% for 10 days. 3. Average volume(10) is above 1000000			
Volume: 5 Days large value Buy Up trade	Long	1. 150K value Buy Up greater than Sell Down by 20% for 5 days. 2. 50K-100K value Buy Up greater than Sell Down by 20% for 5 days. 3. Average volume(10) is above 1000000			



Dato' Eu Hong Chew Former Group CEO i-Berhad Non-Executive Director

He has been associated with the Sumurwang Group for many years charting the path for its manufacturing arm, firstly under Dreamland Holdings Berhad and the subsequent acquisition of I-Berhad.

Before that, he was with PA Management Consulting for a decade where he was the Director of Studies for the Cranfield PA MBA Programme in Malaysia.

Educated at the Royal Military College, Dato' Eu has an engineering degree from the University of Glasgow, and a MBA from the University of Bradford, UK.

# a gold proxy?

# **SUMMARY**

- Poh Kong is Malaysia's largest gold-based jewellery retailer. While historically not a high-growth company, its performance has improved post-2020, correlating strongly with gold prices.
- Poh Kong is financially stable, with a reasonable debtequity ratio and positive cash flow from operations.
- Poh Kong's current market price offers a significant margin of safety. Its correlation with gold prices makes it an attractive option for investors seeking exposure to the gold market through equities

# **INVESTMENT THESIS**

Poh Kong Holdings Berhad (Poh Kong or the Group) (POHKONG:5080.MY) presents an intriguing investment opportunity for those looking to capitalise on the rising trend in gold prices.

While Poh Kong hasn't been a high-growth company historically, its recent performance has shown improvement, particularly post-2020. The correlation between its revenue and gold prices indicates that Poh Kong can be considered a proxy for investing in gold. Poh Kong's established market presence, diversified business model, and financial stability make it a compelling choice. At the same time, there is a margin of safety in its current market valuation.

# **BACKGROUND**

Poh Kong is the largest gold-based jewellery retailer in Bursa Malaysia. Set up in 1976 with its first outlet in Petaling Jaya, Poh Kong today has 88 retail outlets with its manufacturing facility in Shah Alam, Malaysia. Its business straddles the two major areas of gold utilization - the crafting and sale of jewellery and gold investments. The majority of its sales are within Malaysia. Besides developing its range of in-house brands, Poh Kong is also the sole distributor of world-renowned international jewellery brands such as Luca Carati and Moraglione 1922 from Italy.

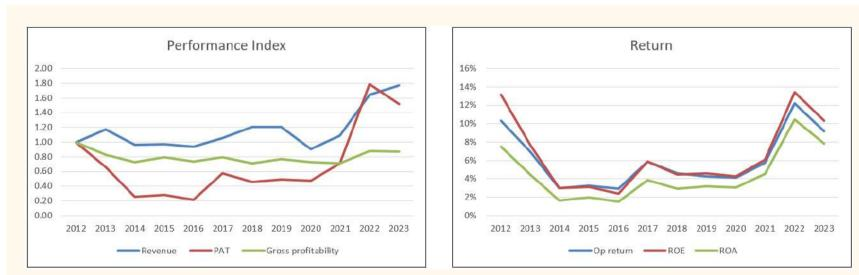
# **OPERATING TRENDS**

Over the past 12 years, revenue only grew at 5.3% CAGR. PAT grew at a lower rate of 3.9% CAGR. This is not a high-growth company. There was only significant revenue and PAT growth post-2020. As can be seen from the left part of Chart 1, the PAT pre-2020 was lower than that for 2012. You can see declining revenue and PAT in 2014.

The Group attributed its 2014 performance to the following:

"Industry players' decline in revenues were mainly due to weaker demand and the absence of gold rush compared to the previous year. The volatility of gold prices resulted in thin profit margins." There was not much growth in revenue or PAT from 2014 till about 2020. But the Group performance over the past few years was much better than those pre-2020. Poh Kong attributed its strong 2022 performance to the surge in gold prices.

Given the profit profile, you should not be surprised to see similar patterns of decline and upturn in the various return metrics. Refer to the right part of Chart 2.



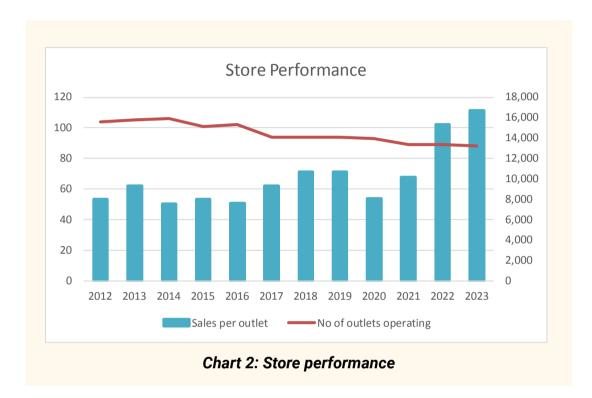
**Chart 1: Performance Index and Returns** 

a) Note to Performance Index chart: To plot the various metrics onto one chart, I converted them into indices by dividing the values for each year by the respective 2012 values.

While the Group achieved double-digit ROE over the past 2 years, it only averaged 7% over the past 12 years. This is not exactly a good performance considering that its cost of equity was about 10%. The other concern is that over the past 12 years, there was a slight downtrend in gross profitability. In other words, there was some decline in capital efficiency.

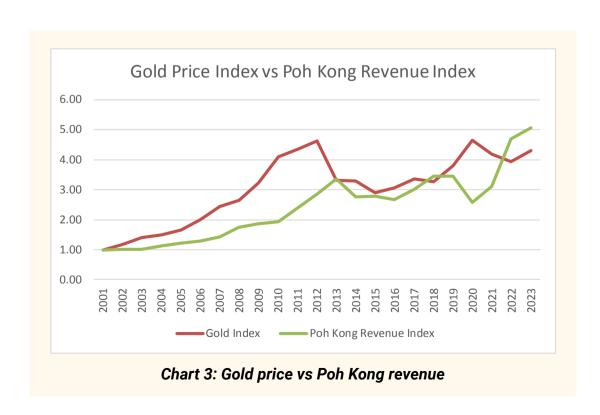
As a retailing operation, the performance of the stores is critical.

Poh Kong did not provide any information on the same-store sales. However, I tracked the revenue per outlet. Although the number of outlets has declined since its peak in 2014, the revenue per outlet has an improving trend. Refer to Chart 2.



# **GOLD PROXY**

Poh Kong deals with gold. Can an investment in Poh Kong be considered a proxy for investing in gold? Chart 3 compares the revenue trend for Poh Kong vs the price of gold since 2001. You can see similar trends.



There is a 0.74 correlation between the price of gold and Poh Kong's revenue. This meant that gold price movements could explain about 55% of the changes in Poh Kong's revenue.

I would consider this significant and hence an investment in Poh Kong can be considered an investment in a gold proxy. This is of course looking at Poh Kong as a long-term fundamental investor.

But if you have a shorter time frame, would this be realistic? In such cases, you should be comparing gold price movements with Poh Kong's share price movements. Table 1 shows the 6-month correlations for 3 different periods of gold price movements with Poh Kong share prices. Refer to Chart 3:

- 2010 when there was an uptrend in gold prices.
- 2015 when gold prices moved sideways.
- Past 6 months when there was an uptrend in gold prices.

You can see that during periods of gold price uptrends, there

were significant correlations between them. When gold prices moved sideways, there was a negative correlation. I would conclude that the market is anticipating the better performance of Poh Kong during periods when gold prices were trending up.

Period	correlation
Jul 2010 to Dec 2010	82%
Jul 2015 to Dec 2015	-64%
Sep 2023 to Mid Apr 2024	82%

Table 1: Correlation between Poh Kong share price and a Gold ETF price

Note that for these correlations I compared Poh Kong's daily prices with those of a Gold ETF. I looked at the prices over the corresponding 6 months period rather than matching them daily

# FINANCIAL STRENGTHS

I would rate Poh Kong as financially stable based on the following:

 As of the end of Dec 2023, it had cash and securities of RM46 million. This is slightly above its past 12 years' average amount of RM36 million.

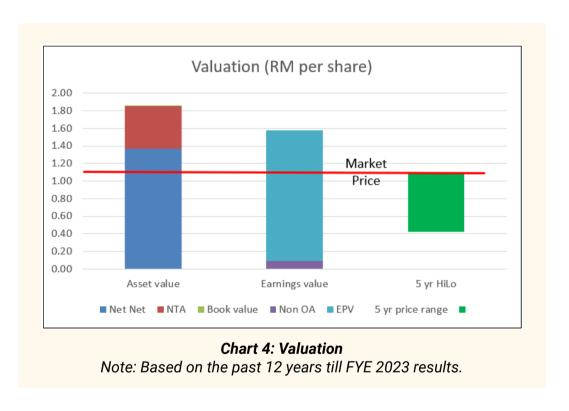
- As of the end of Dec 2023, it had a 0.24 Debt Equity ratio. This ratio had not gone beyond 0.4 over the past 12 years.
- It has been able to generate positive cash flow from operations for 10 years over the past 12 years.
- Over the past 12 years, it generated RM403 million in cash flow from operations compared to its cumulative PAT of RM434 million per year. This is a reasonable cash conversion record.

# **VALUATION**

My value of Poh Kong is summarised in Chart 4.

- I estimated its Asset Value as RM1.86 per share.
- I estimated its

   Earnings Power Value
   as RM1.58 per share.
   The Earnings Power
   Value here ignored
   growth.



The market price for Poh Kong as of 19 April 2024 was RM1.10 per share. You can see that there is more than a 30% margin of safety under both the Asset Value and Earnings Power Value.

# **VALUATION MODEL**

My Earnings Power Value of the company was derived based on the average values from 2 valuation approaches:

- Free Cash Flow to the Firm model as per Damodaran
- · Residual Income model as per Penman.

For both models, I used the past 12 years' time-weighted average value to represent the normalized value. The cost of capital used in the model was based on the Capital Asset Pricing Model. I followed Damodaran's approach to determine the Beta and the risk premiums. This resulted in a cost of equity of 9.9% and a WACC of 7.8%.

# **CONCLUSION**

Poh Kong is not a wonderful company in the Warren Buffett sense.

- Over the past 12 years, its average ROE was lower than its cost of equity.
- Over the past 12 years revenue only grew at 5.3% CAGR. PAT growth was lower at 3.9% CAGR

Having said that, the Group is financially stable. The business is steady with a strong correlation between its revenue and gold prices. Gold prices are currently on the rise and I would expect the Group's performance to improve in the immediate term. There is still a margin of safety based on the market price as of 19 April 2024.

For those looking for an alternative to investing in gold, Poh Kong can be a gold proxy.

I am a long-term value investor who has held onto stocks for more than 5 years. My analysis and valuation are from such a perspective. I consider quarterly results "noisy" and focus on long-term trends. This article was re-purposed from "Is Poh Kong a proxy for gold?" which was first published on i4value. Asia. Refer to the article for more detailed fundamental analysis and valuation.

DO YOU REALLY WANT TO MASTER VALUE INVESTING



SEE HOW TO GET HIGHER RETURNS WITH LOWER RISK



# MICROSOFT TO INVEST US\$2.2 BIL IN MALAYSIA **OVER NEXT** FOUR YEARS ON CLOUD & AI

ccording to Microsoft Corp chief executive officer Satya Nadella, Microsoft would invest US\$2.2 billion (RM10.5 billion) over the next four years in cloud and artificial intelligence (AI) infrastructure in Malaysia. The investment plan was announced during his visit to Malaysia at the Microsoft Build AI Day event. The investment also marks the single largest investment by Microsoft in its 32-year history in Malaysia.

He added that Microsoft is committed to supporting Malaysia's Al transformation and ensuring it benefits all Malaysians. In his keynote address at the event, he said that the investments in digital infrastructure and skilling will help Malaysian businesses, communities and developers apply the latest technology to drive inclusive economic growth and innovation across the country.

The latest investment by Microsoft is set to transform Malaysia into a leading digital hub regionally, while targeting to skill 200,000 Malaysians, and powering up the nation's economic growth through Microsoft's cutting edge technology. Microsoft will continue to partner with the government of Malaysia to enhance the nation's digital ecosystem through several initiatives. These include establishing a national AI centre in collaboration with the Ministry of Digital to drive AI adoption across key industries, while ensuring AI governance and regulatory compliance.

Meanwhile, in a statement, the Ministry of Investment, Trade and Industry (MITI) said that the investment by Microsoft will firmly position Malaysia as a preferred destination for digital investments. It also supports Malaysia's national initiative to embrace new, enabling technology, including AI and generative AI, which could unlock US\$113.4 billion in productive capacity in Malaysia.

The US software giant had also announced that, besides Malaysia, it will open its first regional data centre in neighbouring Thailand and will make an investment worth US\$1.7 billion in AI and cloud facilities in Indonesia. It has pledged to train 2.5 million people in Southeast Asia in the use of AI by 2025.

# STEADY **CLIMB IN AIR** PASSENGER TRAFFIC -MAVCOM

ccording to the Malaysian Aviation Commission (MAVCOM), air passenger traffic in 1Q24 saw a significant increase YoY compared to 1Q23, where quarterly traffic rose by 16.1 per cent YoY to 22.6 million passengers. This increase was primarily driven by international air traffic, which surged by 39.9 per cent YoY, reaching 11.9 million passengers. Quarterly domestic air passenger traffic experienced a slight dip of 2.3 per cent, totalling 10.7 million passengers.

Compared to 4Q23, total air passenger traffic in 1Q24 increased quarter-on-quarter (QoQ) by 2.7 per cent, despite a slight decline in domestic air traffic by 2.5 per cent. International air passenger traffic increased by 7.9 per cent QoQ.

The growth in quarterly air traffic was recorded despite a 10% month-on-month (MoM) decline from 8.1 million in February 2024



to 7.3 million in March 2024. The month saw a marked decline in domestic air travel, with a 14.8 per cent decrease from 4.0 million in February to 3.4 million in March 2024, while international air traffic also saw a decline of 5.4 per cent MoM. Passenger numbers were reflective of subdued travel activities during the holy month of Ramadan. Nevertheless, air passenger traffic in March 2024 showcased a 5.6 per cent YoY increase from March 2023, which recorded 6.9 million passengers.

The industry recovery trajectory from COVID-19 indicates that the 1Q24 reached 85.5 per cent of 2019 levels, with international air traffic recovery at 89.3 per cent and domestic at 81.7 per cent. For the first time since the pandemic, the share of international air traffic exceeded domestic air traffic, reflecting a robust recovery in international routes and frequencies as well as a shift back to international travel as global tourism recovers. Domestic and international air passenger traffic accounted for 47.5 per cent and 52.5 per cent of total quarterly air passenger traffic, respectively.

Looking ahead to the second quarter of 2024, the Commission is optimistic about the continued recovery and growth of the aviation industry, despite recent cancellations and rerouting of flights due to the ongoing tension in the Middle East. While it is still too early to determine the impact of the conflict, the Commission anticipates total passenger traffic in 2024 to still land between the Commission's forecasted range.

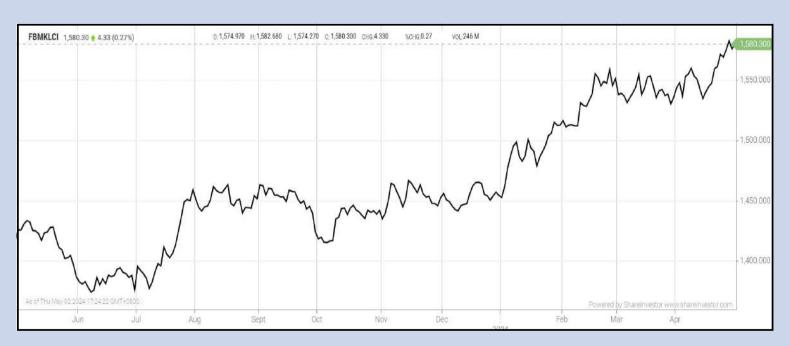
According to Executive Chairman of MAVCOM, Datuk Seri Hj. Saripuddin Hj. Kasim, he said that as we review the air traffic figures for the 1Q24, it is clear that the aviation sector is on a robust path to recovery. Airlines have shifted their attention to restoring and adding new international destinations in their networks, and the establishment of 30-day visa exemptions for tourists from China and India has provided a conducive environment for the accelerated return of international air travel.

Additionally, despite a reduction in air cargo movements in the first quarter, Malaysia's air cargo movements have remained above prepandemic levels at 100.7 per cent of air cargo movements during the first quarter of 2019."

He further emphasised that MAVCOM's commitment to robust consumer protection measures and regulatory oversight remains unwavering, underscoring the industry's pivotal role in fostering connections and driving economic sustainability.

## **EYE ON THE MARKETS**

On Thursday (02May), the Ringgit closed at 4.7535 against the USD and 3.4977 to the Sing Dollar. On Monday (29Apr), the FBM KLCI opened at 1576.30. As at Thursday (02May) 5:00pm, the FBM KLCI closed up 4.00 points at 1580.30. Over in US, the overnight Dow Jones Industrial Average closed up 322.37 points (+0.85%) to 38,225.66 whilst the NASDAQ added 235.48 points (+1.51%) to 15,840.96.



**KLCI 1 Year Chart** 

# Invest |33

# **Over 5 trading days**



- ShareInvestor WebPro (www.shareinvestor.com/my)
- Price > Stock Prices
   Select Market: NASDAQ / NYSE / IDX / SET / HKEX / SGX (One bourse at a time)
   select Stocks Tab

- select Ranking Top Gainers or Top Losers (Over 5 Trading Days)
   Mouse over Column Layout > select Edit Customs > select Name > select Last Done Price > select 5 Days
   Change > select 52 Weeks High > select 52 Weeks Low > Mouse Over Column Layout > select Custom

<b>NASDAQ</b>	(USD)
INAUDAQ	(030)

Top Gainers						
Name	Last Done	Change Over 5 Days	52 Weeks High	52 Weeks Low		
MERCADOLIBRE INC	1,505.990	+142.160	1,825.000	1,063.020		
MONOLITHIC POWER SYSTEM INC	712.890	+52.550	778.150	383.188		
REGENERON PHARMACEUTICALS INC	937.610	+46.930	998.325	684.805		
UFP TECHNOLOGIES	255.280	+45.630	257.285	127.290		
TRANSMEDICS GROUP INC	124.440	+35.190	99.630	36.420		

Top Losers						
Name	Last Done	Change Over 5 Days	52 Weeks High	52 Weeks Low		
SAIA INC	405.950	-137.070	628.335	266.910		
MICROSTRATEGY	1,129.420	-110.990	1,999.990	266.000		
FIRST CITIZENS BANCSHARES INC NRTH	1,713.500	-86.850	1,810.030	945.320		
BROADCOM INC	1,238.570	-55.850	1,438.170	601.290		
ASML HOLDING NV EURO.09 NY REGISTRY SHS 2012	870.280	-48.690	1,056.340	563.995		

#### NYSE (USD)

Top Gainers						
Name	Last Done	Change Over 5 Days	52 Weeks High	52 Weeks Low		
MARKEL GROUP INC	1,576.550	+125.600	1,560.000	1,295.650		
WHITE MOUNTAINS INSURANCE GROUP	1,825.000	+40.890	1,849.990	1,319.050		
VALMONT INDUSTRIES INC	244.570	+35.000	303.570	188.625		
RESMED INC	218.150	+34.730	240.090	132.240		
CARVANA CO	116.500	+32.190	122.300	6.920		

lop Losers						
Name	Last Done	Change Over 5 Days	52 Weeks High	52 Weeks Low		
BERKSHIRE HATHAWAY INC	606,413.450	-5,146.550	647,039.000	482,500.000		
NVR INC	7,479.010	-245.990	8,211.400	5,210.490		
KINSALE CAPITAL GROUP INC	373.110	-79.980	548.470	297.330		
HUBSPOT INC	590.890	-45.210	693.850	407.230		
CHIPOTLE MEXICAN GRILL	3,141.990	-44.980	3,241.420	1,768.635		

#### IDX (Rupiah)

rop camero						
Name	Last Done	Change Over 5 Days	52 Weeks High	52 Weeks Low		
BARITO RENEWABLES ENERGY TBK	9,875.000	+1,600.000	9,875.000	975.000		
PETRINDO JAYA KREASI TBK	7,600.000	+1,375.000	13,750.000	740.000		
PETROSEA	6,100.000	+1,310.000	7,650.000	2,810.000		
AKASHA WIRA INTERNATIONAL TBK	10,075.000	+950.000	14,125.000	7,800.000		
HILLCON TBK	2,340.000	+910.000	4,000.000	940.000		

10F 2001.0				
Name	Last Done	Change Over 5 Days	52 Weeks High	52 Weeks Low
DIAN SWASTATIKA SENTOSA TBK	123,000.000	-2,000.000	163,000.000	36,500.000
GUDANG GARAM TBK	17,900.000	-1,250.000	30,050.000	17,875.000
ASAHIMAS FLAT GLASS	4,830.000	-770.000	6,650.000	4,800.000
BANK MANDIRI (PERSERO) TBK	6,325.000	-625.000	7,500.000	4,950.000
PT BANK NEGARA INDONESIA(PERSERO)	4,830.000	-470.000	6,250.000	4,312.500

#### SET (Thai Baht)

lop Gainers				
Name	Last Done	Change Over 5 Days	52 Weeks High	52 Weeks Low
TOPP	169.500	+29.500	172.000	140.000
KYE	327.000	+10.000	331.000	275.000
ADVANC	207.000	+9.500	231.000	193.000
STANLY	224.000	+9.000	233.000	171.500
KBANK	131.000	+4.500	138.000	118.500

Top Losers				
Name	Last Done	Change Over 5 Days	52 Weeks High	52 Weeks Low
ВН	243.000	-10.000	272.000	210.000
PTTEP	150.500	-6.500	175.000	137.500
MASTER	59.250	-6.250	89.000	41.500
GYT	181.000	-6.000	212.000	178.000
ALUCON	174.500	-4.500	190.000	170.000

#### HKEX (HKD)

Top Gainers				
Name	Last Done	Change Over 5 Days	52 Weeks High	52 Weeks Low
BYD COMPANY (1211)	225.000	+21.200	280.600	167.800
TENCENT (700)	360.400	+21.000	364.400	260.200
UBTECH ROBOTICS (9880)	186.500	+20.700	328.000	69.800
BYD COMPANY-R (81211)	208.400	+19.000	255.800	155.000
TENCENT-R (80700)	333.200	+18.800	342.000	240.000

Top Losers				
Name	Last Done	Change Over 5 Days	52 Weeks High	52 Weeks Low
YUM CHINA (9987)	285.800	-17.800	504.500	260.200
TRIP.COM-S (9961)	389.000	-5.600	410.800	240.600
SINOSYNERGY (9663)	16.320	-2.800	24.000	14.380
GRAND FIELD GP (115)	0.145	-2.755	11.000	0.145
SINOPHARM (1099)	19.420	-2.330	28.450	17.440

#### SGX (SGD)

Top Gainers				
Name	Last Done	Change Over 5 Days	52 Weeks High	52 Weeks Low
NIO Inc. USD OV	5.570	+1.390	15.780	3.730
DBS	35.550	+1.100	36.000	27.546
IFAST	7.530	+0.590	8.510	4.150
JMH USD	38.520	+0.520	52.570	34.920
JARDINE C&C	26.590	+0.370	35.580	23.760

Top Losers				
Name	Last Done	Change Over 5 Days	52 Weeks High	52 Weeks Low
GREAT EASTERN	18.320	-0.300	19.240	16.850
WILMAR INTL	3.210	-0.290	4.100	3.070
AZEUS	8.000	-0.150	9.190	7.400
SEMBCORP IND	5.300	-0.150	6.100	4.500
UOI	5.890	-0.100	6.328	5.801

**Disclaimer:** The information on this page is provided as a service to readers. It does not constitute financial advice and/or any investment recommendations. Past performance is not indicative of future results. We assume no liability for damages resulting from or arising out of the use of such information. It would be best if you did your own research to make your personal investment decisions wisely or consult a licenced investment advisor.

# **EXPLORING CROSS-**SHAREHOLDINGS: A CLOSER LOOK AT MALAYSIA'S CORPORATE LANDSCAPE

n the intricate tapestry of corporate structures, a peculiar trend has emerged in recent years. This trend involves public listed companies (PLCs) making substantial investments in other PLCs, sometimes without having a meaningful core activity of their own. While cross-shareholdings are not uncommon in the

#### KEY HIGHLIGHTS

- Cross-shareholdings among Malaysian PLCs have become prominent, sparking discussions on their economic and corporate governance implications.
- While cross-shareholdings can offer strategic advantages like risk mitigation and access to new markets, excessive diversification or straying from core competencies can pose risks such as conflicts of interest and diluted managerial focus.

business world, the scale and frequency of such investments in Malaysia have raised eyebrows and prompted discussions about their implications for the economy and from a corporate governance standpoint.



Cross-shareholdings have deep historical roots, dating back to the early days of industrialisation. Family-owned conglomerates, known as "keiretsu" in Japanese parlance, dominate the corporate landscape. These conglomerates, or "corporate giants," typically have interests spanning multiple sectors, including finance, manufacturing and real estate. Cross-shareholdings among these conglomerates are widespread, forming intricate webs of corporate relationships.

These investments often take the form of equity stakes, strategic partnerships, or even outright acquisitions. While such transactions can bring synergies and strategic advantages, they also raise questions when companies deviate from their core activities.

Holding companies often wield significant influence and control over their investee companies, leveraging their stakes to shape corporate strategies and decision-making processes. The motivations behind these cross-shareholdings vary widely and can be influenced by a multitude of factors. One key driver is the pursuit of diversification and risk management. By spreading their investments across multiple companies and industries, firms aim to mitigate risks associated with economic downturns or sectorspecific challenges. Additionally, cross-shareholdings can offer access to new markets, technologies, or talent pools, bolstering competitiveness and long-term growth prospects.

While cross-shareholdings may offer strategic advantages, they are not without risks and challenges, particularly when companies stray too far from their core competencies. One concern is the potential for conflicts of interest, especially in cases where a company's management is simultaneously involved in multiple entities within the same industry or value chain. This situation can blur the lines of accountability and raise questions about market transparency.

Moreover, excessive diversification or investment in unrelated businesses can dilute managerial focus and strain resources, leading to suboptimal performance and value destruction. Investors may also be wary of companies that lack a clear strategic direction or coherent business model, preferring instead to allocate capital to companies with a focused and disciplined approach to value creation.

# **CROSS-HOLDINGS AND THEIR INTRICACIES**

An illustration shall elucidate the irregularities of cross-holdings observed amongst some PLCs. PLC A recorded approximately RM10.00 million in revenue for its last financial year. Its investment in quoted securities amounted to RM50.00 million with minimal disclosure made in the annual report. Upon inquiry from a shareholder, it was revealed that PLC A has invested in quoted securities in various unrelated industries, but no specific name was provided. During the said financial year, PLC A incurred impairment losses on quoted securities of RM10.00 million, together with a loss on fair value changes of about RM8.00 million. Exacerbating the situation, PLC A made additional investments in quoted securities of approximately RM60.00 million during the same financial year.

One of the key listing criteria for admission to the Main Market or ACE Market of Bursa Malaysia Securities Berhad is that the core business of the entity seeking listing must not be the holding of investments in other listed companies. However, it has been observed that the core business of PLC A is now mainly that of a holding company for other listed entities, given its meagre revenue recorded.

PLC A isn't navigating the cross-shareholdings field alone. PLC B's primary involvement is in industrial automation, and despite its loss-making position for the last five financial years, the company has invested RM140.00 million in quoted shares across various unrelated industries. These investments include a 26% equity stake in a packaging solution provider, a 26% equity stake in a green energy solution provider, and a 31% stake in a printed circuit board manufacturer. The market value of these quoted shares is only RM50.00 million.

PLC A and B have invested in quoted shares using shareholders' funds. The pinnacle of cross-shareholdings came when PLC C, mainly involved in the telecommunications business, drew down a security-backed advance facility of RM92.00 million to fund its investment in quoted securities. PLC C recorded RM270 million in revenue in the last financial year and has been in a loss-making position for the past five financial years. PLC C has also invested RM270 million in quoted securities in various unrelated industries as of the end of the last financial year. The market value of these quoted securities was merely RM94.00 million.

# **CROSS-HOLDING FROM CG AND VALUATION PERSPECTIVE**

From a corporate governance perspective, cross-shareholdings raise issues related to transparency, disclosure, and shareholder rights. Investors rely on accurate and timely information to assess companies' financial health and performance, yet complex ownership structures and interlocking directorates can obscure visibility and hinder effective oversight.



As such, regulators and policymakers play a crucial role in ensuring that corporate actions are conducted in the best interests of all stakeholders and accordance with applicable laws and regulations.

From a valuation perspective, cross-shareholdings can impact the valuation of individual firms and the overall market. When conglomerates hold significant stakes in each other's companies, fluctuations in one firm's share price can have cascading effects on others, amplifying market volatility.

Further, cross-shareholdings introduce complexity and uncertainty, as investors must assess the implications of interlocking ownership structures on cash flows and risk. Moreover, the presence of cross-shareholdings can obscure the true financial health of companies, making it difficult for investors to make informed decisions.

As Malaysia's corporate landscape continues to evolve, stakeholders and potential investors must navigate the complexities of cross-holdings with caution and foresight. Companies should articulate clear and coherent strategies that align with their core competencies and long-term objectives, avoiding indiscriminate diversification or speculative investments.

Transparent communication and robust corporate governance practices are essential for fostering trust and accountability among investors, regulators, and other stakeholders. Companies should disclose relevant information about their investment activities, ownership structures, and risk management practices, enabling stakeholders to make informed decisions and hold management accountable for their actions.

## By MSWG Team

#### **INSIDER ACTIVITY**

FRIDAY MAY 03 2024 Invest | 39

**DEFINITION:** Insider Activity shows the trades made by substantial shareholders or directors of the company. Purchases by the directors and company share buyback may indicate the share price is undervalued and brings confidence to the price trend of the share price.



ShareInvestor WebPro > Fundamental > Insider Trades > click Search tab > Select Bursa > click Stock name > scroll up and leave at <Select Counter> Type Date Range for Announcement Date > click Search

Notice Period is 21st Apr 2024 – 27th Apr 2024					Notice Period is 21st Apr 2024 – 27th Apr 2024						
Effective Change Date	Stock Name	Buyer/ Seller Name [Classification]	Bought / (Sold) ['000]	No. of S After Tra	de ['000]	Effective Change Date	Stock Name	Buyer/ Seller Name [Classification]	Bought / (Sold) ['000]	No. of S After Trac	
			Total	Total	% Held				Total	Total	% Held
19 APR 2024 - 22 APR 2024	3A	MR TEO KWEE HOCK [SSH]	195	50,415	10.31	18 APR 2024 - 19 APR 2024	BJLAND	JUARA SEJATI SDN BHD [SSH]	1,000	1,514,889	30.93
23 APR 2024 - 23 APR 2024	ABMB	EMPLOYEES PROVIDENT FUND BOARD [SSH]	-830	159,105	10.277	23 APR 2024 - 25 APR 2024	BMGREEN	DR CHIA SONG KUN [DIR/CEO]	484	272,618	52.84
18 APR 2024 - 18 APR 2024	ABMB	EMPLOYEES PROVIDENT FUND BOARD [SSH]	-867	159,936	10.331	23 APR 2024 - 25 APR 2024	BMGREEN	DR CHIA SONG KUN [SSH]	484	272,618	52.84
25 APR 2024 - 25 APR 2024	AGX	PUAN AIDA MOSIRA BINTI MOKHTAR [DIR/CEO]	-10	55	0.013	23 APR 2024 - 23 APR 2024	BURSA	EMPLOYEES PROVIDENT FUND BOARD [SSH]	488	106,597	13.172
23 APR 2024 - 23 APR 2024	AGX	MR PENU MARK [DIR/CEO]	800	81,000	18.713	23 APR 2024 - 23 APR 2024	BURSA	EMPLOYEES PROVIDENT FUND BOARD [SSH]	-556	106,041	13.103
23 APR 2024 - 23 APR 2024	AGX	MR PENU MARK [SSH]	800	81,000	18.713	22 APR 2024 - 22 APR 2024	BURSA	EMPLOYEES PROVIDENT FUND BOARD [SSH]	-500	106,109	13.111
23 APR 2024 - 23 APR 2024	AGX	PUAN AIDA MOSIRA BINTI MOKHTAR [DIR/CEO]	-10	65	0.015	22 APR 2024 - 22 APR 2024	BURSA	EMPLOYEES PROVIDENT FUND BOARD [SSH]	838	106,609	13.173
22 APR 2024 - 22 APR 2024	AGX	MR PENU MARK [DIR/CEO]	600	80,200	18.528						
						19 APR 2024 - 19 APR 2024	BURSA	EMPLOYEES PROVIDENT FUND BOARD [SSH]	610	105,770	13.069
22 APR 2024 - 22 APR 2024	AGX	MR PENU MARK [SSH]	600	80,200	18.528	18 APR 2024 - 18 APR 2024	BURSA	EMPLOYEES PROVIDENT FUND BOARD [SSH]	276	105,160	12.994
22 APR 2024 - 22 APR 2024	AGX	PUAN AIDA MOSIRA BINTI MOKHTAR [DIR/CEO]	-5	75	0.017	17 APR 2024 - 17 APR 2024	BURSA	EMPLOYEES PROVIDENT FUND BOARD [SSH]	36	104,884	12.96
19 APR 2024 - 19 APR 2024	AGX	DATO' ROZALILA BINTI ABDUL RAHMAN [DIR/CEO]	-3,980	3956	0.914	17 APR 2024 - 17 APR 2024	BURSA	EMPLOYEES PROVIDENT FUND BOARD [SSH]	-500	104,848	12.955
22 APR 2024 - 22 APR 2024	AGX	MR PENU MARK [DIR/CEO]	100	79600	18.389	23 APR 2024 - 23 APR 2024	CDB	EMPLOYEES PROVIDENT FUND BOARD [SSH]	500	1,156,501	9.858
19 APR 2024 - 19 APR 2024	AGX	MR NEO LIP PHENG PETER [DIR/CEO]	281	76,865	17.757	24 APR 2024 - 24 APR 2024	CGB	MR LEE CHEE VUI [DIR/CEO]	620	85,464	11.369
19 APR 2024 - 19 APR 2024	AGX	MR NEO LIP PHENG PETER [SSH]	281	76,865	17.757	24 APR 2024 - 24 APR 2024	CGB	MR LEE CHEE VUI [SSH]	620	85,464	11.369
19 APR 2024 - 19 APR 2024	AGX	MR PENU MARK [SSH]	100	79,600	18.389	24 APR 2024 - 24 APR 2024	CGB	MR SOO YU CHAI [SSH]	620	73,828	9.821
19 APR 2024 - 19 APR 2024	AGX	PUAN AIDA MOSIRA BINTI MOKHTAR [DIR/CEO]	-27	80	0.018	24 APR 2024 - 24 APR 2024	CGB	RYRT HOLDINGS SDN. BHD. [SSH]	620	73,046	9.717
17 APR 2024 - 18 APR 2024	AGX	DATO' ROZALILA BINTI ABDUL RAHMAN [DIR/CEO]	-1,464	7,936	1.833	18 APR 2024 - 19 APR 2024	CHINHIN	DATUK SERI CHIAU BENG TEIK JP [DIR/CEO]	31	1,025,793	57.974
23 APR 2024 - 23 APR 2024	AIRPORT	EMPLOYEES PROVIDENT FUND BOARD [SSH]	296	129,320	7.75	18 APR 2024 - 19 APR 2024	CHINHIN	DATUK SERI CHIAU BENG TEIK JP [SSH]	31	1,025,793	57.974
22 APR 2024 - 22 APR 2024	AIRPORT	EMPLOYEES PROVIDENT FUND BOARD [SSH]	-64	129,024	7.733	22 APR 2024 - 22 APR 2024	CIMB	EMPLOYEES PROVIDENT FUND BOARD [SSH]	-6,592	1,591,534	14.92
19 APR 2024 - 19 APR 2024	AIRPORT	EMPLOYEES PROVIDENT FUND BOARD [SSH]	1,465	129,088	7.736						
			1			19 APR 2024 - 19 APR 2024	CIMB	EMPLOYEES PROVIDENT FUND BOARD [SSH]	13,358	1,598,126	14.98
18 APR 2024 - 18 APR 2024	AIRPORT	EMPLOYEES PROVIDENT FUND BOARD [SSH]	58	127,623	7.649	19 APR 2024 - 19 APR 2024	CIMB	KUMPULAN WANG PERSARAAN (DIPERBADANKAN) [SSH]	-763	673,887	6.32
17 APR 2024 - 17 APR 2024	AIRPORT	EMPLOYEES PROVIDENT FUND BOARD [SSH]	1,080	127,565	7.645	18 APR 2024 - 18 APR 2024	CIMB	EMPLOYEES PROVIDENT FUND BOARD [SSH]	3,045	1,584,768	14.86
23 APR 2024 - 23 APR 2024	AMBANK	EMPLOYEES PROVIDENT FUND BOARD [SSH]	3,632	469,247	14.19	17 APR 2024 - 17 APR 2024	CIMB	EMPLOYEES PROVIDENT FUND BOARD [SSH]	434	1,581,723	14.83
22 APR 2024 - 22 APR 2024	AMBANK	EMPLOYEES PROVIDENT FUND BOARD [SSH]	2,764	465,615	14.08	23 APR 2024 - 23 APR 2024	CLMT	EMPLOYEES PROVIDENT FUND BOARD [SSH]	184	429,482	15.2
19 APR 2024 - 19 APR 2024	AMBANK	EMPLOYEES PROVIDENT FUND BOARD [SSH]	3,219	462,852	13.997	24 APR 2024 - 24 APR 2024	CLMT		97	297,375	10.525
18 APR 2024 - 18 APR 2024	AMBANK	EMPLOYEES PROVIDENT FUND BOARD [SSH]	1,418	459,633	13.899	24 APR 2024 - 24 APR 2024	CLIVIT	KUMPULAN WANG PERSARAAN (DIPERBADANKAN) [SSH]	97	297,373	10.525
17 APR 2024 - 17 APR 2024	AMBANK	EMPLOYEES PROVIDENT FUND BOARD [SSH]	-1,118	458,215	13.857	22 APR 2024 - 22 APR 2024	CLMT	EMPLOYEES PROVIDENT FUND BOARD [SSH]	99	429,299	15.193
23 APR 2024 - 23 APR 2024	ANCOMNY	MR LEE CHEUN WEI [DIR/CEO]	2,000	92,378	9.623	23 APR 2024 - 23 APR 2024	CLMT	KUMPULAN WANG PERSARAAN (DIPERBADANKAN)	113	297,278	10.521
23 APR 2024 - 23 APR 2024	ANCOMNY	MR LEE CHEUN WEI [SSH]	2,000	92,378	9.623			[SSH]			
23 APR 2024 - 23 APR 2024	ASTRA	DATIN WONG MUH RONG [DIR/CEO]	700	46,101	16.939	19 APR 2024 - 19 APR 2024	CLMT	EMPLOYEES PROVIDENT FUND BOARD [SSH]	-2,272	429,200	15.19
23 APR 2024 - 23 APR 2024	ASTRA	DATIN WONG MUH RONG [SSH]	700	46,101	16.939	22 APR 2024 - 22 APR 2024	CLMT	KUMPULAN WANG PERSARAAN (DIPERBADANKAN)	61	297,165	10.517
23 APR 2024 - 23 APR 2024	AXIATA	EMPLOYEES PROVIDENT FUND BOARD [SSH]	-654	1,646,215	17.929	10.400.0004.40.400.0004	CLLET	[SSH]	0.000	404 470	45.07
22 MAR 2024 - 22 MAR 2024	AXIATA	EMPLOYEES PROVIDENT FUND BOARD [SSH]	182	1,644,649	17.912	18 APR 2024 - 18 APR 2024	CLMT	EMPLOYEES PROVIDENT FUND BOARD [SSH]	-3,000	431,472	15.27
19 APR 2024 - 19 APR 2024	AXIATA	DR SHRIDHIR SARIPUTTA HANSA WIJAYASURIYA	1,219	2,773	0.03	19 APR 2024 - 19 APR 2024	CLMT	KUMPULAN WANG PERSARAAN (DIPERBADANKAN) [SSH]	448	297,104	10.515
	7.0.00	[DIR/CEO]	1,215	2,7.7.0	0.00	17 APR 2024 - 17 APR 2024	CLMT	EMPLOYEES PROVIDENT FUND BOARD [SSH]	-672	434,472	15.376
19 APR 2024 - 19 APR 2024	AXIATA	EMPLOYEES PROVIDENT FUND BOARD [SSH]	734	1,644,387	17.909	17 APR 2024 - 17 APR 2024	CLMT	MR TAN CHOON SIANG [DIR/CEO]	379	379	0.013
18 APR 2024 - 18 APR 2024	AXIATA	EMPLOYEES PROVIDENT FUND BOARD [SSH]	1,117	1,643,653	17.901	24 APR 2024 - 24 APR 2024	CMSB	LEMBAGA TABUNG HAJI [SSH]	-300	78,580	7.315
17 APR 2024 - 17 APR 2024	AXIATA	EMPLOYEES PROVIDENT FUND BOARD [SSH]	-948	1,642,521	17.889	23 APR 2024 - 23 APR 2024	CMSB	LEMBAGA TABUNG HAJI [SSH]	-200	78,880	7.343
25 APR 2024 - 25 APR 2024	AXREIT	KUMPULAN WANG PERSARAAN (DIPERBADANKAN)	390	182,306	10.432	18 APR 2024 - 19 APR 2024	CNERGEN	MR LYE THIM LOONG [DIR/CEO]	50	10,263	2.061
		[SSH]				17 APR 2024 - 17 APR 2024	CPETECH	NORGES BANK [SSH]	3,500	36,597	5.45
17 APR 2024 - 17 APR 2024	AXREIT	EMPLOYEES PROVIDENT FUND BOARD [SSH]	600	286,776	16.411	24 APR 2024 - 24 APR 2024	CTOS	ABRDN HOLDINGS LIMITED [SSH]	3,332	220,806	9.559
23 APR 2024 - 23 APR 2024	BAUTO	EMPLOYEES PROVIDENT FUND BOARD [SSH]	1,216	158,251	13.554	24 APR 2024 - 24 APR 2024	стоѕ	ABRON MALAYSIA SON BHD [SSH]	3,332	218,471	9.458
22 APR 2024 - 24 APR 2024	BAUTO	DATO' AMER HAMZAH BIN AHMAD [SSH]	250	178,080	15.252						
22 APR 2024 - 24 APR 2024	BAUTO	DATO' LEE KOK CHUAN [DIR/CEO]	250	177,693	15.218	24 APR 2024 - 24 APR 2024	CTOS	ABRDN PLC [SSH]	3,332	220,806	9.559
22 APR 2024 - 24 APR 2024	BAUTO	DATO' LEE KOK CHUAN [SSH]	250	177,693	15.218	23 APR 2024 - 23 APR 2024	CTOS	EMPLOYEES PROVIDENT FUND BOARD [SSH]	639	294,593	12.753
22 APR 2024 - 24 APR 2024	BAUTO	DYNAMIC MILESTONE SDN BHD [SSH]	250	173,636	14.871	22 APR 2024 - 22 APR 2024	CTOS	EMPLOYEES PROVIDENT FUND BOARD [SSH]	1,907	293,955	12.725
22 APR 2024 - 24 APR 2024	BAUTO	TAN SRI DATO' SRI YEOH CHOON SAN [DIR/CEO]	250	177,734	15.222	22 APR 2024 - 23 APR 2024	CTOS	ABRDN HOLDINGS LIMITED [SSH]	1,849	217,474	9.414
22 APR 2024 - 24 APR 2024	BAUTO	TAN SRI DATO' SRI YEOH CHOON SAN [SSH]	250	177,734	15.222	22 APR 2024 - 23 APR 2024	CTOS	ABRDN MALAYSIA SDN BHD [SSH]	1,849	215,139	9.313
18 APR 2024 - 18 APR 2024	BAUTO	EMPLOYEES PROVIDENT FUND BOARD [SSH]	-1,277	157,023	13.448	22 APR 2024 - 23 APR 2024	CTOS	ABRDN PLC [SSH]	1,849	217,474	9.414
19 APR 2024 - 19 APR 2024	BAUTO	DATO' LEE KOK CHUAN [DIR/CEO]	25	177,443	15.197	19 APR 2024 - 19 APR 2024	CTOS	EMPLOYEES PROVIDENT FUND BOARD [SSH]	3,494	292,048	12.643
19 APR 2024 - 19 APR 2024	BAUTO	DATO' LEE KOK CHUAN [SSH]	25	177,443	15.197	22 APR 2024 - 22 APR 2024	ctos	WASATCH ADVISORS LP [SSH]	-3,830	128,218	5.551
23 APR 2024 - 23 APR 2024	BIMB	EMPLOYEES PROVIDENT FUND BOARD [SSH]	164	388,906	17.159	19 APR 2024 - 19 APR 2024	ctos	ABRDN HOLDINGS LIMITED [SSH]	3,494	215,624	9.334
22 APR 2024 - 22 APR 2024	BIMB	EMPLOYEES PROVIDENT FUND BOARD [SSH]	-600	388,742	17.152	19 APR 2024 - 19 APR 2024	стоѕ	ABRDN MALAYSIA SDN BHD [SSH]	3,494	213,289	9.233
	BIMB				17.178	19 APR 2024 - 19 APR 2024	ctos	ABRDN PLC [SSH]	3,494	215,624	9.334
19 APR 2024 - 19 APR 2024		EMPLOYEES PROVIDENT FUND BOARD [SSH]	185	389,342		18 APR 2024 - 18 APR 2024	стоѕ	EMPLOYEES PROVIDENT FUND BOARD [SSH]	238	288,554	12.492
18 APR 2024 - 18 APR 2024	BIMB	EMPLOYEES PROVIDENT FUND BOARD [SSH]	424	389,157	17.17	18 APR 2024 - 18 APR 2024	CTOS	ABRDN HOLDINGS LIMITED [SSH]	238	212,130	9.183
17 APR 2024 - 17 APR 2024	BIMB	EMPLOYEES PROVIDENT FUND BOARD [SSH]	1,477	388,733	17.151	18 APR 2024 - 18 APR 2024	стоѕ	ABRON MALAYSIA SON BHD [SSH]	238	209,795	9.082
22 APR 2024 - 22 APR 2024	BJFOOD	BERJAYA CORPORATION BERHAD [SSH]	2,253	1,089,511	61.492	18 APR 2024 - 18 APR 2024	стоѕ	ABRON PLC [SSH]	238	212,130	9.183
22 APR 2024 - 22 APR 2024	BJFOOD	BERJAYA GROUP BERHAD [SSH]	2,253	988,525	55.792		cros	EMPLOYEES PROVIDENT FUND BOARD [SSH]	758	288,316	12.481
22 APR 2024 - 22 APR 2024	BJFOOD	JUARA SEJATI SDN BHD [SSH]	2,253	209,417	11.819	17 APR 2024 - 17 APR 2024					
18 APR 2024 - 19 APR 2024	BJFOOD	BERJAYA CORPORATION BERHAD [SSH]	10,667	1,087,258	61.365	23 APR 2024 - 23 APR 2024	CYPARK	MR CHUNG CHEE YANG [SSH]	300	45,895	5.578
18 APR 2024 - 19 APR 2024	BJFOOD	BERJAYA GROUP BERHAD [SSH]	10,667	986,272	55.664	22 APR 2024 - 22 APR 2024	CYPARK	MR CHUNG CHEE YANG [SSH]	50	45,595	5.541
18 APR 2024 - 19 APR 2024	BJFOOD	JUARA SEJATI SDN BHD [SSH]	10,667	207,164	11.692	22 APR 2024 - 22 APR 2024	D&O	EMPLOYEES PROVIDENT FUND BOARD [SSH]	245	85,524	6.907
18 APR 2024 - 19 APR 2024	BJLAND	BERJAYA CORPORATION BERHAD [SSH]	1,000	3,595,588	73.413	19 APR 2024 - 19 APR 2024	D&O	EMPLOYEES PROVIDENT FUND BOARD [SSH]	39	85,280	6.887
18 APR 2024 - 19 APR 2024	BJLAND	BERJAYA GROUP BERHAD [SSH]	1,000	3,177,488	64.877	19 APR 2024 - 19 APR 2024	DAYANG	DATIN WONG SIEW HONG [SSH]	-500	147,108	12.706
18 APR 2024 - 19 APR 2024	BJLAND	BIZURAI BIJAK (M) SDN BHD [SSH]	1,000	823,215	16.808	19 APR 2024 - 19 APR 2024	DAYANG	DATUK LING SUK KIONG [DIR/CEO]	-500	147,108	12.706

**Disclaimer:** The Information in Insider Activity is extracted from <a href="https://www.shareinvestor.com/fundamental/insider\_trades">www.shareinvestor.com/fundamental/insider\_trades</a>. The information on this page is provided as a service to readers. It does not constitute financial advice and/or any investment recommendations. We assume no liability for damages resulting from or arising out of the use of such information. Whilst every effort is made to ensure accuracy, the information presented is not the official record of shareholder filings. Readers are advised to read the original filings on the Bursa Malaysia website at www.bursamalaysia.com







StromWatch Asia Tele:+65.9817.3378 Email: ll.stromasia@gmail.com WWW.STROMWATCH.SWISS

Mathematical	Notice Period is 21st Apr	r 2024 – 27th	1 Apr 2024		1		Notice Period is 21st Apr 2024 – 27th		n Apr 2024			
Personal part			Buyer/ Seller Name [Classification]	(Sold) ['000]	After Tra	de ['000]	Effective Change Date		Buyer/ Seller Name [Classification]	(Sold) ['000]	After Tra	
	19 APR 2024 - 19 APR 2024	DAYANG	DATUK LING SUK KIONG [SSH]	-500	147,108	12.706	22 APR 2024 - 22 APR 2024	HARNLEN	PUAN SRI DATIN CHAN PUI LEORN [DIR/CEO]	-7,500	293,561	52.084
Part	19 APR 2024 - 19 APR 2024	DAYANG		-500	147,108	12.707	22 APR 2024 - 22 APR 2024	HARNLEN	PUAN SRI DATIN CHAN PUI LEORN [SSH]	-7,500	293,561	52.084
Mathematical	19 APR 2024 - 19 APR 2024	DAYANG		-500	147,108	12.707						49.621
Ministry   Ministry	25 APR 2024 - 25 APR 2024	DIALOG	KUMPULAN WANG PERSARAAN (DIPERBADANKAN)	45								9.68
Mathematical	22 ADD 2024 22 ADD 2024	DIALOC		1.150	994309	15 67						9.667 9.667
Mathematical												9.661
Per	24 AFR 2024 - 24 AFR 2024	DIALOG		01	025,254	11.00						50.218
Ministraction   Ministractio							22 APR 2024 - 22 APR 2024	ICON	LIANNEX MARITIME SDN. BHD. [SSH]	0.084	272,000	50.218
	23 APR 2024 - 23 APR 2024	DIALOG		210	623,173	11.05	22 APR 2024 - 22 APR 2024	ICON	LIM HAN WENG [SSH]	0.084	272,000	50.218
Marie	19 APR 2024 - 19 APR 2024	DIALOG	EMPLOYEES PROVIDENT FUND BOARD [SSH]	1,332	883,022	15.65	22 APR 2024 - 22 APR 2024			-		36.594
Montree   Mont	22 APR 2024 - 22 APR 2024	DIALOG		790	622,963	11.04						36.594
Part   Part	23 APR 2024 - 23 APR 2024	DRBHCOM		-900	170,033	8.795						11.393 41.841
Montant   Mont	19 APR 2024 - 19 APR 2024	DRBHCOM	EMPLOYEES PROVIDENT FUND BOARD [SSH]	-1,057	170,767	8.833					-	49.315
Month	17 APR 2024 - 17 APR 2024	DRBHCOM	EMPLOYEES PROVIDENT FUND BOARD [SSH]	-400	171,816	8.887						7.719
	19 APR 2024 - 19 APR 2024	DSR	MR NG SOH KIAN [DIR/CEO]	-500	107,990	33.077	23 APR 2024 - 23 APR 2024	IGBB	HSBC HOLDINGS PLC (HGHQ) [SSH]	-4,261	103,771	7.719
1966   1966							23 APR 2024 - 23 APR 2024	IGBB		-4,261	103,771	7.719
Monte							23 APR 2024 - 23 APR 2024	IGBB		-4,261	103,771	7.719
Month   Mont									THE HONGKONG AND SHANGHAI BANKING CORPORA-	1		7.719
Marchiel   Marchiel							22 ADD 2024 22 ADD 2024	IODD		1.754	661.406	40.007
Manuface   1906   Manuface	26 APR 2024 - 26 APR 2024	EDUSPEC		13,200	155,461	13.236						49.207 8.036
Mathematic profession   1000	26 APR 2024 - 26 APR 2024	EDUSPEC	DATO' KANG PANG KIANG [SSH]	13,200	155,461	13.236				1	-	8.036
Page									HSBC INTERNATIONAL TRUSTEE (HOLDINGS) PTE.	1		8.036
Page							19 ADD 2024 10 ADD 2024	ICPP	LTD. (HTHL) [SSH]		109.000	9.026
Part										-	-	8.036 8.036
WINDERSON CONTINUES   WINDERSON CONTINUES									TION LIMITED (HBAP) [SSH]			
Marche   M											-	49.004
Part   Part				-6								65.488
March 1949-1949   194	18 APR 2024 - 18 APR 2024	F&N	EMPLOYEES PROVIDENT FUND BOARD [SSH]	70	42,750	11.656						65.488 53.52
1400   1500	17 APR 2024 - 17 APR 2024	F&N	EMPLOYEES PROVIDENT FUND BOARD [SSH]	-17	42,680	11.637						65.022
												64.845
Marie Name	23 APR 2024 - 23 APR 2024	FFB		3,331	105,988	5.662	22 APR 2024 - 22 APR 2024	IGBCR	TAN CHIN NAM SENDIRIAN BERHAD ("TCNSB") [SSH]	8,641	1,660,575	69.697
	17 APR 2024 - 17 APR 2024	FFB	EMPLOYEES PROVIDENT FUND BOARD [SSH]	62	164,190	8.771	22 APR 2024 - 22 APR 2024	IGBCR	TAN KIM YEOW SENDIRIAN BERHAD ("TKYSB") [SSH]	8,641	1,544,953	64.845
Mark	23 APR 2024 - 23 APR 2024	FRONTKN	EMPLOYEES PROVIDENT FUND BOARD [SSH]	205	151,012	9.601			, , , , , , , , , , , , , , , , , , , ,	-		62.001
							25 APR 2024 - 25 APR 2024	IGBREIT		-121	248,863	6.895
American   American							23 APR 2024 - 23 APR 2024	IGBREIT		210	417,576	11.568
Page   Page							24 APR 2024 - 24 APR 2024	IGBREIT		-280	248 984	6.899
24 MP3012   12 MP3012   13 M							24 AFR 2024 - 24 AFR 2024	IGBREIT		-200	240,904	0.099
March   Marc			[SSH]				22 APR 2024 - 22 APR 2024	IGBREIT		-390	417,366	11.564
24.00   24.0	22 APR 2024 - 22 APR 2024	GAMUDA		403	250,083	9.03	23 APR 2024 - 23 APR 2024	IGBREIT		-194	249,264	6.907
March   Marc	19 APR 2024 - 19 APR 2024	GAMUDA		93	249,680	9.02	10 ADD 2024 10 ADD 2024	ICPREIT		605	417.756	11.575
Part   Part	18 APR 2024 - 18 APR 2024	GAMUDA		-1.698	249.587	9.01	19 APR 2024 - 19 APR 2024	IGBREIT		-085	417,756	11.5/5
Second   S	10 AT N 2024	CAWODA		1,030	243,007	3.01	22 APR 2024 - 22 APR 2024	IGBREIT	DATO SERI ROBERT TAN CHUNG MENG [DIR/CEO]	3,826	1,974,755	54.714
AMP   2014   2	17 APR 2024 - 17 APR 2024	GAMUDA		438	251,285	9.07				-		54.714
APPRIONE   CAMP   CAM	23 APR 2024 - 23 APR 2024	GASMSIA	EMPLOYEES PROVIDENT FUND BOARD [SSH]	-391	70,732	5.508						53.845
APP RECIPATION OF MATERIAL M	24 APR 2024 - 24 APR 2024	GBAY	MR PETER LING EE KONG [DIR/CEO]	10	10,530	12.944				-		6.912
22 APR 2024 - 22 APR 2024   22 APR 2024	24 APR 2024 - 24 APR 2024	GBAY	MR PETER LING EE KONG [SSH]	10	10,530	12.944		10011211			2.15,100	0.512
19 APR 2024 - 19 APR 2024   GBAY   MR PETER LNG E KONG [DIR CECI]   5   10.515   12.206   12.206   22 APR 2024 - 22 APR 2024   GBBY   ARR				,								54.263
19 APR 2024 - 19 APR 2024   GGAV   MIP FETER LING EE KONG [SSH]   S   10,516   12,266   22 APR 2024 - 22 APR 2024   GGAP   BANSEND PACKACING SSN HID [SSH]   177   4,526   13,388   12,222   22 APR 2024 - 22 APR 2024   GGBET   MAN SECONG (MALACA) TRACING CO SSN HID [SSH]   3,265   1,94,392   5,24,392   22 APR 2024 - 22 APR 2024   GGBET   MAN SECONG (MALACA) TRACING CO SSN HID [SSH]   3,265   1,94,392   5,24,392   22 APR 2024 - 22 APR 2024   GGBET   MAN SECONG (MALACA) TRACING CO SSN HID [SSH]   3,265   1,94,392   5,24,392   22 APR 2024 - 22 APR 2024   GGBET   MAN SECONG (MALACA) TRACING CO SSN HID [SSH]   3,265   1,94,392   5,24,392   22 APR 2024 - 22 APR 2024   GGBET   MAN SECONG (MALACA) TRACING CO SSN HID [SSH]   3,265   1,94,392   5,24,392   22 APR 2024   3,24,392   3,				·	- 1					1		54.291
22 APR 2024 - 23 APR 2024  23 APR 2024 - 23 APR 2024  24 APR 2024 - 23 APR 2024  25 APR 2024 - 23 APR 2024  26 CAP  MR LEE FEW INN [SSH]  177  4,528  13 APR 2024 - 13 APR 2024  26 APR 2024 - 24 APR 2024  26 APR 2024 - 24 APR 2024  26 CB  MR HA CHENG [DIR/CEG]  100  79,272  6,749  19 APR 2024 - 23 APR 2024  26 APR 2024 - 24 APR 2024  26 CB  MR HA CHENG [DIR/CEG]  100  79,272  6,749  19 APR 2024 - 23 APR 2024  27 APR 2024 - 23 APR 2024  28 APR 2024 - 23 APR 2024  29 APR 2024 - 23 APR 2024  29 APR 2024 - 23 APR 2024  20 APR 2024 - 24 APR 2024  20 APR 2024 -				-	- 1							54.098 54.263
23 APR 2024 - 23 APR 2024 COLAP  MR LEE YEL (MISSH)  177 4.53.66 13.938  13.93		-		-						1		53.845
24 APR 2024 - 26 APR 2024   GCAP   MILE YELLONG [SSH]   177   4,798   13,002     24 APR 2024 - 26 APR 2024   GCB   MFH IA CHENG [SSH]   100   79,272   6,741     24 APR 2024 - 26 APR 2024   GCB   MFH IA CHENG [SSH]   100   79,272   6,749     25 APR 2024 - 26 APR 2024   GCB   MFH IA CHENG [SSH]   200   79,172   6,741     26 APR 2024 - 26 APR 2024   GCB   MFH IA CHENG [SSH]   200   79,172   6,741     26 APR 2024 - 26 APR 2024   GCB   MFH IA CHENG [SSH]   200   79,172   6,741     27 APR 2024 - 26 APR 2024   GCB   MFH IA CHENG [SSH]   200   79,172   6,741     28 APR 2024 - 26 APR 2024   GCB   MFH IA CHENG [SSH]   200   79,172   6,741     29 APR 2024 - 26 APR 2024   HH   EMPLOYEES PROVIDENT FUND BOAND [SSH]   4.29   97,2615     20 APR 2024 - 19 APR 2024   HH   EMPLOYEES PROVIDENT FUND BOAND [SSH]   4.29   97,2615     20 APR 2024 - 19 APR 2024   HH   EMPLOYEES PROVIDENT FUND BOAND [SSH]   4.29   97,2615     20 APR 2024 - 19 APR 2024   HH   EMPLOYEES PROVIDENT FUND BOAND [SSH]   4.29   97,2615     20 APR 2024 - 19 APR 2024   HH   EMPLOYEES PROVIDENT FUND BOAND [SSH]   4.29   97,2615     20 APR 2024 - 19 APR 2024   HH   EMPLOYEES PROVIDENT FUND BOAND [SSH]   4.29   97,2615     20 APR 2024 - 19 APR 2024   HH   EMPLOYEES PROVIDENT FUND BOAND [SSH]   4.29   97,2615     20 APR 2024 - 19 APR 2024   HH   EMPLOYEES PROVIDENT FUND BOAND [SSH]   4.29   97,2615     20 APR 2024 - 19 APR 2024   HH   EMPLOYEES PROVIDENT FUND BOAND [SSH]   4.29   97,2615     20 APR 2024 - 19 APR 2024   HH   EMPLOYEES PROVIDENT FUND BOAND [SSH]   4.29   97,2615     20 APR 2024 - 19 APR 2024   HH   EMPLOYEES PROVIDENT FUND BOAND [SSH]   4.29   97,2615     20 APR 2024 - 19 APR 2024   HH   EMPLOYEES PROVIDENT FUND BOAND [SSH]   4.29   97,2615     20 APR 2024 - 19 APR 2024   HH   EMPLOYEES PROVIDENT FUND BOAND [SSH]   4.29   97,2615     20 APR 2024 - 19 APR 2024   HH   EMPLOYEES PROVIDENT FUND BOAND [SSH]   4.29   97,2615     20 APR 2024 - 19 APR 2024   HH   EMPLOYEES PROVIDENT FUND BOAND [SSH]   4.29   4.29     20 APR 2024 - 19 APR 2024   HM   EMPLOYEE									EMPLOYEES PROVIDENT FUND BOARD ("EPF BOARD")			11.594
24 APR 2024 - 26 APR 2024   CGB   MRH ALCHEN (DIRCEC)   100   79.272   C.749   2.3 APR 2024   SHI   EMPLOYEES PROVIDENT FUND BOARD (SHI]   .1.992   0.65,966   1.9 APR 2024 - 23 APR 2024   CGB   MR HIA CHENG (SHI]   .1.992   0.65,966   1.9 APR 2024 - 22 APR 2024   CGB   MR HIA CHENG (SHI]   .1.992   0.65,966   1.9 APR 2024 - 22 APR 2024   CGB   MR HIA CHENG (SHI]   .1.992   0.65,966   1.9 APR 2024 - 22 APR 2024   CGB   MR HIA CHENG (SHI]   .1.992   0.65,966   1.9 APR 2024 - 22 APR 2024   CGB   MR HIA CHENG (SHI]   .1.992   0.65,966   1.9 APR 2024 - 22 APR 2024   CGB   MR HIA CHENG (SHI]   .1.992   0.65,966   1.9 APR 2024   CGB   MR HIA CHENG (SHI]   .1.992   0.65,966   0.65,021   0.1 APR 2024   CGB   MR HIA CHENG (SHI)   .1.992   0.65,966   0.65,021   0.1 APR 2024   CGB   MR HIA CHENG (SHI)   .	23 APR 2024 - 23 APR 2024	GCAP	MR LEE YEE LONG [SSH]	177	42,938	13.202	19 APR 2024 10 APR 2024	IGPPEIT		-685	240040	6.02
19 APR 2024 - 23 APR 2024   G.B. MR HIA CHENG [DIR/CEO]   280   79,172   6.741   22 APR 2024   181H   25 APR 2024							19 AFR 2024 - 19 AFR 2024	IGBREII		-003	249048	6.93
19 APR 2024 - 19 APR 2024   GOB   MR HIA CHENG [SSH]   280   79.172   6.741   19 APR 2024   19 APR 2024   19 HH   EMPLOYEES PROVIDENT FUND BOARD [SSH]   429   973.245   1												10.968
24 APR 2024 - 19 APR 2024   GREPY   KUMPULAN WANG PERSARAAN (DIPERBADANKAN)   130   67,213   7,492   18 APR 2024 - 19 APR 2024   GREENYB   GREENYB   GREENYB   GREENYB   MR THAM FOLOK ISING ISING   12,000   232,409   42,365   19 APR 2024 - 19 APR 2024   GREENYB   MR THAM FOLOK ISING ISING   12,000   232,409   42,365   19 APR 2024 - 19 APR 2024   GREENYB   MR THAM FOLOK ISING ISING   12,000   232,409   42,365   19 APR 2024 - 19 APR 2024   GREENYB   MR THAM FOLOK ISING ISING   12,000   232,409   42,365   19 APR 2024 - 19 APR 2024   GREENYB   MR THAM FOLOK ISING ISING   12,000   235,694   47,383   19 APR 2024 - 19 APR 2024   GREENYB   MR THAM FOLOK ISING ISING   12,000   256,949   47,383   19 APR 2024 - 19 APR 2024   GREENYB   MR THAM FOLOK ISING ISING   12,000   256,949   47,383   19 APR 2024 - 19 APR 2024   GREENYB   MR THAM FOLOK ISING ISING   12,000   256,949   47,383   19 APR 2024 - 19 APR 2024   GREENYB   MR THAM FOLOK ISING ISING   12,000   231,588   578,26   19 APR 2024 - 19 APR 2024   HARNLEN   LINI ENTERFRISE SIN BID ISING   12,000   231,588   578,26   19 APR 2024 - 19 APR 2024   HARNLEN   LINI ENTERFRISE SIN BID ISING   1,7500   292,534   51 902   22 APR 2024 - 22 APR 2024   HARNLEN   MR LOW KOK YAOW [DISVICEO]   7,500   292,534   51 902   22 APR 2024 - 22 APR 2024   HARNLEN   MR LOW KOK YAOW [DISVICEO]   7,500   293,534   51 902   22 APR 2024 - 22 APR 2024   HARNLEN   MR LOW KOK YAOW [DISVICEO]   7,500   293,534   51 902   22 APR 2024 - 22 APR 2024   HARNLEN   MR LOW KOK YAOW [DISVICEO]   7,500   293,534   51 902   22 APR 2024 - 22 APR 2024   HARNLEN   MR LOW KOK YAOW [DISVICEO]   7,500   293,534   51 902   22 APR 2024 - 22 APR 2024   HARNLEN   MR LOW KOK YAOW [DISVICEO]   7,500   293,534   51 902   22 APR 2024 - 22 APR 2024   HARNLEN   MR LOW KOK YAOW [DISVICEO]   7,500   293,534   51 902   22 APR 2024 - 22 APR 2024   HARNLEN   MR LOW KOK YAOW [DISVICEO]   7,500   293,534   51 902   22 APR 2024 - 22 APR 2024   HARNLEN   MR LOW KOK YAOW [DISVICEO]   7,500   293,534   51 902   22 APR 2024 - 22 APR 2024										1		10.991
SISH    SPANE   SPAN											-	11.051
19 APR 2024 - 19 APR 2024   GREENYB   GREENYB   GREENYB   GREENYB   GREENYB   GREENYB   HT-HAM FLOOL SING   12,000   229,432   42,388   23 APR 2024 - 19 APR 2024   GREENYB   MR TH-AM HCHONG SING   12,000   232,409   42,856   19 APR 2024 - 19 APR 2024   GREENYB   MR TH-AM FLOOL OCHOON   DIR/CEO    12,000   232,409   42,856   19 APR 2024 - 19 APR 2024   GREENYB   MR TH-AM FLOOL OCHOON   DIR/CEO    12,000   256,949   47,383   19 APR 2024 - 19 APR 2024   GREENYB   MR TH-AM FLOOL OCHOON   DIR/CEO    12,000   315,888   57,826   19 APR 2024 - 19 APR 2024   GREENYB   MR TH-AM FLOOL OCHOON   DIR/CEO    12,000   315,888   57,826   19 APR 2024 - 19 APR 2024   GREENYB   MR TH-AM FLOOL OCHOON   DIR/CEO    12,000   315,888   57,826   19 APR 2024 - 19 APR 2024   GREENYB   MR TH-AM FLOOL OCHOON   DIR/CEO    12,000   315,888   57,826   19 APR 2024 - 19 APR 2024   GREENYB   MR TH-AM FLOOL OCHOON   SINH    12,000   315,888   57,826   19 APR 2024 - 19 APR 2024   DIR/CEO    12,000   315,888   57,826   19 APR 2024 - 19 APR 2024   DIR/CEO    12,000   315,888   57,826   19 APR 2024 - 19 APR 2024   DIR/CEO    12,000   315,888   57,826   19 APR 2024 - 19 APR 2024   DIR/CEO    12,000   315,888   57,826   19 APR 2024 - 19 APR 2024   DIR/CEO    12,000   315,888   57,826   19 APR 2024 - 19 APR 2024   DIR/CEO    12,000   315,888   51,902   22 APR 2024   DIR/CEO    12,000   292,534   51,902   22 APR 2024   DIR/CEO			[SSH]									11.044
19 APR 2024 - 19 APR 2024   GREENYB   MR THAM CHONG SING [SSH]   -12,000   232,409   42,912   23 APR 2024 - 23 APR 2024   LIM   EMPLOYEES PROVIDENT FUND BOARD [SSH]   -18,500   604,327   19 APR 2024 - 19 APR 2024   GREENYB   MR THAM FOO CHOON [DIR/CEO]   -12,000   256,949   47,383   19 APR 2024 - 19 APR 2024   GREENYB   MR THAM FOO CHOON [DIR/CEO]   -12,000   256,949   47,383   19 APR 2024 - 19 APR 2024   GREENYB   MR THAM FOO CHOON [DIR/CEO]   -12,000   236,949   47,383   19 APR 2024 - 19 APR 2024   GREENYB   MR THAM FOO KEONG [DIR/CEO]   -12,000   313,588   57,826   19 APR 2024 - 19 APR 2024   GREENYB   MR THAM FOO KEONG [SSH]   -1,200   313,588   57,826   19 APR 2024 - 19 APR 2024   HARNLEN   MR LOW KOK YAOW [DIR/CEO]   -7,500   292,534   51,902   22 APR 2024   HARNLEN   MR LOW KOK YAOW [SSH]   -7,500   293,529   52,079   22 APR 2024 - 22 APR 2024   HARNLEN   MR LOW KOK YAOW [SSH]   -7,500   293,529   52,079   22 APR 2024 - 22 APR 2024   HARNLEN   MR LOW KOK YAOW [SSH]   -7,500   280,467   49,761   22 APR 2024 - 19 APR 2024   HARNLEN   MR LOW KOK YAOW [SSH]   -7,500   280,467   49,761   22 APR 2024 - 19 APR 2024   HARNLEN   MR LOW KOK YAOW [SSH]   -7,500   280,467   49,761   23 APR 2024 - 19 APR 2024   HARNLEN   MR LOW KOK YAOW [SSH]   -7,500   280,467   49,761   23 APR 2024 - 19 APR 2024   HARNLEN   MR LOW KUEK KONG [DIR/CEO]   -7,500   280,467   49,761   23 APR 2024 - 19 APR 2024   HARNLEN   MR LOW KUEK KONG [DIR/CEO]   -7,500   280,467   49,761   23 APR 2024 - 19 APR 2024   HARNLEN   MR LOW KUEK KONG [DIR/CEO]   -7,500   280,467   49,761   23 APR 2024 - 19 APR 2024   HARNLEN   MR LOW KUEK KONG [DIR/CEO]   -7,500   280,467   49,761   23 APR 2024 - 19 APR 2024   HARNLEN   MR LOW KUEK KONG [DIR/CEO]   -7,500   280,467   49,761   23 APR 2024 - 19 APR 2024   HARNLEN   MR LOW KUEK KONG [DIR/CEO]   -7,500   280,467   49,761   23 APR 2024 - 19 APR 2024   HARNLEN   MR LOW KUEK KONG [DIR/CEO]   -7,500   280,467   49,761   23 APR 2024 - 19 APR 2024   HARNLEN   MR LOW KUEK KONG [DIR/CEO]   -7,500   280,467   49,761					- 1				KUMPULAN WANG PERSARAAN (DIPERBADANKAN)		-	9.864
19 APR 2024 - 19 APR 2024   GREENYB   MR THAM FAU SIN [SSH]   -12,000   232,409   42.856   22 APR 2024 - 22 APR 2024   GREENYB   MR THAM FOO CHOON [DIR/CEO]   -12,000   256,949   47.383   23 APR 2024 - 23 APR 2024   GREENYB   MR THAM FOO CHOON [DIR/CEO]   -12,000   256,949   47.383   19 APR 2024 - 19 APR 2024   GREENYB   MR THAM FOO KEONG [DIR/CEO]   -12,000   313,588   57.826   19 APR 2024 - 19 APR 2024   GREENYB   MR THAM FOO KEONG [DIR/CEO]   -12,000   313,588   57.826   18 APR 2024 - 19 APR 2024   GREENYB   MR THAM FOO KEONG [DIR/CEO]   -12,000   313,588   57.826   18 APR 2024 - 18 APR 2024   LIM   EMPLOYEES PROVIDENT FUND BOARD [SSH]   796   606,123   18 APR 2024 - 18 APR 2024   LIM   EMPLOYEES PROVIDENT FUND BOARD [SSH]   1,702   605,327   17 APR 2024 - 17 APR 2024   LIM   EMPLOYEES PROVIDENT FUND BOARD [SSH]   1,702   605,327   17 APR 2024 - 17 APR 2024   LIM   EMPLOYEES PROVIDENT FUND BOARD [SSH]   1,702   605,327   17 APR 2024 - 17 APR 2024 - 18 APR 2024   LIM   EMPLOYEES PROVIDENT FUND BOARD [SSH]   1,702   605,327   17 APR 2024 - 17 APR 2024 - 18 APR 2024   LIM   EMPLOYEES PROVIDENT FUND BOARD [SSH]   1,702   605,327   17 APR 2024 - 17 APR 2024 - 18 APR 2024   LIM   EMPLOYEES PROVIDENT FUND BOARD [SSH]   1,702   605,327   17 APR 2024 - 18 APR 2024   LIM   EMPLOYEES PROVIDENT FUND BOARD [SSH]   1,702   605,327   17 APR 2024 - 18 APR 2024   LIM   EMPLOYEES PROVIDENT FUND BOARD [SSH]   1,702   605,327   17 APR 2024 - 18 APR 2024   LIM   EMPLOYEES PROVIDENT FUND BOARD [SSH]   1,702   605,327   17 APR 2024 - 18 APR 2024   LIM   EMPLOYEES PROVIDENT FUND BOARD [SSH]   1,702   605,327   17 APR 2024   LIM   EMPLOYEES PROVIDENT FUND BOARD [SSH]   1,702   605,327   17 APR 2024   LIM   EMPLOYEES PROVIDENT FUND BOARD [SSH]   1,702   605,327   17 APR 2024   LIM   EMPLOYEES PROVIDENT FUND BOARD [SSH]   1,702   605,327   17 APR 2024   LIM   EMPLOYEES PROVIDENT FUND BOARD [SSH]   1,702   605,327   17 APR 2024   LIM   EMPLOYEES PROVIDENT FUND BOARD [SSH]   1,702   360,825   19 APR 2024 - 19 APR 2024   INARI   EMPLOYEE								1.154	[SSH]	1 050	604207	17.000
19 APR 2024 - 19 APR 2024   GREENYB   MR THAM FOO CHOON [DIR/CEO]   -12,000   256,949   47.383   19 APR 2024 - 19 APR 2024   GREENYB   MR THAM FOO CHOON [SSH]   -12,000   313,588   57.826   19 APR 2024 - 19 APR 2024   GREENYB   MR THAM FOO KEONG [DIR/CEO]   -12,000   313,588   57.826   19 APR 2024 - 19 APR 2024   GREENYB   MR THAM FOO KEONG [SSH]   -12,000   313,588   57.826   19 APR 2024 - 19 APR 2024   HARNLEN   LNH ENTERPRISE SDN. BHD. [SSH]   -7,500   313,588   57.826   18 APR 2024 - 22 APR 2024   HARNLEN   MR LOW KOK YAOW [SSH]   -7,500   292,534   51.902   22 APR 2024 - 22 APR 2024   HARNLEN   MR LOW KOK YAOW [SSH]   -7,500   293,529   52.079   12 APR 2024 - 22 APR 2024   HARNLEN   MR LOW KOK YAOW [SSH]   -7,500   280,677   49.806   22 APR 2024 - 22 APR 2024   HARNLEN   MR LOW KUEK KONG [DIR/CEO]   -7,500   280,677   49.761   22 APR 2024 - 22 APR 2024   HARNLEN   MR LOW KUEK KONG [DIR/CEO]   -7,500   280,677   49.761   22 APR 2024 - 22 APR 2024   HARNLEN   MR LOW KUEK KONG [DIR/CEO]   -7,500   280,677   49.761   22 APR 2024 - 22 APR 2024   HARNLEN   MR LOW KUEK KONG [DIR/CEO]   -7,500   280,677   49.761   22 APR 2024 - 22 APR 2024   HARNLEN   MR LOW KUEK KONG [DIR/CEO]   -7,500   280,677   49.761   23 APR 2024 - 22 APR 2024   HARNLEN   MR LOW KUEK KONG [DIR/CEO]   -7,500   280,677   49.761   23 APR 2024 - 22 APR 2024   HARNLEN   MR LOW KWEK LEE [DIR/CEO]   -7,500   280,677   49.761   23 APR 2024 - 22 APR 2024   HARNLEN   MR LOW KWEK LEE [DIR/CEO]   -7,500   280,677   49.761   23 APR 2024 - 22 APR 2024   HARNLEN   MR LOW KWEK LEE [DIR/CEO]   -7,500   280,677   49.761   23 APR 2024 - 22 APR 2024   HARNLEN   MR LOW KWEK LEE [DIR/CEO]   -7,500   280,677   49.761   23 APR 2024 - 22 APR 2024   HARNLEN   MR LOW KWEK LEE [DIR/CEO]   -7,500   280,677   49.761   23 APR 2024 - 22 APR 2024   HARNLEN   MR LOW KWEK LEE [DIR/CEO]   -7,500   280,677   49.761   23 APR 2024 - 22 APR 2024   HARNLEN   MR LOW KWEK LEE [DIR/CEO]   -7,500   280,677   49.761   23 APR 2024 - 23 APR 2024   HARNLEN   MR LOW KWEK LEE [DIR/CEO]   -7,												17.236 17.286
19 APR 2024 - 19 APR 2024   GREENYB   MR THAM FOO CHOON [SSH]   -12,000   256,949   47.383   19 APR 2024 - 19 APR 2024   GREENYB   MR THAM FOO KEONG [DIR/CEO]   -12,000   313,588   57.826   19 APR 2024 - 22 APR 2024   GREENYB   MR THAM FOO KEONG [SSH]   -12,000   313,588   57.826   18 APR 2024 - 22 APR 2024   HARNLEN   LINI ENTERPRISE SDN. BHD. [SSH]   -7,500   137,692   24.43   22 APR 2024 - 22 APR 2024   HARNLEN   MR LOW KOK YAOW [OIR/CEO]   -7,500   292,534   51.902   22 APR 2024 - 22 APR 2024   HARNLEN   MR LOW KOK YAOW [SSH]   -7,500   293,529   52.079   22 APR 2024 - 22 APR 2024   HARNLEN   MR LOW KUECK SHIN [DIR/CEO]   -7,500   280,477   49.806   22 APR 2024 - 22 APR 2024   HARNLEN   MR LOW KUECK SHIN [SSH]   -7,500   280,467   49.761   22 APR 2024 - 22 APR 2024   HARNLEN   MR LOW KUEK KONG [SSH]   -7,500   280,677   49.761   22 APR 2024 - 22 APR 2024   HARNLEN   MR LOW KUEK KONG [SSH]   -7,500   280,677   49.761   22 APR 2024 - 22 APR 2024   HARNLEN   MR LOW KUEK KONG [SSH]   -7,500   280,677   49.761   22 APR 2024 - 22 APR 2024   HARNLEN   MR LOW KUEK KONG [SSH]   -7,500   280,677   49.761   22 APR 2024 - 22 APR 2024   HARNLEN   MR LOW KUEK KONG [SSH]   -7,500   280,677   49.761   22 APR 2024 - 22 APR 2024   HARNLEN   MR LOW KUEK KONG [SSH]   -7,500   280,677   49.761   22 APR 2024 - 22 APR 2024   HARNLEN   MR LOW KUEK KONG [SSH]   -7,500   280,677   49.761   22 APR 2024 - 22 APR 2024   HARNLEN   MR LOW KUEK KONG [SSH]   -7,500   280,677   49.761   22 APR 2024 - 22 APR 2024   HARNLEN   MR LOW KUEK KONG [SSH]   -7,500   280,677   49.761   22 APR 2024 - 22 APR 2024   HARNLEN   MR LOW KUEK KONG [SSH]   -7,500   280,677   49.761   22 APR 2024 - 22 APR 2024   HARNLEN   MR LOW KUEK KONG [SSH]   -7,500   280,677   49.761   22 APR 2024 - 22 APR 2024   HARNLEN   MR LOW KUEK KONG [SSH]   -7,500   280,677   49.761   22 APR 2024 - 22 APR 2024   HARNLEN   MR LOW KUEK KONG [SSH]   -7,500   280,677   49.761   22 APR 2024 - 22 APR 2024   HARNLEN   MR LOW KUEK KONG [SSH]   -7,500   280,677   49.761   22 APR 2024 - 22												9.883
19 APR 2024 - 19 APR 2024   GREENYB   MR THAM FOO KEONG [DIR/CEO]   -12,000   313,588   57,826   19 APR 2024 - 22 APR 2024   HARNLEN   LNH ENTERPRISE SDN. BHD. [SSH]   -7,500   137,692   24.43   22 APR 2024 - 22 APR 2024   HARNLEN   MR LOW KOK YAOW [DIR/CEO]   -7,500   292,534   51.902   22 APR 2024 - 22 APR 2024   HARNLEN   MR LOW KOK YAOW [SSH]   -7,500   293,529   52.079   22 APR 2024 - 22 APR 2024   HARNLEN   MR LOW KOK YONG [SSH]   -7,500   293,529   52.079   22 APR 2024 - 22 APR 2024   HARNLEN   MR LOW KOK YONG [SSH]   -7,500   280,467   49,761   22 APR 2024 - 22 APR 2024   HARNLEN   MR LOW KOK KOK KOK [DIR/CEO]   -7,500   280,677   49,798   22 APR 2024 - 22 APR 2024   HARNLEN   MR LOW KOK KOK KOK [SSH]   -7,500   280,677   49,798   22 APR 2024 - 22 APR 2024   HARNLEN   MR LOW KOK KOK KOK [SSH]   -7,500   280,677   49,798   22 APR 2024 - 22 APR 2024   HARNLEN   MR LOW KOK KOK KOK [SSH]   -7,500   280,677   49,798   22 APR 2024 - 22 APR 2024   HARNLEN   MR LOW KOK KOK KOK [SSH]   -7,500   280,677   49,798   22 APR 2024 - 22 APR 2024   HARNLEN   MR LOW KOK KOK KOK [SSH]   -7,500   280,677   49,798   22 APR 2024 - 22 APR 2024   HARNLEN   MR LOW KOK KOK KOK [SSH]   -7,500   280,677   49,798   22 APR 2024 - 22 APR 2024   HARNLEN   MR LOW KOK KOK KOK [SSH]   -7,500   280,677   49,798   22 APR 2024 - 22 APR 2024   HARNLEN   MR LOW KOK KOK KOK [SSH]   -7,500   280,677   49,798   22 APR 2024 - 22 APR 2024   HARNLEN   MR LOW KOK KOK KOK [SSH]   -7,500   280,677   49,798   22 APR 2024 - 22 APR 2024   HARNLEN   MR LOW KOK KOK KOK [SSH]   -7,500   280,677   49,798   22 APR 2024 - 22 APR 2024   HARNLEN   MR LOW KOK KOK ELEE [SSH]   -7,500   280,677   49,798   22 APR 2024 - 22 APR 2024   HARNLEN   MR LOW KOK KOK ELEE [SSH]   -7,500   280,677   49,798   22 APR 2024 - 22 APR 2024   HARNLEN   MR LOW KOK KOK ELEE [SSH]   -7,500   280,677   49,798   22 APR 2024 - 22 APR 2024   HARNLEN   MR LOW KOK KOK ELEE [SSH]   -7,500   280,677   49,798   22 APR 2024 - 22 APR 2024   HARNLEN   MR LOW KOK KOK ELEE [SSH]   -7,500   280,677	19 APR 2024 - 19 APR 2024	GREENYB		-12,000		47.383			[SSH]			
19 APR 2024 - 19 APR 2024   GREENYB MR HAM FOOK BONG [SSH]   -12,000   313,888   57,826     22 APR 2024 - 22 APR 2024   HARNLEN   LMH ENTERPRISE SDN. BHD. [SSH]   -7,500   137,692   24.43     22 APR 2024 - 22 APR 2024   HARNLEN   MR LOW KOK YAOW [DIR/CEO]   -7,500   292,534   51,902     22 APR 2024 - 22 APR 2024   HARNLEN   MR LOW KOK YAOW [SSH]   -7,500   293,529   52,079     22 APR 2024 - 22 APR 2024   HARNLEN   MR LOW KUECK SHIN [DIR/CEO]   -7,500   280,477   49,806     22 APR 2024 - 22 APR 2024   HARNLEN   MR LOW KUECK SHIN [DIR/CEO]   -7,500   280,477   49,761     22 APR 2024 - 22 APR 2024   HARNLEN   MR LOW KUEK KONG [SSH]   -7,500   280,777   49,761     22 APR 2024 - 22 APR 2024   HARNLEN   MR LOW KUEK KONG [SSH]   -7,500   280,777   49,761     22 APR 2024 - 22 APR 2024   HARNLEN   MR LOW KUEK KONG [SSH]   -7,500   280,777   49,761     22 APR 2024 - 22 APR 2024   HARNLEN   MR LOW KUEK KONG [SSH]   -7,500   280,777   49,761     22 APR 2024 - 22 APR 2024   HARNLEN   MR LOW KUEK KONG [SSH]   -7,500   280,777   49,761     22 APR 2024 - 22 APR 2024   HARNLEN   MR LOW KUEK KONG [SSH]   -7,500   280,777   49,761     22 APR 2024 - 22 APR 2024   HARNLEN   MR LOW KUEK KONG [SSH]   -7,500   280,777   49,761     22 APR 2024 - 22 APR 2024   HARNLEN   MR LOW KUEK KONG [SSH]   -7,500   280,777   49,761     22 APR 2024 - 22 APR 2024   HARNLEN   MR LOW KUEK KONG [SSH]   -7,500   280,777   49,761     22 APR 2024 - 22 APR 2024   HARNLEN   MR LOW KUEK KUE [SIN]   -7,500   280,677   49,761     22 APR 2024 - 22 APR 2024   HARNLEN   MR LOW KUEK KUE [SIN]   -7,500   280,677   49,761     22 APR 2024 - 22 APR 2024   HARNLEN   MR LOW KUEK KUE [SIN]   -7,500   280,677   49,761     23 APR 2024 - 22 APR 2024   INARI   EMPLOYEES PROVIDENT FUND BOARD [SSH]   1,274   603,625   1   74 AR 2024 - 17 APR 2024   INARI   EMPLOYEES PROVIDENT FUND BOARD [SSH]   1,274   603,625   1   74 AR 2024 - 17 APR 2024   INARI   EMPLOYEES PROVIDENT FUND BOARD [SSH]   1,274   603,625   1   74 AR 2024 - 17 APR 2024   INARI   EMPLOYEES PROVIDENT FUND BOARD	19 APR 2024 - 19 APR 2024	GREENYB	MR THAM FOO KEONG [DIR/CEO]	-12,000	313,588	57.826				1		17.287
22 APR 2024 - 22 APR 2024   HARNLEN   LNH ENTERPRISE SDN. BHD. [SSH]   7,500   137,692   24.43   23 APR 2024 - 22 APR 2024   HARNLEN   MR LOW KOK YAOW [DIR/CEO]   7,500   292,534   51.902   22 APR 2024 - 22 APR 2024   HARNLEN   MR LOW KOK YAOW [SSH]   7,500   293,529   52.079   22 APR 2024 - 22 APR 2024   HARNLEN   MR LOW KUECK SHIN [DIR/CEO]   7,500   280,847   49.829   22 APR 2024 - 22 APR 2024   HARNLEN   MR LOW KUECK SHIN [SSH]   7,500   280,467   49.761   22 APR 2024 - 22 APR 2024   HARNLEN   MR LOW KUEK KONG [SSH]   7,500   280,677   49.761   22 APR 2024 - 22 APR 2024   HARNLEN   MR LOW KUEK KONG [SSH]   7,500   280,677   49.761   22 APR 2024 - 22 APR 2024   HARNLEN   MR LOW KUEK KONG [SSH]   7,500   280,677   49.761   22 APR 2024 - 22 APR 2024   HARNLEN   MR LOW KWEK LEE [SIH]   7,500   280,677   49.798   22 APR 2024 - 22 APR 2024   HARNLEN   MR LOW KWEK LEE [SIH]   7,500   280,677   49.798   22 APR 2024 - 22 APR 2024   HARNLEN   MR LOW KWEK LEE [SIH]   7,500   280,677   49.798   22 APR 2024 - 22 APR 2024   HARNLEN   MR LOW KWEK LEE [SIH]   7,500   280,677   49.798   22 APR 2024 - 22 APR 2024   HARNLEN   MR LOW KWEK LEE [SIH]   7,500   280,677   49.798   22 APR 2024 - 22 APR 2024   HARNLEN   MR LOW KWEK LEE [SIH]   7,500   280,677   49.798   22 APR 2024 - 22 APR 2024   HARNLEN   MR LOW KWEK LEE [SIH]   7,500   280,677   49.798   22 APR 2024 - 22 APR 2024   HARNLEN   MR LOW KWEK LEE [SIH]   7,500   280,677   49.798   22 APR 2024 - 22 APR 2024   HARNLEN   MR LOW KWEK LEE [SIH]   7,500   280,677   49.798   22 APR 2024 - 23 APR 2024 - 23 APR 2024   HARNLEN   MR LOW KWEK LEE [SIH]   7,500   280,677   49.798   22 APR 2024 - 23 APR 2024   HARNLEN   MR LOW KWEK LEE [SIH]   7,500   280,677   49.798   22 APR 2024 - 23 APR 2024   HARNLEN   MR LOW KWEK LEE [SIH]   7,500   280,677   49.798   22 APR 2024 - 23 APR 2024   HARNLEN   MR LOW KWEK LEE [SIH]   7,500   280,677   49.798   22 APR 2024 - 23 APR 2024   HARNLEN   MR LOW KWEK LEE [SIH]   7,500   280,677   49.798   22 APR 2024 - 23 APR 2024 - 23 APR 2024   HARNLEN				· ·								17.265 17.216
22 APR 2024 - 22 APR 2024 HARNLEN MR LOW KOK YAOW [DIR/CEO] -7,500 292,534 51.902 22 APR 2024 - 22 APR 2024 HARNLEN MR LOW KOK YAOW [SSH] -7,500 293,529 52.079 22 APR 2024 - 22 APR 2024 HARNLEN MR LOW KUECK SHIN [DIR/CEO] -7,500 280,847 49.829 22 APR 2024 - 22 APR 2024 HARNLEN MR LOW KUECK SHIN [SSH] -7,500 280,717 49.806 22 APR 2024 - 22 APR 2024 HARNLEN MR LOW KUECK KONG [DIR/CEO] -7,500 280,467 49.761 22 APR 2024 - 22 APR 2024 HARNLEN MR LOW KUEK KONG [SSH] -7,500 280,677 49.761 22 APR 2024 - 22 APR 2024 HARNLEN MR LOW KUECK KONG [SSH] -7,500 280,677 49.761 22 APR 2024 - 22 APR 2024 HARNLEN MR LOW KUECK KONG [SSH] -7,500 280,677 49.761 22 APR 2024 - 22 APR 2024 HARNLEN MR LOW KUECK KONG [SSH] -7,500 280,677 49.761 22 APR 2024 - 22 APR 2024 HARNLEN MR LOW KUEK KONG [SSH] -7,500 280,677 49.798 22 APR 2024 - 22 APR 2024 HARNLEN MR LOW KWEK LEE [SIH] -7,500 280,677 49.798 22 APR 2024 - 22 APR 2024 HARNLEN MR LOW KWEK LEE [SSH] -7,500 280,677 49.798 22 APR 2024 - 22 APR 2024 HARNLEN MR LOW KWEK LEE [SSH] -7,500 280,677 49.798 22 APR 2024 - 22 APR 2024 HARNLEN MR LOW KWEK LEE [SSH] -7,500 280,677 49.798 22 APR 2024 - 22 APR 2024 HARNLEN MR LOW KWEK LEE [SSH] -7,500 280,677 49.798 22 APR 2024 - 22 APR 2024 HARNLEN MR LOW KWEK LEE [SSH] -7,500 280,677 49.798 22 APR 2024 - 22 APR 2024 HARNLEN MR LOW KWEK LEE [SSH] -7,500 280,677 49.798 22 APR 2024 - 22 APR 2024 HARNLEN MR LOW KWEK LEE [SSH] -7,500 280,677 49.798 22 APR 2024 - 22 APR 2024 HARNLEN MR LOW KWEK LEE [SSH] -7,500 280,677 49.798 22 APR 2024 - 22 APR 2024   101CORP EMPLOYEES PROVIDENT FUND BOARD [SSH]   1,495 741,630 1 24 APR 2024 - 22 APR 2024   101CORP EMPLOYEES PROVIDENT FUND BOARD [SSH]   1,495 741,630 1 25 APR 2024 - 22 APR 2024   101CORP EMPLOYEES PROVIDENT FUND BOARD [SSH]   1,495 741,630 1 26 APR 2024 - 22 APR 2024   101CORP EMPLOYEES PROVIDENT FUND BOARD [SSH]   1,495 741,630 1 27 APR 2024 - 22 APR 2024 - 22 APR 2024 - 23 APR 2024   101CORP EMPLOYEES PROVIDENT FUND BOARD [SSH]   1,495 741,630 1 27 APR 2024 - 22 APR 2024 - 22 APR 2024 - 23 APR 2024												9.653
22 APR 2024 - 22 APR 2024   HARNLEN   MR LOW KUECK SHIN [DIR/CEO]   -7,500   280,847   49.829   18 APR 2024 - 19 APR 2024 - 19 APR 2024   INARI   EMPLOYEES PROVIDENT FUND BOARD [SSH]   357   358,833   9												9.6
22 APR 2024 - 22 APR 2024   HARNLEN   MR LOW KUECK SHIN [DIR/CEO]   .7,500   .280,847   49.829   .22 APR 2024 - 22 APR 2024   HARNLEN   MR LOW KUECK SHIN [SSH]   .7,500   .280,717   .49.806   .22 APR 2024 - 22 APR 2024   HARNLEN   MR LOW KUECK KONG [DIR/CEO]   .7,500   .280,717   .49.806   .22 APR 2024 - 22 APR 2024   HARNLEN   MR LOW KUEK KONG [DIR/CEO]   .7,500   .280,717   .49.761   .23 APR 2024 - 22 APR 2024   HARNLEN   MR LOW KUEK KONG [SSH]   .7,500   .280,717   .49.761   .23 APR 2024 - 22 APR 2024   .40.800   .20.800   .20.800   .7,500   .280,677   .49.798   .22 APR 2024 - 22 APR 2024   .40.800   .40.8				· ·			19 APR 2024 - 19 APR 2024	INARI	EMPLOYEES PROVIDENT FUND BOARD [SSH]	357	358,833	9.548
22 APR 2024 - 22 APR 2024   HARNLEN   MR LOW KUEK KONG [DIR/CEO]   -7,500   280,717   49.806   19 APR 2024 - 19 APR 2024   INARI   KUMPULAN WANG PERSARAAN (DIPERBADANKAN)   -16   353,209   9				· ·				INARI	EMPLOYEES PROVIDENT FUND BOARD [SSH]	-		9.538
22 APR 2024 - 22 APR 2024   HARNLEN   MR LOW KUEK KONG [DIR/CEO] -7,500   280,467   49.761   23 APR 2024 - 23 APR 2024   INSAS   DATO' WONG GIAN KUI [DIR/CEO] -100   733   0   0   0   0   0   0   0   0   0	22 APR 2024 - 22 APR 2024	HARNLEN					19 APR 2024 - 19 APR 2024	INARI		-16	353,209	9.398
22 APR 2024 - 22 APR 2024 HARNLEN MR LOW KWEK LEE [DIR/CEO] -7,500 280,677 49.798 22 APR 2024 - 22 APR 2024 - 22 APR 2024 HARNLEN MR LOW KWEK LEE [SH] -7,500 280,677 49.798 19. APR 2024 - 19. APR 2024	22 APR 2024 - 22 APR 2024	HARNLEN	MR LOW KUEK KONG [DIR/CEO]	-7,500	280,467	49.761	23 APR 2024 - 23 APR 2024	INSAS		-100	733	0.55
22 APR 2024 - 12 APR 2024 HARNLEN MR LOW KWEK LEE [SSH] -7,500 280,677 49.798 19 APR 2024 - 19 APR 2024 - 19 APR 2024 - 10 ICORP EMPLOYEES PROVIDENT FUND BOARD [SSH] 1,000 740,134 1							23 APR 2024 - 23 APR 2024	IOICORP	EMPLOYEES PROVIDENT FUND BOARD [SSH]	3,000	744,630	12.003
O ADDROSA O ADDROSA HANKEN AND ON PROPERTY OF THE PROPERTY OF							22 APR 2024 - 22 APR 2024			1,495		11.955
77 DEC 1074 - 77 DEC 1074   HADNIEM   MUTOMOTIEM MIDDOCENT   7 COD   216 201   E6 126												11.931
22 APR 2024 - 22 APR 2024   HARNLEN   MR LOW QUEK KIONG [DIR/CEO]   -7,500   316,391   56.135   18 APR 2024 - 18 APR 2024   IOICORP   EMPLOYEES PROVIDENT FUND BOARD [SSH]   1,050   739,134   1							18 APR 2024 - 18 APR 2024	IOICORP	EMPLOYEES PROVIDENT FUND BOARD [SSH]	1,050	739,134	11.914

Notice Period is 21st Ap	r 2024 – 27tl	h Apr 2024				Notice Period is 21st Ap	r 2024 – 27ti	h Δnr 2024			
1100100 101100 10 21001			Bought /	No. of S	Shares				Bought /	No. of S	Shares
Effective Change Date	Stock Name	Buyer/ Seller Name [Classification]	(Sold) ['000]	After Tra		Effective Change Date	Stock Name	Buyer/ Seller Name [Classification]	(Sold) ['000]	After Tra	
17 ADD 2024 17 ADD 2024	IOICODD	FAADLOVETC DROVIDENT FLIND DOADD [CC] II	Total	Total	% Held	22 ADD 2024 22 ADD 2024	MECTRON	MD DOD TEONIC FAIC [CCLI]	Total	Total	% Held
17 APR 2024 - 17 APR 2024 22 APR 2024 - 22 APR 2024	IOICORP	EMPLOYEES PROVIDENT FUND BOARD [SSH]  EMPLOYEES PROVIDENT FUND BOARD [SSH]	1,636	738,084 369,205	11.897 6.705	22 APR 2024 - 22 APR 2024 19 APR 2024 - 19 APR 2024	MESTRON MESTRON	MR POR TEONG ENG [SSH]  DATO' TEO CHEE HONG [SSH]	-3,950 104,000	157,487	10.392
22 APR 2024 - 23 APR 2024	IOIPG	MR LEE YEOW SENG [DIR/CEO]	-19,450	3,747,278	68.056	19 APR 2024 - 19 APR 2024	MESTRON	MR LOON CHIN SENG [DIR/CEO]	-56,000	208,303	20.814
22 APR 2024 - 23 APR 2024	IOIPG	MR LEE YEOW SENG [SSH]	-19,450	3,747,278	68.056	19 APR 2024 - 19 APR 2024	MESTRON	MR LOON CHIN SENG [SSH]	-56,000	208,303	20.814
19 APR 2024 - 19 APR 2024	IOIPG	EMPLOYEES PROVIDENT FUND BOARD [SSH]	1,665	367,639	6.677	19 APR 2024 - 19 APR 2024	MESTRON	MR POR TEONG ENG [DIR/CEO]	-56,000	161,437	16.131
18 APR 2024 - 18 APR 2024	IOIPG	EMPLOYEES PROVIDENT FUND BOARD [SSH]	1,550	365,974	6.647	19 APR 2024 - 19 APR 2024	MESTRON	MR POR TEONG ENG [SSH]	-56,000	161,437	16.131
18 APR 2024 - 18 APR 2024	IOIPG	MR LEE YEOW SENG [DIR/CEO]	-1,508	3,766,728	68.409	25 APR 2024 - 25 APR 2024	MGB	TAN SRI DATO' SRI IR. (DR.) LIM HOCK SAN JP [DIR/ CEO]	20	344,309	58.194
18 APR 2024 - 18 APR 2024	IOIPG	MR LEE YEOW SENG [SSH]	-1,508	3,766,728	68.409	25 APR 2024 - 25 APR 2024	MGB	TAN SRI DATO' SRI IR. (DR.) LIM HOCK SAN JP [SSH]	20	344,309	58.194
17 APR 2024 - 17 APR 2024	IOIPG	EMPLOYEES PROVIDENT FUND BOARD [SSH]	449	364,424	6.618	24 APR 2024 - 24 APR 2024	MGB	TAN SRI DATO' SRI IR. (DR.) LIM HOCK SAN JP [DIR/	68	344,289	58.191
23 APR 2024 - 23 APR 2024	KAB	DATO' LAI KENG ONN [DIR/CEO]	4,256	616,051	31.01			CEO]		0.1.,201	
23 APR 2024 - 23 APR 2024	KAB	DATO' LAI KENG ONN [SSH]	4,256	616,051	31.01	24 APR 2024 - 24 APR 2024	MGB	TAN SRI DATO' SRI IR. (DR.) LIM HOCK SAN JP [SSH]	68	344,289	58.191
19 APR 2024 - 19 APR 2024	KAREX	DATO' SIEW MUN WAI (EDWARD) [DIR/CEO]	50	50	0.005	19 APR 2024 - 19 APR 2024	MICROLN	OMESTI BERHAD [SSH]	-5,500	347,867	32.438
19 APR 2024 - 19 APR 2024 18 APR 2024 - 18 APR 2024	KERJAYA	EMPLOYEES PROVIDENT FUND BOARD [SSH]  EMPLOYEES PROVIDENT FUND BOARD [SSH]	135	72,504 72,369	5.749	19 APR 2024 - 19 APR 2024	MICROLN	OMESTI HOLDINGS BERHAD [SSH]	-5,500	347,867	32.438
17 APR 2024 - 17 APR 2024	KERJAYA	EMPLOYEES PROVIDENT FUND BOARD [SSH]	402	72,208	5.726	25 APR 2024 - 25 APR 2024	MISC	KUMPULAN WANG PERSARAAN (DIPERBADANKAN) (KWAP) [SSH]	-616	240276	5.382
22 APR 2024 - 22 APR 2024	KEYFIELD	MR LIM CHEE HWA [DIR/CEO]	-50	350	0.05	23 APR 2024 - 23 APR 2024	MISC	EMPLOYEES PROVIDENT FUND BOARD [SSH]	548	536160	12.011
22 APR 2024 - 22 APR 2024	KEYFIELD	PUAN HAIDA SHENNY BINTI HAZRI [DIR/CEO]	-135	165	0.022	22 APR 2024 - 22 APR 2024	MISC	EMPLOYEES PROVIDENT FUND BOARD [SSH]	-49	535612	11.999
22 APR 2024 - 22 APR 2024	KEYFIELD	PUAN JULANNAR BINTI ABD KADIR [DIR/CEO]	-50	250	0.03	19 APR 2024 - 19 APR 2024	MISC	EMPLOYEES PROVIDENT FUND BOARD [SSH]	-1,315	535,661	12
22 APR 2024 - 22 APR 2024	KEYFIELD	MR CHIA CHEE HOONG [DIR/CEO]	-100	200	0.03	18 APR 2024 - 18 APR 2024	MISC	EMPLOYEES PROVIDENT FUND BOARD [SSH]	-511	536,976	12.03
22 APR 2024 - 22 APR 2024	KEYFIELD	DATO' KEE CHIT HUEI [DIR/CEO]	2,800	2,800	10	17 APR 2024 - 17 APR 2024 24 APR 2024 - 25 APR 2024	MISC	EMPLOYEES PROVIDENT FUND BOARD [SSH]	-977 110	537,487 110	0.025
22 APR 2024 - 22 APR 2024	KEYFIELD	ENCIK MOHD ERWAN BIN AHMAD [DIR/CEO]	2,800	2,800	10	23 APR 2024 - 23 APR 2024	MRDIY	DATO' SERI IR. BAHARIN BIN DIN [DIR/CEO]  EMPLOYEES PROVIDENT FUND BOARD [SSH]	994	552,794	5.851
22 APR 2024 - 22 APR 2024	KEYFIELD	MR CHIA CHEE HOONG [DIR/CEO]	500	500	1.79	22 APR 2024 - 22 APR 2024 22 APR 2024 - 22 APR 2024	MRDIY	EMPLOYEES PROVIDENT FUND BOARD [SSH]  EMPLOYEES PROVIDENT FUND BOARD [SSH]	2,918	552,794	5.84
22 APR 2024 - 22 APR 2024	KEYFIELD	MR LIM CHEE HWA [DIR/CEO]	500	500	1.79	19 APR 2024 - 19 APR 2024	MRDIY	EMPLOYEES PROVIDENT FUND BOARD [SSH]	3,000	548,882	5.809
22 APR 2024 - 22 APR 2024	KEYFIELD	PUAN HAIDA SHENNY BINTI HAZRI [DIR/CEO]	500	500	1.79	09 APR 2024 - 09 APR 2024	MUDA	MISS LIM YEN WEE [DIR/CEO]	-39	119,395	39.139
22 APR 2024 - 22 APR 2024 17 APR 2024 - 17 APR 2024	KEYFIELD	PUAN JULANNAR BINTI ABD KADIR [DIR/CEO]  DATIN OOI SOO PING [SSH]	1,500	500 215,943	1.79 26.99	09 APR 2024 - 09 APR 2024	MUDA	MISS LIM YEN WEE [SSH]	-39	119,395	39.139
17 APR 2024 - 17 APR 2024 17 APR 2024 - 17 APR 2024	KEYFIELD	DATIN OUI SOO PING [SSH]  DATO' KEE CHIT HUEI [DIR/CEO]	1,500	215,943	26.99	25 APR 2024 - 25 APR 2024	MYEG	KUMPULAN WANG PERSARAAN (DIPERBADANKAN)	1,000	551,537	7.394
17 APR 2024 - 17 APR 2024	KEYFIELD	DATO KEE CHIT HUEI [SSH]	1,500	215,943	26.99	23 APR 2024 - 23 APR 2024	MYEG	[SSH]	4375	412,609	5.532
17 APR 2024 - 17 APR 2024	KEYFIELD	ENCIK MOHD ERWAN BIN AHMAD [DIR/CEO]	1,000	80,610	10.08	23 APR 2024 - 23 APR 2024 24 APR 2024 - 24 APR 2024	MYEG	EMPLOYEES PROVIDENT FUND BOARD [SSH]  KUMPULAN WANG PERSARAAN (DIPERBADANKAN)	4,375 1,500	412,609 550,537	7.381
17 APR 2024 - 17 APR 2024	KEYFIELD	ENCIK MOHD ERWAN BIN AHMAD [SSH]	1,000	80,610	10.08	24 AFR 2024 - 24 AFR 2024	WILO	[SSH]	1,500	330,337	7.501
17 APR 2024 - 17 APR 2024	KEYFIELD	LAVIN GROUP SDN. BHD. [SSH]	80,000	216,182	27.02	22 APR 2024 - 22 APR 2024	MYEG	EMPLOYEES PROVIDENT FUND BOARD [SSH]	4,131	408,234	5.473
17 APR 2024 - 17 APR 2024	KEYFIELD	MR CALVIN LAU CHUEN YIEN [SSH]	80,000	216,182	27.02	23 APR 2024 - 23 APR 2024	MYEG	KUMPULAN WANG PERSARAAN (DIPERBADANKAN) [SSH]	2,100	549,037	7.361
17 APR 2024 - 17 APR 2024	KEYFIELD	MR CHIA CHEE HOONG [DIR/CEO]	300	300	0.04	19 APR 2024 - 19 APR 2024	MYEG	EMPLOYEES PROVIDENT FUND BOARD [SSH]	9,010	404,103	5.418
17 APR 2024 - 17 APR 2024	KEYFIELD	MR LIM CHEE HWA [DIR/CEO]	400	400	0.05	22 APR 2024 - 22 APR 2024	MYEG	KUMPULAN WANG PERSARAAN (DIPERBADANKAN)	1,983	546,937	7.333
17 APR 2024 - 17 APR 2024	KEYFIELD	PUAN HAIDA SHENNY BINTI HAZRI [DIR/CEO]	300	300	0.04	10.100.0001.10.100.0001	10/50	[SSH]	0.00	005.000	5.007
17 APR 2024 - 17 APR 2024	KEYFIELD	PUAN JULANNAR BINTI ABD KADIR [DIR/CEO]	300	300	0.04	18 APR 2024 - 18 APR 2024	MYEG	EMPLOYEES PROVIDENT FUND BOARD [SSH]	869	395,093	5.297
09 AUG 2023 - 09 AUG 2023	KGW	YM TENGKU FAIZWA BINTI TENGKU RAZIF [DIR/CEO]	50	550	0.114	19 APR 2024 - 19 APR 2024	MYEG	KUMPULAN WANG PERSARAAN (DIPERBADANKAN) [SSH]	3,000	544954	7.306
23 APR 2024 - 23 APR 2024	KHEESAN	ASIA CAPITAL ASSETS LIMITED [SSH]	2,794	31,674	23.073	17 APR 2024 - 17 APR 2024	MYEG	EMPLOYEES PROVIDENT FUND BOARD [SSH]	5,122	394224	5.285
23 APR 2024 - 23 APR 2024 23 APR 2024 - 23 APR 2024	KHEESAN	DATO' SRI NGU TIENG UNG [SSH]  TIMUR ENTERPRISE SDN BHD [SSH]	2,794	31,794	23.16	24 APR 2024 - 24 APR 2024	NATGATE	MR LEE KIM SAN [DIR/CEO]	-171	15300	0.738
19 APR 2024 - 19 APR 2024	KHEESAN	DATO' NG MENG KEE [SSH]	-1,000	9,052	6.594	19 APR 2024 - 19 APR 2024	NCT	DATUK SERI CHIAU BENG TEIK [SSH]	950	133665	8.573
23 APR 2024 - 23 APR 2024	KLCC	EMPLOYEES PROVIDENT FUND BOARD [SSH]	210	189,034	10.471	23 APR 2024 - 23 APR 2024	NESTLE	EMPLOYEES PROVIDENT FUND BOARD [SSH]	129	26009	11.091
23 APR 2024 - 23 APR 2024	KLCC	EMPLOYEES PROVIDENT FUND BOARD [SSH]	210	189,034	10.471	22 APR 2024 - 22 APR 2024	NESTLE	EMPLOYEES PROVIDENT FUND BOARD [SSH]	6	25880	11.036
17 APR 2024 - 17 APR 2024	KLCC	EMPLOYEES PROVIDENT FUND BOARD [SSH]	-2	188,824	10.459	19 APR 2024 - 19 APR 2024 18 APR 2024 - 18 APR 2024	NESTLE NESTLE	EMPLOYEES PROVIDENT FUND BOARD [SSH]  EMPLOYEES PROVIDENT FUND BOARD [SSH]	164	25873 25711	11.033
17 APR 2024 - 17 APR 2024	KLCC	EMPLOYEES PROVIDENT FUND BOARD [SSH]	-2	188,824	10.459	17 APR 2024 - 17 APR 2024	NESTLE	EMPLOYEES PROVIDENT FUND BOARD [SSH]	148	25514	10.964
23 APR 2024 - 23 APR 2024	KLK	EMPLOYEES PROVIDENT FUND BOARD [SSH]	1,000	140,471	12.812	23 APR 2024 - 23 APR 2024	NEXGRAM	RFC HOLDINGS SDN BHD [SSH]	23,851	135715	16.017
22 APR 2024 - 22 APR 2024	KLK	EMPLOYEES PROVIDENT FUND BOARD [SSH]	323	139,471	12.721	24 APR 2024 - 24 APR 2024	NIHSIN	MISS KHOO WUAN RU [DIR/CEO]	155	97975	18.709
19 APR 2024 - 19 APR 2024	KLK	EMPLOYEES PROVIDENT FUND BOARD [SSH]	41	139,147	12.691	24 APR 2024 - 24 APR 2024	NIHSIN	MR KHOO CHEE KONG [SSH]	155	97975	18.709
18 APR 2024 - 18 APR 2024	KLK	EMPLOYEES PROVIDENT FUND BOARD [SSH]	186	139,107	12.688	23 APR 2024 - 23 APR 2024	NIHSIN	ENCIK SOFIYAN BIN YAHYA [DIR/CEO]	12	17991	3.436
17 APR 2024 - 17 APR 2024	KLK	EMPLOYEES PROVIDENT FUND BOARD [SSH]	178	138,921	12.671	19 APR 2024 - 19 APR 2024	NIHSIN	ENCIK SOFIYAN BIN YAHYA [DIR/CEO]	290	17979	3.433
23 APR 2024 - 23 APR 2024	KOSSAN	EMPLOYEES PROVIDENT FUND BOARD [SSH]	-900	140,756	5.516	18 APR 2024 - 18 APR 2024	OCNCASH	MISS CHEN LEE CHEW [SSH]	30	138477	53.098
22 APR 2024 - 22 APR 2024 23 APR 2024 - 23 APR 2024	KOSSAN LBS	EMPLOYEES PROVIDENT FUND BOARD [SSH]  TAN SRI DATO' SRI IR. (DR.) LIM HOCK SAN JP [DIR/	-723 100	141,656 613,072	5.552 39.679	18 APR 2024 - 18 APR 2024	OCNCASH	MR TAN SIEW CHIN [DIR/CEO]	30	138477	53.098
23 APR 2024 - 23 APR 2024	LBS	CEO]	100	613,072	39.079	18 APR 2024 - 18 APR 2024	OCNCASH	MR TAN SIEW CHIN [SSH]	30	138477	53.098
23 APR 2024 - 23 APR 2024	LBS	TAN SRI DATO' SRI IR. (DR.) LIM HOCK SAN JP [SSH]	100	608,319	39.372	23 APR 2024 - 25 APR 2024	OLYMPIA	DATO' SRI YAP WEE KEAT [DIR/CEO]	698	543424	53.094
19 APR 2024 - 19 APR 2024	LBS	TAN SRI DATO' SRI IR. (DR.) LIM HOCK SAN JP [DIR/ CEO]	50	612,972	39.671	23 APR 2024 - 25 APR 2024	OLYMPIA	DATO' SRI YAP WEE KEAT [SSH]	698	543424	53.094
19 APR 2024 - 19 APR 2024	LBS	TAN SRI DATO' SRI IR. (DR.) LIM HOCK SAN JP [SSH]	50	608,219	39.363	23 APR 2024 - 25 APR 2024	OLYMPIA	DATUK YAP WEE CHUN [SSH]	698	543379	53.09
18 APR 2024 - 22 APR 2024	LSTEEL	DATIN TAN PAK SAY [DIR/CEO]	2,951	71,621	46.347	23 APR 2024 - 25 APR 2024 23 APR 2024 - 25 APR 2024	OLYMPIA OLYMPIA	DUTA EQUITIES SDN BHD [SSH]  TAN SRI DATO' YAP YONG SEONG [DIR/CEO]	698	543379 543435	53.09
18 APR 2024 - 22 APR 2024	LSTEEL	DATIN TAN PAK SAY [SSH]	2,951	71,621	46.347	23 APR 2024 - 25 APR 2024 23 APR 2024 - 25 APR 2024	OLYMPIA	TAN SRI DATO YAP YONG SEONG [DIR/CEO]  TAN SRI DATO' YAP YONG SEONG [SSH]	698	543435	53.095
18 APR 2024 - 22 APR 2024	LSTEEL	DATO' GOH CHENG HUAT [DIR/CEO]	2,951	71,621	46.347	18 APR 2024 - 22 APR 2024	OLYMPIA	DATO' SRI YAP WEE KEAT [DIR/CEO]	833	542726	53.024
18 APR 2024 - 22 APR 2024	LSTEEL	DATO' GOH CHENG HUAT [SSH]	2,951	71,621	46.347	18 APR 2024 - 22 APR 2024	OLYMPIA	DATO' SRI YAP WEE KEAT [SSH]	833	542726	53.024
19 APR 2024 - 19 APR 2024	M&A	CIK SITI NUR AISHAH BINTI ISHAK [SSH]	1,000	104,296	5.218	18 APR 2024 - 22 APR 2024	OLYMPIA	DATUK YAP WEE CHUN [SSH]	833	542681	53.02
23 APR 2024 - 23 APR 2024	MAG	MR MELVIN LIM CHUN WOEI [DIR/CEO]	-1,000	1,718	0.607	18 APR 2024 - 22 APR 2024	OLYMPIA	DUTA EQUITIES SDN BHD [SSH]	833	542681	53.02
25 APR 2024 - 25 APR 2024	MALAKOF	KUMPULAN WANG PERSARAAN (DIPERBADANKAN) ("KWAP") [SSH]	1,100	461,352	9.44	18 APR 2024 - 22 APR 2024	OLYMPIA	TAN SRI DATO' YAP YONG SEONG [DIR/CEO]	833	542737	53.025
23 APR 2024 - 23 APR 2024	MALAKOF	KUMPULAN WANG PERSARAAN (DIPERBADANKAN)	1,615	460,252	9.418	18 APR 2024 - 22 APR 2024	OLYMPIA	TAN SRI DATO' YAP YONG SEONG [SSH]	833	542737	53.025
22 ADD 2024 - 22 ADD 2024	MALAKOE	("KWAP") [SSH]	866	4E9 627	0.204	23 APR 2024 - 23 APR 2024	PADINI	EMPLOYEES PROVIDENT FUND BOARD [SSH]	3	47573	7.231
22 APR 2024 - 22 APR 2024	MALAKOF	KUMPULAN WANG PERSARAAN (DIPERBADANKAN) ("KWAP") [SSH]	866	458,637	9.384	19 APR 2024 - 19 APR 2024	PADINI	EMPLOYEES PROVIDENT FUND BOARD [SSH]	100	47570	7.231
24 APR 2024 - 24 APR 2024	MAYBANK	AMANAHRAYA TRUSTEES BERHAD - AMANAH SAHAM	-3,391	3,684,419	30.533	18 APR 2024 - 18 APR 2024	PADINI	EMPLOYEES PROVIDENT FUND BOARD [SSH]	100	47470	7.215
23 APR 2024 - 23 APR 2024	MAYBANK	BUMIPUTERA [SSH]  EMPLOYEES PROVIDENT FUND BOARD [SSH]	91	1,469,353	12.177	23 APR 2024 - 23 APR 2024	PANAMY	EMPLOYEES PROVIDENT FUND BOARD [SSH]	1 241	6823	7.976
22 APR 2024 - 22 APR 2024	MAYBANK	EMPLOYEES PROVIDENT FUND BOARD [SSH]  EMPLOYEES PROVIDENT FUND BOARD [SSH]	2,626	1,469,353	12.177	19 APR 2024 - 23 APR 2024 24 APR 2024 - 24 APR 2024	PANSAR	HIGHLINE SHIPPING SDN BHD [SSH]  MR TANG BOON KOON [DIR/CEO]	1,241	39266 100	0.052
19 APR 2024 - 19 APR 2024	MAYBANK	EMPLOYEES PROVIDENT FUND BOARD [SSH]	8,190	1,466,636	12.154	24 APR 2024 - 24 APR 2024 23 APR 2024 - 23 APR 2024	PBBANK	EMPLOYEES PROVIDENT FUND BOARD [SSH]	3,384	3094296	15.94
18 APR 2024 - 18 APR 2024	MAYBANK	EMPLOYEES PROVIDENT FUND BOARD [SSH]	272	1,458,446	12.086	22 APR 2024 - 22 APR 2024	PBBANK	EMPLOYEES PROVIDENT FUND BOARD [SSH]	940	3090913	15.92
17 APR 2024 - 17 APR 2024	MAYBANK	EMPLOYEES PROVIDENT FUND BOARD [SSH]	-770	1,458,174	12.084	19 APR 2024 - 19 APR 2024	PBBANK	EMPLOYEES PROVIDENT FUND BOARD [SSH]	3,104	3089972	15.92
23 APR 2024 - 23 APR 2024	MBRIGHT-	MR LEE CHEE KIANG [DIR/CEO]	-25,000	21,869	3.068	18 APR 2024 - 18 APR 2024	PBBANK	EMPLOYEES PROVIDENT FUND BOARD [SSH]	3,104	3086868	15.9
10 ADD 2024 - 10 ADD 2024	WB	DIAN SDI DATINI TAN KALVONO O TAN KAVASTONO	3,000	1,020,616	79.476	17 APR 2024 - 17 APR 2024	PBBANK	EMPLOYEES PROVIDENT FUND BOARD [SSH]	3,538	3083764	15.89
19 APR 2024 - 19 APR 2024	MCEMENT	PUAN SRI DATIN TAN KAI YONG @ TAN KAY NEONG [SSH]	3,000	1,032,616	78.476	22 APR 2024 - 22 APR 2024	PCHEM	EMPLOYEES PROVIDENT FUND BOARD ("EPF BOARD")	52	943226	11.79
19 APR 2024 - 19 APR 2024	MCEMENT	TAN SRI (SIR) FRANCIS YEOH SOCK PING [DIR/CEO]	-3,000	500	0.038	23 APR 2024 - 23 APR 2024	PELIKAN	[SSH]  MR LOO HOOI KEAT [DIR/CEO]	120	144329	23.927
19 APR 2024 - 19 APR 2024	MCEMENT	YEOH TIONG LAY & SONS FAMILY HOLDINGS LIMITED [SSH]	3,000	1,032,616	78.476	23 APR 2024 - 23 APR 2024 23 APR 2024 - 23 APR 2024	PELIKAN	MR LOO HOO! KEAT [SIH]	120	144329	23.927
19 APR 2024 - 19 APR 2024	MCEMENT	YEOH TIONG LAY & SONS HOLDINGS SDN BHD [SSH]	3,000	1,032,616	78.476	23 APR 2024 - 23 APR 2024	PENTA	EMPLOYEES PROVIDENT FUND BOARD [SSH]	-288	62414	8.774
19 APR 2024 - 19 APR 2024	MCEMENT	YEOH TIONG LAY & SONS TRUST COMPANY LIMITED	3,000	1,032,616	78.476	19 APR 2024 - 19 APR 2024	PENTA	EMPLOYEES PROVIDENT FUND BOARD [SSH]	-141	62702	8.815
		[SSH]				18 APR 2024 - 18 APR 2024	PENTA	EMPLOYEES PROVIDENT FUND BOARD [SSH]	247	62843	8.835
22 APR 2024 - 22 APR 2024	MESTRON	MR LOON CHIN SENG [DIR/CEO]	-4,050	204,253	20.41	17 APR 2024 - 17 APR 2024	PENTA	EMPLOYEES PROVIDENT FUND BOARD [SSH]	123	62596	8.8
22 APR 2024 - 22 APR 2024	MESTRON	MR LOON CHIN SENG [SSH]	-4,050	204,253	20.41	17 APR 2024 - 17 APR 2024	PESTECH	MR LIM AH HOCK [DIR/CEO]	-11,000	235787	23.948
22 APR 2024 - 22 APR 2024	MESTRON	MR POR TEONG ENG [DIR/CEO]	-3,950	157,487	15.737						

# **INSIDER ACTIVITY**

FRIDAY MAY 03 2024 Invest | 42

Notice Period is 21st Apr	r <b>2024 – 27</b> th	n Apr 2024				Notice Period is 21st Ap	r 2024 – 27tl	n Apr 2024			
Stock					Shares de ['000]		Stock		Bought / (Sold) ['000]	No. of Shares After Trade ['00	
Effective Change Date	Name	Buyer/ Seller Name [Classification]	(Sold) ['000] Total	Total	% Held	Name		Buyer/ Seller Name [Classification]	Total	Total	% Held
17 APR 2024 - 17 APR 2024	PESTECH	MR LIM AH HOCK [SSH]	-11,000	235787	23.948	17 APR 2024 - 18 APR 2024	SIME	EMPLOYEES PROVIDENT FUND BOARD [SSH]	-1,160	954898	14.01
23 APR 2024 - 23 APR 2024	PETGAS	EMPLOYEES PROVIDENT FUND BOARD [SSH]	295	255443	12.909	19 APR 2024 - 19 APR 2024	SIMEPLT	EMPLOYEES PROVIDENT FUND BOARD [SSH]	160	1054810	15.252
22 APR 2024 - 22 APR 2024	PETGAS	EMPLOYEES PROVIDENT FUND BOARD [SSH]	-158	255149	12.895	17 APR 2024 - 18 APR 2024	SIMEPLT	EMPLOYEES PROVIDENT FUND BOARD [SSH]	610	1054650	15.25
19 APR 2024 - 19 APR 2024	PETGAS	EMPLOYEES PROVIDENT FUND BOARD [SSH]	-222	255306	12.903	25 APR 2024 - 25 APR 2024	SIMEPROP	KUMPULAN WANG PERSARAAN (DIPERBADANKAN) [SSH]	-163	448790	6.599
18 APR 2024 - 18 APR 2024	PETGAS	EMPLOYEES PROVIDENT FUND BOARD [SSH]	-302	255528	12.914	24 APR 2024 - 24 APR 2024	SIMEPROP	KUMPULAN WANG PERSARAAN (DIPERBADANKAN)	-800	448953	6.601
17 APR 2024 - 17 APR 2024	PETGAS	EMPLOYEES PROVIDENT FUND BOARD [SSH]	-854	255831	12.929			[SSH]			
25 APR 2024 - 25 APR 2024	PGF	EQUAPLUS SDN BHD [SSH]	-5,400	61837	37.619	19 APR 2024 - 19 APR 2024	SIMEPROP	KUMPULAN WANG PERSARAAN (DIPERBADANKAN) [SSH]	1,000	449753	6.613
25 APR 2024 - 25 APR 2024 25 APR 2024 - 25 APR 2024	PGF	MR FONG WAH KAI [DIR/CEO]  MR FONG WAH KAI [SSH]	-5,400 -5,400	68619 68619	41.749	23 APR 2024 - 23 APR 2024	SKPRES	EMPLOYEES PROVIDENT FUND BOARD [SSH]	2,501	149940	9.597
24 APR 2024 - 24 APR 2024	PLINTAS	PROJEK LINTASAN KOTA HOLDINGS SDN BHD [SSH]	174	561174	51.016	24 APR 2024 - 24 APR 2024	SKPRES	KUMPULAN WANG PERSARAAN (DIPERBADANKAN) [SSH]	155	142400	9.114
12 APR 2024 - 12 APR 2024	PMCORP	ENG FOOD HOLDINGS PTE LTD [SSH]	111,127	174240	19.741	23 APR 2024 - 23 APR 2024	SKPRES	KUMPULAN WANG PERSARAAN (DIPERBADANKAN)	435	142245	9.104
12 APR 2024 - 12 APR 2024	PMCORP	INTER MARK RESOURCES SDN BHD [SSH]	111,127	174240	19.741			[SSH]			
12 APR 2024 - 12 APR 2024	PMCORP	MR ANG CHOON YAN @ GEORGE ANG [SSH]	111,127	180419	20.441	17 APR 2024 - 17 APR 2024	SKPRES	EMPLOYEES PROVIDENT FUND BOARD [SSH]	569	147438	9.437
19 APR 2024 - 19 APR 2024	PMHLDG	EXSIM HOSPITALITY HOLDINGS SDN BHD [SSH]	44	612167	65.905	19 APR 2024 - 19 APR 2024	SLVEST	DATIN SERI WONG MEE LENG [SSH]	-1,690	37310	5.562
19 APR 2024 - 19 APR 2024	PMHLDG	MR LIM AIK FU [SSH]	44	612167	65.905	19 APR 2024 - 19 APR 2024 19 APR 2024 - 19 APR 2024	SLVEST	DIVINE INVENTIONS SDN. BHD. [SSH]  MR CHIAU HAW CHOON [SSH]	-1,690 -1,690	37310 37310	5.562 5.562
19 APR 2024 - 19 APR 2024	PMHLDG	MR LIM AIK HOE [SSH]	44	612167	65.905	19 APR 2024 - 19 APR 2024	SLVEST	PP CHIN HIN REALTY SDN. BHD. [SSH]	-1,690	37310	5.562
19 APR 2024 - 19 APR 2024	PMHLDG	MR LIM AIK KIAT [SSH]	44	612167	65.905	18 APR 2024 - 19 APR 2024	SLVEST	DATUK SERI CHIAU BENG TEIK [SSH]	-5,825	4138	6.159
23 APR 2024 - 23 APR 2024	PPB PPB	EMPLOYEES PROVIDENT FUND BOARD (SSH)	1,000	154499	10.86	22 APR 2024 - 22 APR 2024	SMETRIC	MR YONG KIM FUI [DIR/CEO]	4,500	11386	1.973
22 APR 2024 - 22 APR 2024 19 APR 2024 - 19 APR 2024	PPB	EMPLOYEES PROVIDENT FUND BOARD [SSH]  EMPLOYEES PROVIDENT FUND BOARD [SSH]	510	153499 153282	10.79	22 APR 2024 - 22 APR 2024	SMETRIC	MR YONG KIM FUI [DIR/CEO]	11,386	11386	1.973
18 APR 2024 - 18 APR 2024	PPB	EMPLOYEES PROVIDENT FUND BOARD [SSH]	232	152787	10.74	24 APR 2024 - 25 APR 2024	SMILE	DATIN WONG CHIEN YUE [DIR/CEO]	180	126476	50.14
17 APR 2024 - 17 APR 2024	PPB	EMPLOYEES PROVIDENT FUND BOARD [SSH]	339	152565	10.724	24 APR 2024 - 25 APR 2024	SMILE	DATIN WONG CHIEN YUE [SSH]	180	126476	50.14
22 APR 2024 - 22 APR 2024	RAMSSOL	MISS LEE MIEW LAN [SSH]	-7,111	18681	5.857	24 APR 2024 - 25 APR 2024	SMILE	DATO DR WONG RUEN YUAN [SSH]	180	126394	50.108
22 APR 2024 - 22 APR 2024	RAMSSOL	MISS LEE MIEW LAN [SSH]	-7,111	18681	5.857	24 APR 2024 - 25 APR 2024	SMILE	DATO' DR WONG RUEN YUAN [DIR/CEO]	180	126394	50.108
22 APR 2024 - 22 APR 2024	RGTECH	MR TEVANAIGAM RANDY CHITTY [DIR/CE0]	30	2180	0.415	19 APR 2024 - 22 APR 2024	SMILE	DATIN WONG CHIEN YUE [DIR/CEO]	30	126296	50.069
23 APR 2024 - 23 APR 2024	RHBBANK	EMPLOYEES PROVIDENT FUND BOARD [SSH]	-1,962	1731814	40.403	19 APR 2024 - 22 APR 2024	SMILE	DATIN WONG CHIEN YUE [SSH]	30	126296	50.069
22 APR 2024 - 22 APR 2024	RHBBANK	EMPLOYEES PROVIDENT FUND BOARD [SSH]	814	1733776	40.449	19 APR 2024 - 22 APR 2024	SMILE	DATO DR WONG RUEN YUAN [SSH]	30	126214	50.036
23 APR 2024 - 23 APR 2024	RHBBANK	KUMPULAN WANG PERSARAAN (DIPERBADANKAN) [SSH]	1,100	253885	5.923	19 APR 2024 - 22 APR 2024	SMILE SPRITZER	DATO' DR WONG RUEN YUAN [DIR/CEO]	30 42	126214 164283	50.036
19 APR 2024 - 19 APR 2024	RHBBANK	EMPLOYEES PROVIDENT FUND BOARD [SSH]	6,000	1732962	40.43	23 APR 2024 - 23 APR 2024 23 APR 2024 - 23 APR 2024	SPRITZER	DATIN CHUA SHOK TIM @ CHUA SIOK HOON [SSH]  DATO' LIM A HENG @ LIM KOK CHEONG [DIR/CEO]	42	164283	51.451
18 APR 2024 - 18 APR 2024	RHBBANK	EMPLOYEES PROVIDENT FUND BOARD [SSH]	3,000	1726962	40.29	23 APR 2024 - 23 APR 2024	SPRITZER	DATO' LIM A HENG @ LIM KOK CHEONG [SSH]	42	164283	51.451
17 APR 2024 - 17 APR 2024	RHBBANK	EMPLOYEES PROVIDENT FUND BOARD [SSH]	-751	1723962	40.22	23 APR 2024 - 23 APR 2024	SPRITZER	LANGIT MAKMUR SDN. BHD. [SSH]	42	101970	31.935
18 APR 2024 - 18 APR 2024	RSAWIT	MR TIONG CHIONG IE [DIR/CEO]	500	8584	0.42	23 APR 2024 - 23 APR 2024	SPRITZER	UNIKAMPAR CREDIT AND LEASING SDN. BHD. [SSH]	42	136188	42.652
23 APR 2024 - 24 APR 2024	SALCON	BERJAYA CAPITAL BERHAD [SSH]	400	118985	11.756	23 APR 2024 - 23 APR 2024	SPRITZER	UNIYELEE SDN. BHD. [SSH]	42	136188	42.652
23 APR 2024 - 24 APR 2024	SALCON	BERJAYA CORPORATION BERHAD [SSH]	400	162515	16.057	23 APR 2024 - 23 APR 2024	SPRITZER	YEE LEE CORPORATION BHD. [SSH]	42	101970	31.935
23 APR 2024 - 24 APR 2024	SALCON	BERJAYA GROUP BERHAD [SSH]	400	162515	16.057	23 APR 2024 - 23 APR 2024	SPRITZER	YEE LEE ORGANIZATION BHD. [SSH]	42	136188	42.652
23 APR 2024 - 24 APR 2024	SALCON	BIZURAI BIJAK (M) SDN BHD [SSH]	400	118985	11.756	23 APR 2024 - 23 APR 2024	SPRITZER	YELETA HOLDINGS SDN. BHD. [SSH]	42	136188	42.652
23 APR 2024 - 24 APR 2024	SALCON	INTER-PACIFIC CAPITAL SDN BHD [SSH]	400	118985	11.756	23 APR 2024 - 23 APR 2024	SPRITZER	YOUNG WEI HOLDINGS SDN. BHD. [SSH]	42	136188	42.652
23 APR 2024 - 24 APR 2024	SALCON	JUARA SEJATI SDN BHD [SSH]	400	162515	16.057	19 APR 2024 - 22 APR 2024	SPRITZER	DATIN CHUA SHOK TIM @ CHUA SIOK HOON [SSH]	141	164241	51.438
19 APR 2024 - 22 APR 2024	SALCON	BERJAYA CAPITAL BERHAD [SSH]	1,880	118585	11.717	19 APR 2024 - 22 APR 2024	SPRITZER	DATO' LIM A HENG @ LIM KOK CHEONG [DIR/CEO]	141	164241	51.438
19 APR 2024 - 22 APR 2024	SALCON	BERJAYA CORPORATION BERHAD [SSH]	1,880	162115	16.018	19 APR 2024 - 22 APR 2024	SPRITZER	DATO' LIM A HENG @ LIM KOK CHEONG [SSH]	141	164241	51.438
19 APR 2024 - 22 APR 2024	SALCON	BERJAYA GROUP BERHAD [SSH]	1,880	162115	16.018	19 APR 2024 - 22 APR 2024	SPRITZER	LANGIT MAKMUR SDN. BHD. [SSH]	141	101928	31.922
19 APR 2024 - 22 APR 2024 19 APR 2024 - 22 APR 2024	SALCON	BIZURAI BIJAK (M) SDN BHD [SSH]  INTER-PACIFIC CAPITAL SDN BHD [SSH]	1,880	118585	11.717	19 APR 2024 - 19 APR 2024	SPRITZER	MR LAM SANG [DIR/CEO]	6	2860	0.896
19 APR 2024 - 22 APR 2024	SALCON	JUARA SEJATI SDN BHD [SSH]	1,880	162115	16.018	19 APR 2024 - 22 APR 2024	SPRITZER	UNIKAMPAR CREDIT AND LEASING SDN. BHD. [SSH]	141	136146	42.638
23 APR 2024 - 23 APR 2024	SAM	ACCURON TECHNOLOGIES LIMITED [SSH]	-70,000	373995	55.244	19 APR 2024 - 22 APR 2024 19 APR 2024 - 22 APR 2024	SPRITZER SPRITZER	UNIYELEE SDN. BHD. [SSH]  YEE LEE CORPORATION BHD. [SSH]	141	136146	42.638 31.922
23 APR 2024 - 23 APR 2024	SAM	SINGAPORE AEROSPACE MANUFACTURING PTE LTD	-70,000	373995	55.244	19 APR 2024 - 22 APR 2024	SPRITZER	YEE LEE ORGANIZATION BHD. [SSH]	141	136146	42.638
		("SAM SINGAPORE") [SSH]				19 APR 2024 - 22 APR 2024	SPRITZER	YELETA HOLDINGS SDN. BHD. [SSH]	141	136146	42.638
23 APR 2024 - 23 APR 2024	SAM	TEMASEK HOLDINGS (PRIVATE) LIMITED [SSH]	-70,000	373995	55.244	19 APR 2024 - 22 APR 2024	SPRITZER	YOUNG WEI HOLDINGS SDN. BHD. [SSH]	141	136146	42.638
19 APR 2024 - 19 APR 2024	SCIENTX	MR LIM PENG CHEONG [DIR/CEO]	400	852333	54.944	25 APR 2024 - 25 APR 2024	SPSETIA	KUMPULAN WANG PERSARAAN (DIPERBADANKAN)	151	435517	9.42
19 APR 2024 - 19 APR 2024 19 APR 2024 - 19 APR 2024	SCIENTX	MR LIM PENG CHEONG [SSH]	400	846290 898479	54.554 57.919	04 455 0004 04 455 0004	oposti.	[SSH]	1006	105065	0.446
19 APR 2024 - 19 APR 2024	SCIENTX	MR LIM PENG JIN [DIR/CEO]  MR LIM PENG JIN [SSH]	400	898387	57.919	24 APR 2024 - 24 APR 2024	SPSETIA	KUMPULAN WANG PERSARAAN (DIPERBADANKAN) [SSH]	1,236	435365	9.416
19 APR 2024 - 19 APR 2024	SCIENTX	SCIENTEX INFINITY SDN BHD [SSH]	400	714163	46.037	23 APR 2024 - 23 APR 2024	SPSETIA	KUMPULAN WANG PERSARAAN (DIPERBADANKAN)	350	434129	9.39
24 APR 2024 - 24 APR 2024	SCOMNET	MADAM WU HUEI-CHUNG [DIR/CEO]	-14,000	442377	53.877	25 APR 2024 - 25 APR 2024	SRIDGE	[SSH] MR LOH SEONG YEW [DIR/CEO]	300	830	0.373
24 APR 2024 - 24 APR 2024	SCOMNET	MADAM WU HUEI-CHUNG [SSH]	-14,000	442377	53.877	24 APR 2024 - 25 APR 2024 24 APR 2024 - 24 APR 2024	SRIDGE	DATO' KHOO YIK CHOU [DIR/CEO]	-728	10893	4.893
24 APR 2024 - 24 APR 2024	SCOMNET	MR HSUEH CHIH-YU [DIR/CEO]	-14,000	442377	53.877	24 APR 2024 - 24 APR 2024	SRIDGE	DATO' KHOO YIK CHOU [SSH]	-728	10893	4.893
24 APR 2024 - 24 APR 2024	SCOMNET	MR HSUEH CHIH-YU [SSH]	-14,000	442377	53.877	22 APR 2024 - 22 APR 2024	SUBUR	DATO' TIONG ING [DIR/CEO]	9	2569	1.363
24 APR 2024 - 24 APR 2024	SCOMNET	MR SHIUE JONG-ZONE A.K.A. JAMES SHIUE [DIR/CEO]	-14,000	442377	53.877	23 APR 2024 - 23 APR 2024	SUNCON	EMPLOYEES PROVIDENT FUND BOARD [SSH]	-137	79545	6.169
24 APR 2024 - 24 APR 2024	SCOMNET	MR SHIUE JONG-ZONE A.K.A. JAMES SHIUE [SSH]	-14,000	442377	53.877	22 APR 2024 - 22 APR 2024	SUNCON	EMPLOYEES PROVIDENT FUND BOARD [SSH]	-10	79682	6.18
24 APR 2024 - 24 APR 2024	SCOMNET	MR SHIUE JYH-JEH @ JERRY [SSH]	-14,000	444207	54.1	19 APR 2024 - 19 APR 2024	SUNCON	EMPLOYEES PROVIDENT FUND BOARD [SSH]	1,386	79693	6.181
24 APR 2024 - 24 APR 2024	SCOMNET	MR WU CHUNG-JUNG [DIR/CEO]	-14,000	442377	53.877	18 APR 2024 - 18 APR 2024	SUNCON	EMPLOYEES PROVIDENT FUND BOARD [SSH]	547	78306	6.073
24 APR 2024 - 24 APR 2024	SCOMNET	MR WU CHUNG-JUNG [SSH]	-14,000	442377	53.877	17 APR 2024 - 17 APR 2024	SUNCON	EMPLOYEES PROVIDENT FUND BOARD [SSH]	296	77759	6.031
23 APR 2024 - 24 APR 2024	SDRED	MISS TEH LIP KIM [DIR/CEO]	705	257772	60.492	23 APR 2024 - 23 APR 2024	SUNREIT	EMPLOYEES PROVIDENT FUND BOARD [SSH]	3,987	537948	15.707
23 APR 2024 - 24 APR 2024 23 APR 2024 - 23 APR 2024	SDRED	MISS TEH LIP KIM [SSH]  MR CHEN KHAI VOON [SSH]	705	256889 128706	30.655	23 APR 2024 - 23 APR 2024	SUNWAY	EMPLOYEES PROVIDENT FUND BOARD [SSH]	-4,510	302629	5.39
19 APR 2024 - 19 APR 2024	SEAL	MR CHEN KHAI VOON [SSH]	426	128686	30.655	22 APR 2024 - 22 APR 2024	SUNWAY	EMPLOYEES PROVIDENT FUND BOARD [SSH]	-445	307635	5.48
24 APR 2024 - 24 APR 2024	SERNKOU	MR LOW PENG SIAN @ CHUA PENG SIAN [DIR/CEO]	565	263574	24.448	19 APR 2024 - 19 APR 2024	SUNWAY	EMPLOYEES PROVIDENT FUND BOARD (SSH)	10,050 6,285	308081	5.48
24 APR 2024 - 24 APR 2024	SERNKOU	MR LOW PENG SIAN @ CHUA PENG SIAN [SSH]	565	263574	24.448	18 APR 2024 - 18 APR 2024 18 APR 2024 - 18 APR 2024	SUNWAY	EMPLOYEES PROVIDENT FUND BOARD [SSH]  ACTIVE EQUITY SDN BHD [SSH]	40,241	2926149	5.36
24 APR 2024 - 24 APR 2024	SGBHD	MISS LAU MENG HONG [DIR/CEO]	-4,000	10447	9.031	18 APR 2024 - 18 APR 2024 18 APR 2024 - 18 APR 2024	SUNWAY	MADAM SARENA CHEAH YEAN TIH [DIR/CEO]	49,567	3604313	64.18
23 APR 2024 - 23 APR 2024	SGBHD	MISS LAU MENG HONG [SSH]	-4,000	10447	9.031	18 APR 2024 - 18 APR 2024	SUNWAY	MADAM SARENA CHEAH YEAN TH [SIN/CEO]	49,567	3604313	64.18
23 APR 2024 - 25 APR 2024	SIGN	CHIN HIN GROUP BERHAD [SSH]	191,385	401077	63.192	18 APR 2024 - 18 APR 2024	SUNWAY	MR ADRIAN CHEAH YEAN SUN [SSH]	49,483	3598199	64.07
23 APR 2024 - 25 APR 2024	SIGN	DATUK SERI CHIAU BENG TEIK JP [DIR/CEO]	191,385	401077	63.192	18 APR 2024 - 18 APR 2024	SUNWAY	MR EVAN CHEAH YEAN SHIN [DIR/CEO]	49,550	3603084	64.16
23 APR 2024 - 25 APR 2024	SIGN	DATUK SERI CHIAU BENG TEIK JP [SSH]	191,385	401077	63.192	18 APR 2024 - 18 APR 2024	SUNWAY	MR EVAN CHEAH YEAN SHIN [SSH]	49,550	3603084	64.16
23 APR 2024 - 25 APR 2024	SIGN	DIVINE INVENTIONS SDN BHD [SSH]	191,385	401077	63.192	18 APR 2024 - 18 APR 2024	SUNWAY	PUAN SRI DATIN SERI (DR) SUSAN CHEAH SEOK	49,634	3609195	64.26
23 APR 2024 - 25 APR 2024	SIGN	MR CHIAU HAW CHOON [DIR/CEO]	191,385	401077	63.192	19 ADD 2024 10 ADD 2021	CHERNA	CHENG [SSH]	27,022	2757500	40.1
23 APR 2024 - 25 APR 2024	SIGN	MR CHIAU HAW CHOON [SSH]	191,385	401077	63.192	18 APR 2024 - 18 APR 2024 18 APR 2024 - 18 APR 2024	SUNWAY	SUNGEI WAY CORPORATION SDN BHD [SSH]  TAN SRI DATO' (DR.) CHEW CHEE KIN [DIR/CEO]	37,922 251	2757503 15703	49.1 0.28
23 APR 2024 - 25 APR 2024	SIGN	PP CHIN HIN REALTY SDN BHD [SSH]	191,385	401077	63.192	18 APR 2024 - 18 APR 2024 18 APR 2024 - 18 APR 2024	SUNWAY	TAN SRI DATO (DR.) CHEW CHEE KIN [DIR/CEO]  TAN SRI SIR DR JEFFREY CHEAH FOOK LING KBE AO	49,634	3609195	64.26
		KUMPULAN WANG PERSARAAN (DIPERBADANKAN)	-2,204	514101	7.543	10711 A 2024 - 10 AFR 2024	COMMA	[DIR/CEO]	.5,504	2307193	34.20
23 APR 2024 - 25 APR 2024 25 APR 2024 - 25 APR 2024	SIME	[SSH]									
	SIME		7,509	980219	14.382	18 APR 2024 - 18 APR 2024	SUNWAY	TAN SRI SIR DR JEFFREY CHEAH FOOK LING KBE AO [SSH]	49,634	3609195	64.26
25 APR 2024 - 25 APR 2024		[SSH]	7,509 5,603	980219 972711	14.382 14.272	18 APR 2024 - 18 APR 2024 25 APR 2024 - 25 APR 2024	SUNWAY		49,634	3609195 4865	64.26 3.068

# **INSIDER ACTIVITY**

FRIDAY MAY 03 2024 Invest | 43

Notice Period is 21st Apr 2024 - 27th Apr 2024					Notice Period is 21st Apr 2024 - 27th Apr 2024						
Effective Change Date	Stock Name	Buyer/ Seller Name [Classification]	Bought / (Sold) ['000]	No. of S After Tra	de ['000]	Effective Change Date	Stock Name	Buyer/ Seller Name [Classification]	Bought / (Sold) ['000]	No. of S After Trac	de ['000]
			Total	Total	% Held		T0 D1 404		Total	Total	% Held
24 APR 2024 - 24 APR 2024	SWIFT	MR LOO HOOI KEAT [DIR/CEO]	110	254439	28.811	18 APR 2024 - 18 APR 2024	TOPMIX	MR WILLIAM LAU SI YI [DIR/CEO]	300	300	0.076
24 APR 2024 - 24 APR 2024	SWIFT	MR LOO HOOI KEAT [SSH]	110	254439	28.811	23 APR 2024 - 23 APR 2024	TOYOVEN	MR LIM GUAN LEE [SSH]	-116	6720	5.057
22 APR 2024 - 22 APR 2024	SWIFT	MISS KEE CHUNG CHING [DIR/CEO]	182	1192	0.135	25 APR 2024 - 25 APR 2024	TTVHB	MADAM JENNIE TAN YEN-LI [DIR/CEO]	-2,500	110080	23.52
22 APR 2024 - 22 APR 2024	SWIFT	MR LOO HOOI KEAT [DIR/CEO]	177	254329	28.796	25 APR 2024 - 25 APR 2024	TTVHB	MADAM JENNIE TAN YEN-LI [SSH]	-2,500	110080	23.52
22 APR 2024 - 22 APR 2024	SWIFT	MR LOO HOOI KEAT [SSH]	177	254329	28.796	25 APR 2024 - 25 APR 2024	TTVHB	MR WONG YIH HSOW [DIR/CEO]	-2,500	110080	23.52
22 APR 2024 - 22 APR 2024	SWIFT	MR LOO YONG HUI [DIR/CEO]	671	212067	24.012	25 APR 2024 - 25 APR 2024	TTVHB	MR WONG YIH HSOW [SSH]	-2,500	110080	23.52
23 APR 2024 - 23 APR 2024	SYGROUP	MR LING CHIONG SIENG [SSH]	-96	663550	55.295	22 APR 2024 - 22 APR 2024	UPA	MR CHUA NGEUN LOK [DIR/CEO]	811	9495	4.099
24 APR 2024 - 24 APR 2024	SYGROUP	MR LING CHIONG SIENG [SSH]	-132	663646	55.303	23 APR 2024 - 23 APR 2024	UTDPLT	EMPLOYEES PROVIDENT FUND BOARD [SSH]	50	26157	6.306
22 APR 2024 - 22 APR 2024	SYGROUP	MR LING CHIONG SIENG [SSH]	-400	663778	55.314	22 APR 2024 - 22 APR 2024	UTDPLT	EMPLOYEES PROVIDENT FUND BOARD [SSH]	-200	26106	6.294
23 APR 2024 - 23 APR 2024	TAKAFUL	EMPLOYEES PROVIDENT FUND BOARD [SSH]	67	128335	15.327	19 APR 2024 - 19 APR 2024	UTDPLT	EMPLOYEES PROVIDENT FUND BOARD [SSH]	144	26306	6.342
22 APR 2024 - 22 APR 2024	TAKAFUL	EMPLOYEES PROVIDENT FUND BOARD [SSH]	314	128268	15.319	18 APR 2024 - 18 APR 2024	UTDPLT	EMPLOYEES PROVIDENT FUND BOARD [SSH]	263	26162	6.307
18 APR 2024 - 18 APR 2024	TASHIN	FORMULA NAGA SDN. BHD. [SSH]	-3,200	103116	29.547	17 APR 2024 - 17 APR 2024	UTDPLT	EMPLOYEES PROVIDENT FUND BOARD [SSH]	114	25899	6.244
18 APR 2024 - 18 APR 2024	TASHIN	MR LEE MENG YIM [SSH]	-3,200	106686	30.57	23 APR 2024 - 23 APR 2024	UWC	EMPLOYEES PROVIDENT FUND BOARD [SSH]	-450	92295	8.376
18 APR 2024 - 18 APR 2024	TASHIN	MR LIM CHOON TEIK [DIR/CEO]	-3,200	107116	30.693	23 APR 2024 - 23 APR 2024	VS	EMPLOYEES PROVIDENT FUND BOARD [SSH]	-2,496	299492	7.844
18 APR 2024 - 18 APR 2024	TASHIN	MR LIM CHOON TEIK [SSH]	-3,200	107116	30.693	23 APR 2024 - 23 APR 2024	WASCO	MR CHAN CHEU LEONG [DIR/CEO]	-84	64606	8.343
23 APR 2024 - 23 APR 2024	TCHONG	EMPLOYEES PROVIDENT FUND BOARD [SSH]	-65	39049	5.992	25 APR 2024 - 25 APR 2024	WIDAD	TAN SRI MUHAMMAD IKMAL OPAT BIN ABDULLAH [SSH]	-3,500	555203	17.931
22 APR 2024 - 22 APR 2024	TCHONG	EMPLOYEES PROVIDENT FUND BOARD [SSH]	-50	39114	6.002	25 APR 2024 - 25 APR 2024	WIDAD	WIDAD BUSINESS GROUP SDN. BHD. [SSH]	-500	547128	17.669
19 APR 2024 - 19 APR 2024	TCHONG	EMPLOYEES PROVIDENT FUND BOARD [SSH]	-43	39164	6.009		WIDAD	TAN SRI MUHAMMAD IKMAL OPAT BIN ABDULLAH	-500	558703	18.044
17 APR 2024 - 17 APR 2024	TCHONG	EMPLOYEES PROVIDENT FUND BOARD [SSH]	-15	39207	6.016	24 APR 2024 - 24 APR 2024	WIDAD	[SSH]	-500	556705	16.044
23 APR 2024 - 23 APR 2024	TECHNAX	DATUK LIM CHIH LI @ LIN ZHILI [DIR/CEO]	1,544,118	1546468	32.886	24 APR 2024 - 24 APR 2024	WIDAD	WIDAD BUSINESS GROUP SDN. BHD. [SSH]	-500	547628	17.686
24 APR 2024 - 24 APR 2024	TENAGA	AMANAHRAYA TRUSTEES BERHAD - AMANAH SAHAM BUMIPUTERA [SSH]	-1,079	580276	10.03	22 APR 2024 - 23 APR 2024	WIDAD	TAN SRI MUHAMMAD IKMAL OPAT BIN ABDULLAH [SSH]	-13,590	559203	18.06
23 APR 2024 - 23 APR 2024	TENAGA	EMPLOYEES PROVIDENT FUND BOARD [SSH]	-789	1062380	18.36	22 APR 2024 - 23 APR 2024	WIDAD	WIDAD BUSINESS GROUP SDN. BHD. [SSH]	-12,590	548128	17.702
24 APR 2024 - 24 APR 2024	TENAGA	KUMPULAN WANG PERSARAAN (DIPERBADANKAN)	31	429731	7.42	17 APR 2024 - 19 APR 2024	WIDAD	TAN SRI MUHAMMAD IKMAL OPAT BIN ABDULLAH	-12,500	572793	18.498
		[SSH]						[SSH]			
22 APR 2024 - 22 APR 2024	TENAGA	EMPLOYEES PROVIDENT FUND BOARD [SSH]	-1,755	1063169	18.37	17 APR 2024 - 19 APR 2024	WIDAD	WIDAD BUSINESS GROUP SDN. BHD. [SSH]	-12,500	560718	18.108
19 APR 2024 - 19 APR 2024	TENAGA	EMPLOYEES PROVIDENT FUND BOARD [SSH]	1,892	1064924	18.4	25 APR 2024 - 25 APR 2024	WPRTS	KUMPULAN WANG PERSARAAN (DIPERBADANKAN) [SSH]	8	231408	6.786
18 APR 2024 - 18 APR 2024	TENAGA	EMPLOYEES PROVIDENT FUND BOARD [SSH]	144	1063031	18.37	23 APR 2024 - 23 APR 2024	WPRTS	EMPLOYEES PROVIDENT FUND BOARD [SSH]	359	322953	9.471
17 APR 2024 - 17 APR 2024	TENAGA	EMPLOYEES PROVIDENT FUND BOARD [SSH]	2,135	1062887	18.37	24 APR 2024 - 24 APR 2024	WPRTS	KUMPULAN WANG PERSARAAN (DIPERBADANKAN)	4	231400	6.785
23 APR 2024 - 23 APR 2024	TIMECOM	EMPLOYEES PROVIDENT FUND BOARD [SSH]	500	202036	10.928			[SSH]			
22 APR 2024 - 22 APR 2024	TIMECOM	EMPLOYEES PROVIDENT FUND BOARD [SSH]	24	201536	10.901	24 APR 2024 - 24 APR 2024	XL	MR NG MIN LIN [DIR/CEO]	1,100	69898	24.83
22 APR 2024 - 22 APR 2024	TIMECOM	KUMPULAN WANG PERSARAAN (DIPERBADANKAN) ("KWAP") [SSH]	95	130989	7.085	24 APR 2024 - 24 APR 2024	XL	MR NG MIN LIN [SSH]	1,100	69898	24.83
18 APR 2024 - 18 APR 2024	TIMECOM	EMPLOYEES PROVIDENT FUND BOARD [SSH]	327	201612	10.905	19 APR 2024 - 19 APR 2024	XL	MR NG MIN LIN [DIR/CEO]	1,500	68798	24.439
17 APR 2024 - 17 APR 2024	TIMECOM	EMPLOYEES PROVIDENT FUND BOARD [SSH]	13	201284	10.887	19 APR 2024 - 19 APR 2024	XL	MR NG MIN LIN [SSH]	1,500	68798	24.439
25 APR 2024 - 25 APR 2024	ТМ	KUMPULAN WANG PERSARAAN (DIPERBADANKAN)	1,060	363262	9.466	24 APR 2024 - 24 APR 2024	YBS	MR LOW HEE CHUNG [DIR/CEO]	40	380	0.146
		[SSH]				24 APR 2024 - 24 APR 2024	YBS	MR YONG CHAN CHEAH [DIR/CEO]	523	37815	14.52
24 APR 2024 - 24 APR 2024	TM	AMANAHRAYA TRUSTEES BERHAD-AMANAH SAHAM BUMIPUTERA [SSH]	-2,000	337800	8.802	24 APR 2024 - 24 APR 2024	YBS	MR YONG CHAN CHEAH [SSH]	523	37815	14.52
23 APR 2024 - 23 APR 2024	ТМ	EMPLOYEE PROVIDENT FUND BOARD (EPF BOARD)	471	680295	17.727	24 APR 2024 - 24 APR 2024	YBS	MR YONG SWEE CHUAN [DIR/CEO]	523	37815	14.52
		[SSH]				24 APR 2024 - 24 APR 2024	YBS	MR YONG SWEE CHUAN [SSH]	523	37815	14.52
24 APR 2024 - 24 APR 2024	TM	KUMPULAN WANG PERSARAAN (DIPERBADANKAN) [SSH]	-200	362202	9.438	23 APR 2024 - 23 APR 2024	YINSON	EMPLOYEES PROVIDENT FUND BOARD [SSH]	3,429	521455	17.226
22 APR 2024 - 22 APR 2024	ТМ	EMPLOYEE PROVIDENT FUND BOARD (EPF BOARD)	-2,454	679812	17.714	23 APR 2024 - 23 APR 2024	YINSON	KUMPULAN WANG PERSARAAN (DIPERBADANKAN) [SSH]	-454	231527	7.649
19 APR 2024 - 19 APR 2024	ТМ	[SSH]  EMPLOYEE PROVIDENT FUND BOARD (EPF BOARD)	-17	682224	17.778	19 APR 2024 - 19 APR 2024	YINSON	EMPLOYEES PROVIDENT FUND BOARD [SSH]	-221	517794	17.105
19 AFR 2024 - 19 AFR 2024	TIVI	[SSH]	-17	002224	17.778	19 APR 2024 - 19 APR 2024	YINSON	KUMPULAN WANG PERSARAAN (DIPERBADANKAN) [SSH]	-81	231981	7.664
18 APR 2024 - 18 APR 2024	ТМ	EMPLOYEE PROVIDENT FUND BOARD (EPF BOARD) [SSH]	128	682241	17.778	24 APR 2024 - 24 APR 2024	YTLPOWR	DATUK LOO TOOK GEE [DIR/CEO]	200	200	0.002
17 APR 2024 - 17 APR 2024	ТМ	EMPLOYEE PROVIDENT FUND BOARD (EPF BOARD) [SSH]	525	682101	17.774	19 APR 2024 - 19 APR 2024	YTLPOWR	PUAN SRI DATIN TAN KAI YONG @ TAN KAY NEONG [SSH]	3,000	5333818	65.71
24 APR 2024 - 24 APR 2024	TOPGLOV	KUMPULAN WANG PERSARAAN (DIPERBADANKAN)	3,000	435260	5.435	19 APR 2024 - 19 APR 2024	YTLPOWR	TAN SRI (SIR) FRANCIS YEOH SOCK PING [DIR/CEO]	-3,000	22733	0.28
23 APR 2024 - 23 APR 2024	TOPGLOV	[SSH]  KUMPULAN WANG PERSARAAN (DIPERBADANKAN)	3,791	432260	5.398	19 APR 2024 - 19 APR 2024	YTLPOWR	YEOH TIONG LAY & SONS FAMILY HOLDINGS LIMITED [SSH]	3,000	5308527	65.398
20 71 11 2024 20 71 11 2024	101 0201	[SSH]	5,771	402200	5.030	19 APR 2024 - 19 APR 2024	YTLPOWR	YEOH TIONG LAY & SONS HOLDINGS SDN BHD [SSH]	3,000	5308527	65.398
19 APR 2024 - 19 APR 2024	TOPGLOV	MR LIM HOOI SIN [DIR/CEO]	1,000	2941037	36.725	19 APR 2024 - 19 APR 2024	YTLPOWR	YEOH TIONG LAY & SONS TRUST COMPANY LIMITED	3,000	5308527	65.398
19 APR 2024 - 19 APR 2024	TOPGLOV	MR LIM HOOI SIN [SSH]	1,000	2941037	36.725			[SSH]			
19 APR 2024 - 19 APR 2024	TOPGLOV	PUAN SRI TONG SIEW BEE [SSH]	1,000	2941237	36.727	25 APR 2024 - 25 APR 2024	ZHULIAN	MR TEOH BENG SENG [SSH]	-300	272029	59.134
19 APR 2024 - 19 APR 2024	TOPGLOV	TAN SRI DR LIM WEE CHAI [DIR/CEO]	1,000	2941237	36.728	25 APR 2024 - 25 APR 2024	ZHULIAN	THE BEST SOURCE HOLDINGS PTE. LTD. [SSH]	-300	69082	15.018
19 APR 2024 - 19 APR 2024	TOPGLOV	TAN SRI DR LIM WEE CHAI [SSH]	1,000	2941237	36.728	24 APR 2024 - 24 APR 2024	ZHULIAN	MR TEOH BENG SENG [SSH]	-300	272329	59.199
18 APR 2024 - 18 APR 2024	ТОРМІХ	MISS NG YEW KUAN [DIR/CEO]	300	300	0.076	24 APR 2024 - 24 APR 2024	ZHULIAN	THE BEST SOURCE HOLDINGS PTE. LTD. [SSH]	-300	69382	15.083
18 APR 2024 - 18 APR 2024	ТОРМІХ	MISS TAN LEE HONG [DIR/CEO]	-9,847	291454	74	23 APR 2024 - 23 APR 2024	ZHULIAN	MR TEOH BENG SENG [SSH]	-300	272629	59.264
18 APR 2024 - 18 APR 2024	ТОРМІХ	MISS TAN LEE HONG [SSH]	-9,847	291454	74	23 APR 2024 - 23 APR 2024	ZHULIAN	THE BEST SOURCE HOLDINGS PTE. LTD. [SSH]	-300	69682	15.148
18 APR 2024 - 18 APR 2024	ТОРМІХ	MR CHANG TIAN KWANG [DIR/CEO]	500	500	0.126	22 APR 2024 - 22 APR 2024	ZHULIAN	MR TEOH BENG SENG [SSH]	-300	272929	59.329
18 APR 2024 - 18 APR 2024	ТОРМІХ	MR KHOR HANG CHENG [DIR/CEO]	300	300	0.076	22 APR 2024 - 22 APR 2024	ZHULIAN	THE BEST SOURCE HOLDINGS PTE. LTD. [SSH]	-300	69982	15.213
18 APR 2024 - 18 APR 2024	ТОРМІХ	MR TEO QUEK SIANG [DIR/CEO]	-9,847	291454	74						
18 APR 2024 - 18 APR 2024	TOPMIX	MR TEO QUEK SIANG [SSH]	-9,847	291454	74						

**Disclaimer:** The Information in Insider Activity is extracted from <a href="https://www.shareinvestor.com/fundamental/insider\_trades">www.shareinvestor.com/fundamental/insider\_trades</a>. The information on this page is provided as a service to readers. It does not constitute financial advice and/or any investment recommendations. We assume no liability for damages resulting from or arising out of the use of such information. Whilst every effort is made to ensure accuracy, the information presented is not the official record of shareholder filings. Readers are advised to read the original filings on the Bursa Malaysia website at www.bursamalaysia.com







# Stock Markets Data At Your Fingertips

Powerful browser-based market analytics platform.

Access from anywhere

click here to start your. 9 Day free trial





The Board of Directors of AGX Group Berhad (AGX) is pleased to propose a final taxexempt dividend of 0.45 sen per ordinary share in respect of the financial year ended 31 December 2023 for the approval of the

shareholders at the forthcoming Fourth Annual General Meeting of the Company.





The CEO of AirAsia X Berhad (AAX) is pleased to inform that on 25 April, 2024, AirAsia X signed a sale and purchase agreement to acquire Capital A's aviation business subject to all requisite approvals. This strategic move is a deliberate and deeply considered initiative

aimed at unlocking and enhancing shareholder value meaningfully for both AirAsia X and its shareholders.





## **APM Automotive Holdings Berhad (APM)**

had on 10 October 2016 announced the establishment of an Islamic Commercial Papers Programme of up to RM1.5 billion in nominal value and Islamic Medium-

Term Notes Programme of up to RM1.5 billion in nominal value subject to a combined aggregate limit of up to RM1.5 billion in nominal value under the Shariah principle of Murabahah.

The Board of Directors of APM is pleased to announce that the

Company has successfully completed its third issuance of RM200.0 million in nominal value of IMTN under the IMTN Programme.





Axiata Group Berhad (Axiata) wishes to announce that Edotco Urban Infrashare Ltd, a wholly owned subsidiary of EDOTCO Investments Singapore Pte Ltd which in turn is

a wholly owned subsidiary of EDOTCO Investments (Labuan) Limited had today appointed Daw Hnin Su Mon, Senior Manager of WIN Consulting Limited as liquidator for the purpose of voluntary liquidation of EUIL. EDOTCO Labuan is a wholly owned subsidiary of EDOTCO READ MORE Group Sdn. Bhd., a 63% subsidiary of Axiata.



The Board of Directors of Capital A Berhad (CAPITALA) wishes to refer to the announcement on the unaudited 4th quarter

results ended 31 December 2023 released to Bursa Malaysia Securities Berhad on 29 February 2024.





## **Ekovest Berhad (EKOVEST)**

wishes to announce that the Company has sought the mutual

agreement of the Vendors for an extension of 3 months commencing from 28 April 2024 to 27 July 2024, to grant more time for the Company to assess, evaluate and deliberate the **Proposed TOD Lands Acquisition in** detail and to discuss and negotiate on READ MORE the terms of the Definitive Agreements between the parties.





Circular to **Hengyuan Refining Company** Berhad (HENGYUAN) Shareholders in relation to the Proposed Renewal of Existing Shareholders' Mandate for Recurrent Related Party Transactions of a Revenue or Trading Nature and Proposed New Shareholders' Mandate for additional Recurrent Related Party Transactions of a Revenue or Trading Nature.



Circular to HSS Engineers Berhad (HSSEB) shareholders in relation to proposed variation for the utilisation of proceeds raised from the initial READ MORE public offering of HSS Engineers Berhad.



The Board of Directors of **Kinergy** Advancement Berhad (KAB) wishes to announce that the Company intends to seek shareholders' approval for the Proposed Renewal of Authority for

the Company to purchase its own shares on Bursa Malaysia Securities Berhad of up to ten per centum (10%) of the issued share capital at the forthcoming Twenty-Seventh Annual General Meeting. A Statement to Shareholders setting out the details of the Proposed Renewal of Share Buy-Back Authority pertaining thereto READ MORE will be issued to the shareholders of the Company in due course.





The Board of Directors of KPJ Healthcare **Berhad (KPJ)** wishes to announce that the Company proposes to seek its shareholders' approval for the proposed renewal of existing shareholders' mandate for recurrent related party transactions of

a revenue or trading nature and proposed new shareholders' mandate for additional recurrent related party transactions of a revenue or trading nature at the READ MORE forthcoming Annual General Meeting of the Company.



Circular to Leong Hup International Berhad (LHI) shareholders in relation to the Proposed Renewal of Shareholders' Mandate and Proposed New Shareholder's Mandate for Recurrent Related Party Transactions of a READ MORE Revenue or Trading.



Circular to **Leform Berhad** (LEFORM) shareholders in relation to the

Proposed Renewal of Shareholders' Mandate and Proposed New Shareholder's Mandate for Recurrent Related Party Transactions of a Revenue or Trading. READ MORE





Mr D.I.Y. Group (M) Berhad (MRDIY) has scheduled to release its financial results for the first quarter ended



31 March 2024 on Thursday, 9 May 2024 in accordance with Paragraph 9.22 of the Main Market Listing Requirements of Bursa Malaysia Securities Berhad.



Proposed change of name of the company from Malaysia Building **Society Berhad (MBSB)** to MBSB Berhad







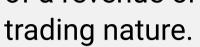
Circular to MBM Resources Berhad (MBMR) shareholders in relation to the Proposed Renewal of Shareholders' Mandate and Proposed New Shareholder's Mandate for Recurrent Related Party Transactions of a Revenue or Trading.





## **Mclean Technologies Berhad**

(MCLEAN) proposed renewal of the existing shareholders mandate for recurrent related party transactions of a revenue or







# Circular to **Optimax Holdings Berhad (OPTIMAX)**

shareholders in relation to the

Proposed Renewal of Shareholders' Mandate and Proposed

New Shareholder's Mandate for Recurrent Related Party Transactions of a Revenue or Trading.







Circular to **Pentamaster Corporation** Berhad (PENTA) shareholders in relation to the Proposed Renewal of Shareholders' Mandate and Proposed

New Shareholder's Mandate for Recurrent Related Party Transactions of a Revenue or Trading.







Circular to Radium Development Berhad (RADIUM) shareholders in relation to the Proposed Renewal of Shareholders' Mandate and Proposed

New Shareholder's Mandate for Recurrent Related Party Transactions of a Revenue or Trading.







## Rimbunan Sawit Berhad (RSAWIT)

proposed renewal of the existing shareholders mandate for recurrent related party transactions of a revenue or trading nature.





The Board of Directors of Salcon Berhad (SALCON) wishes to announce that Salcon Smile Sdn Bhd,an indirect 90%-owned subsidiary of Salcon, proposed acquisition of SPH Dental Sdn Bhd.



Circular to Tan Chong Motor Holdings Berhad (TCHONG) shareholders in relation to the Proposed Renewal of Shareholders' Mandate and Proposed New Shareholder's Mandate for Recurrent **Related Party** 

Transactions of a Revenue or Trading.





TELADAN Statement to Teladan Group Berhad (TELADAN) shareholders in relation

to the proposed Shareholders' approval for share Buy-Back by the company up to ten perc centum (10%) of the total number of issued **READ MORE** shares of the company.





Kar Sin Bhd, the wholly-owned subsidiary of YNH Property Berhad (YNHPROP), had on 6 September 2023, entered into a Sale and Purchase Agreement

with Frazel Group Sdn Bhd for the proposed disposal of all that parcel of freehold land held under Geran Mukim 54, Lot 448, Kepong Rly Line 8th Mile, Mukim Batu, Daerah Kuala Lumpur, Negeri Wilayah Persekutuan Kuala Lumpur measuring approximately 26,253.121 square meters subject to the terms and conditions of the SPA for a total disposal consideration of READ MORE RM59,577,250.00 only.

Disclaimer:

The information in the Investor Relations page is extracted from individual companies' announcements in www.bursamalaysia.com. The information on this page is provided as a service to readers. We assume no liability for damages resulting from or arising out of the use of such information. Whilst every effort is made to ensure accuracy, the information presented has been simplified for your reading pleasure. Readers are advised to read the original and complete filings on the Bursa Malaysia website at https://www.bursamalaysia.com/market\_information/announcements/company\_announcement

Upcoming PO											
NAME OF COMPANY	OFFER	PERIOD	ISSUE PRICE	LISTING	DATE OF						
NAME OF COMEAN	OPENING	CLOSING	(Per Ordinary Share)	SOUGHT	LISTING						
KAWAN RENERGY BERHAD	29 Apr 2024	14 May 2024	RM0.30	ACE MARKET	29 May 2024						
SMART ASIA CHEMICAL BERHAD	02 May 2024	13 May 2024	RM0.40	ACE MARKET	28 May 2024						
FEYTECH HOLDINGS BERHAD	02 May 2024	08 May 2024	RM0.80	MAIN MARKET	21 May 2024						
SIN-KUNG LOGISTICS BERHAD	18 Apr 2024	02 May 2024	RM0.13	ACE MARKET	15 May 2024						
FARM PRICE HOLDINGS BERHAD	24 Apr 2024	30 Apr 2024	RM0.24	ACE MARKET	14 May 2024						