A Weekly e-Publication by SHAREINVESTOR.com

ISSUE
201
FRIDAY
29 MARCH
2024



Govt eyeing RM368b in realised investments for NCER by 2030 - PM Trade last month amounted to RM211.8 billion -DOSM

see more pages
32-34



SPOTLIGHT
IOI Properties
Group Berhad

See more on page **07**

MSWG
Risks and
opportunities of
climate change

See more on pages 36-39



See more on pages 21-31

- 04 LEADERBOARD
- **06** SHARIAH HOT STOCKS
- **08** SHARIAH MOMENTUM UP STOCKS
- **10** NON SHARIAH HOT STOCKS
- **12** UP TRENDING STOCKS

- 14 VALUE STOCKS
- **16** GROWTH STOCKS
- 17 DIVIDEND STOCKS
- 18 BROKERS' CALL
- 19 LONG COMPANIES

35 REGIONAL MARKETS

40 INSIDER ACTIVITY

45 INVESTOR RELATIONS



Invest with Knowledge

INVESTOR PLATFORMS

Director

Darren Chong

darren.chong@shareinvestor.com

Business Development Manager Jay Cheong

jay.cheong.@shareinvestor.com

Senior Executive

Daniel Wong

daniel.wong@shareinvestor.com

ADMIN & OPERATIONS

Senior Executive Watie Nordin

watie.nordin@shareinvestor.com

Executive

Silas Emmanuel Joseph

silas.joseph@shareinvestor.com

PROCESS AUTOMATION & DATA ANALYTICS

Data Analyst Tan Yong Sheng

INVESTOR RELATIONS

Group Managing Director & Publisher

Edward Stanislaus

edward@shareinvestor.com

Senior Manager

Letticia Wong

letticia.wong@shareinvestor.com

Aida Norzeti Binti Ab Talib

aida.norzeti@shareinvestor.com

Inve\$t WEEKLY

Senior Manager

Advertising Sales & Marketing

Mark Rodrigues

mark.rodrigues@shareinvestor.com

SHAREINVESTOR HOLDINGS **BOARD OF DIRECTORS**

Chairman | Patrick Daniel **Group CEO** | Christopher Lee **Group COO** | Lim Dau Hee **Group CFO** Teo Siew May **Group MD** Shanison Lin



GIVE A MAN A FISH AND YOU FEED HIM FOR A DAY; TEACH A MAN TO FISH AND YOU FEED HIM FOR A LIFETIME

ShareInvestor Malaysia Sdn. Bhd.

(200001023956) (526564-M) Unit No. DF2-07-03A. Level 7,

Persoft Tower, 6B Persiaran Tropicana, 47410 Petaling Jaya, Selangor Darul Ehsan.

Hotline: 603 7803 1791 Mobile : 011 6343 8939

Website: www.ShareInvestor.com.my

www.ShareInvestorHoldings.com

www.Facebook.com/ShareInvestorMalaysia


ADVERTISEMENT ENQUIRY

bulthaup takes care of the details so that you can enjoy a harmonious environment.



XTRA FURNITURE SDN BHD The Gardens Mall, Mid Valley City xtrafurniture.com/bulthaup fb.com/bulthaupmalaysia







INVEST

CONFERENCE

Date: 13 April 2024 Time: 9am - 1pm

Location: Level 21, The iSpace KL





Billy Toh Kian Hin SGX Specialist at CGS International



Alvin Li **Director of Equity Derivatives** Sales Asia, UBS AG



Shanison Lin Group MD of ShareInvestor **Holdings**



-天投资理财 日记博主



Chia Wan Chow REIT Investment author



Jou Tang Founder, **TrendWaker**



Tan Kyzen, Max Co-Founder of 12Invest

SCAN TO REGISTER





REGISTER NOW >



Sponsored by





www.shareinvestor.com - market data at your fingertips



ShareInvestor WebPro (www.shareinvestor.com/my) Prices > Stock Prices > Bursa > click Stocks tab

- 1. mouse over Ranking > select Top Active > all Shariah stocks are denoted with an [S] > mouse over Column Layout > select Edit Customs > select Name > select Volume > select Last Done Price > Mouse Over Column Layout > select Custom
- 2. mouse over Ranking > select Top Turnover > all Shariah stocks are denoted with an [S] > mouse over Column Layout > select Edit Customs > select Name > select Last Done Price > select Value > Mouse Over Column Layout > select Custom
- 3. mouse over Ranking > select Top Gainers (Over 5 Trading Days) > mouse over Column Layout > select Edit Customs > select Name > select Last Done Price > select 5 Days Change > select 5 Days % Change > Mouse Over Column Layout > select Custom
- 4. mouse over Ranking > select Top Losers (Over 5 Trading
- 5. mouse over Ranking > select Top % Gainers (Over 5 Trading Days)
- 6. mouse over Ranking > select Top % Losers (Over 5 Trading Days)

Shariah Top Actives (as at Wednesday)

Name	Price (RM)	Volume
ZANTAT [S]	0.375	929,090.000
SPSETIA [S]	1.420	735,653.000
EKOVEST [S]	0.490	647,232.000
VELESTO [S]	0.290	467,111.000
SIMEPROP [S]	0.920	393,735.000
MRCB [S]	0.660	392,952.000
SENDAI [S]	0.315	368,430.000
IWCITY [S]	0.850	367,443.000
MMAG [S]	0.175	360,054.000
UEMS [S]	1.210	327,232.000

Shariah Top Turnover (as at Wednesday)

Gilding is a constant (as at meanestal)					
Name	Price (RM)	Value (RM)			
SPSETIA [S]	1.420	106,292,390			
SUNWAY [S]	3.500	67,462,446			
TENAGA [S]	11.240	58,817,714			
GCB [S]	2.500	43,233,717			
MAHSING [S]	1.240	40,187,220			
UEMS [S]	1.210	39,404,135			
SIME [S]	2.600	36,917,772			
SIMEPROP [S]	0.920	36,049,971			
ZANTAT [S]	0.375	35,242,687			
GAMUDA [S]	5.270	34,443,849			

Top Gainers (over 5 Trading days as at Wednesday)

Name	Price (RM)	Change (RM)
DLADY	27.980	+1.120
AIRPORT	9.900	+0.780
MPI	30.300	+0.500
GCB	2.500	+0.430
MSM	3.400	+0.430
CHINHIN	4.360	+0.360
VITROX	7.640	+0.360
HENGYUAN	3.210	+0.350
TECGUAN	1.990	+0.310
SCIENTX	4.130	+0.270

Top % Gainers (over 5 Trading days as at Wednesday)

Name	Price (RM)	Change (%)
ICONIC	0.100	+233.33
KGROUP	0.010	+100.00
TCS	0.185	+42.31
SSB8	0.300	+36.36
HBGLOB	0.095	+26.67
ECOHLDS	0.080	+23.08
GCB	2.500	+20.77
LAMBO	0.030	+20.00
OCR	0.060	+20.00
SAUDEE	0.030	+20.00

Top Losers (over 5 Trading days as at Wednesday)

Name	Price (RM)	Change (RM)
NESTLE	118.000	-0.900
HTPADU	1.890	-0.680
GESHEN	3.500	-0.650
PETDAG	21.500	-0.300
UWC	2.910	-0.280
CARLSBG	18.380	-0.260
RCECAP	2.590	-0.260
TENAGA	11.240	-0.260
TOYOVEN	1.000	-0.250
APOLLO	7.150	-0.240

Top % Losers (over 5 Trading days as at Wednesday)

Name	Price (RM)	Change (%)
MERIDIAN	0.055	-35.29
FOCUS	0.010	-33.33
MLAB	0.010	-33.33
TECHNAX	0.010	-33.33
ETH	0.140	-30.00
HTPADU	1.890	-26.46
MTRONIC	0.015	-25.00
MQTECH	0.015	-25.00
ZENTECH	0.015	-25.00
GPHAROS	0.505	-20.47

Disclaimer: The information on this page is provided as a service to readers. It does not constitute financial advice and/or any investment recommendations. Past performance is not indicative of future



HOW TO STOCK PICK LIKE A PROLUMENT OF THE PROPERTY OF THE PROP





Speaker >

Chua Wei Ren CMT, CGS International Research Scan Me



Invest

Price & Volume Distribution Charts (as at Wednesday)

Technical Analysis

DEFINITION: Shariah compliant stocks with Technical Analysis showing 5-days & 10-days Moving Average Price below Yesterday's Close over past 3 days and with Volume Spike.

CHART GUIDE: Volume Distribution Chart is a statistical interpretation of the current sentiment on each stock in graphical format. The highest bar categorized as >150k is likely to be traded by institutions or super dealers, while the lowest bar categorized as <15k usually represents retail investors. "Buy Up" refers to more buyers snatching up the lots queued at selling price. "Sell Down" refers to sellers selling their shares to the buying queue





ShareInvestor WebPro > Screener > Market Screener (FA &

TA)>select BURSA>add criteria

- Technical Analysis Conditions tab select (i) Moving Average Below Close (ii) Volume Spike
- Fundamental Analysis Conditions tab >select (iii) Revenue
 Prices & Other Conditions tab > select (iv) Is Shariah Compliant Technical Analysis Conditions tab select (v) Moving Average
- Technical Analysis Conditions tab select (vii) Moving Average

B. Conditions (Criteria Filters)

- 1. Moving Average Below Close select (MA) type (5) below close price for type (3) days
- 2. Volume Spike Volume type (1) greater than type (5) days average
- 3. Revenue ("000) select (more than) type (1) for the past select (1) financial year(s)
- 4. Is Shariah Compliant select **Yes**
- 5. Moving Average Below Close select (MA) type (10) below close price for type (3) days
- Last Done Price select (more than) type (0.3)
- 7. Moving Average Below Close select (EMA) type (5) below close price for type (3) days
- > click Save Template > Create New Template type (Shariah Hot Stocks) > click Create
- > click Save Template as > select Shariah Hot Stocks >
- > Sort By: Select (Vol) Select (Desc)
- > Mouse over stock name > Charts > click C2 Charts or Volume Distribution

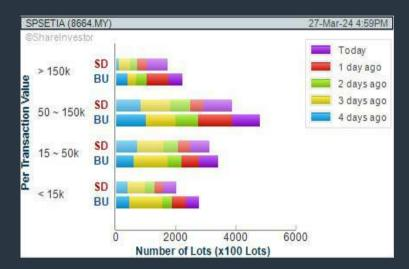
Analysis

SP SETIA BERHAD (8664)

C² Chart

C² Chart

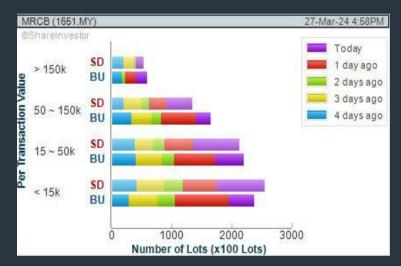




MALAYSIAN RESOURCES CORPORATION BERHAD (1651)



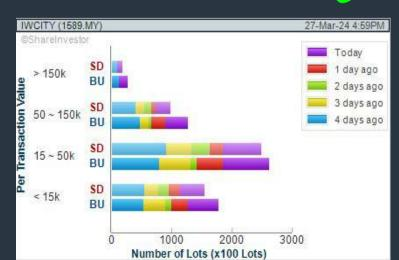




ISKANDAR WATERFRONT CITY BERHAD (1589)

Analysis





Disclaimer: The information on this page is provided as a service to readers. It does not constitute financial advice and/or any investment recommendations. Past performance is not indicative of future

COMPANY BACKGROUND

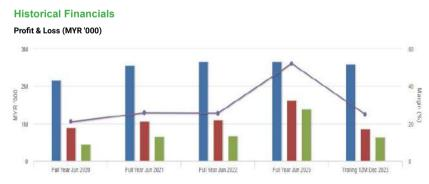
IOI Properties Group Berhad operates in the property development sector. It's core business segments are in property development. The Group's three core business segments comprise property development, property investments and hospitality and leisure across Malaysia, Singapore and Xiamen, People's Republic of China (PRC).











WebPro 9-Days Free Trial Registration 🛜 (worth RM10) Sign Up Now



Key Statistics with Total Shareholder Returns



Disclaimer: The information on this page is provided as a service to readers. It does not constitute financial advice and/or any investment recommendations. Past performance is not indicative of future results. We assume no liability for damages resulting from or arising out of the use of such information. It would be best if you did your own research to make your personal investment decisions wisely or consult a licenced investment advisor.



Price & Volume Distribution Charts (as at Wednesday)

Technical Analysis

DEFINITION: Shariah compliant stocks with Technical Analysis showing Bullish Momentum and Price Uptrend. The share price closed at the highest price yesterday. The typical price was higher than the previous day's typical price.

CHART GUIDE: Volume Distribution Chart is a statistical interpretation of the current sentiment on each stock in graphical format. The highest bar categorized as >150k is likely to be traded by institutions or super dealers, while the lowest bar categorized as <15k usually represents retail investors. "Buy Up" refers to more buyers snatching up the lots queued at selling price. "Sell Down" refers to sellers selling their shares to the buying queue.

SHAREINVESTOR **WEBPR** step-by-step GUIDE ShareInvestor WebPro > Screener > Market Screener (FA & TA)>select BURSA>add criteria

A. Criteria

- > click Add Criteria
- · Fundamental Analysis Conditions tab >select (i) Revenue
- · Technical Analysis Conditions tab select (ii) Average Volume Prices & Other Conditions tab > select (iii) Last Done Price
- Prices & Other Conditions tab > select (iv) Is Shariah Compliant
- Technical Analysis Conditions tab select (v) RSI Overbought
- Technical Analysis Conditions tab select (vi) Moving Average
- · Technical Analysis Conditions tab select (vii) CCI Overbought

B. Conditions (Criteria Filters)

- 1. Revenue ("000) select (more than) type (1) for the past select (1) financial year(s)
- 2. Average Volume type (1) days average volume greater than type
- 3. Last Done Price select (more than) type (0.3)
- 4. Is Shariah Compliant select Yes 5. RSI Overbought select RSI 1 above 99 for 1 days
- 6. Moving Average Below Close select (MA) type (10) below close
- 7. CCI Overbought select CCI (2) above (0) for (1) days
- > click Save Template > Create New Template type (Shariah Momentum Up Stocks) > click Create
- click Save Template as > select Shariah Momentum Up Stocks > click Save
- > click Screen Now (may take a few minutes)

Sort By: Select (Vol) Select (Desc)

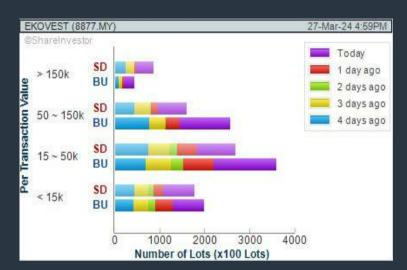
or Volume Distribution



EKOVEST BERHAD (8877)

C² Chart

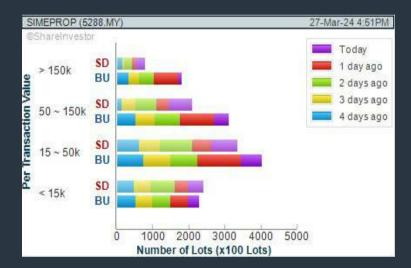




SIME DARBY PROPERTY BERHAD (5288) C² Chart



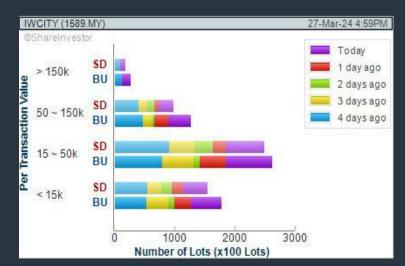




ISKANDAR WATERFRONT CITY BERHAD (1589) C² Chart







Disclaimer: The information on this page is provided as a service to readers. It does not constitute financial advice and/or any investment recommendations. Past performance is not indicative of future results. We assume no liability for damages resulting from or arising out of the use of such information. It would be best if you did your own research to make your personal investment decisions















TEE OFF FOR HOPE

Since 2010, Make-A-Wish Malaysia has been granting wishes of critically ill children around the country. Funds from this event will help us reach these critically ill children without delay.

BOOK NOW

Date: Wednesday, 8 May 2024

Time: 1.30pm Tee Off

Venue: Tropicana GCR

Flight cost: RM5,000 (for 4 golfers)

SHARE THE POWER OF A WISH

To find out more please call Make-A-Wish

T: (03) 2276 3344 E: info@makeawish.org.my



Price & Volume Distribution Charts (as at Wednesday)

Technical Analysis

DEFINITION: Stocks with Technical Analysis showing 5-days & 10-days Moving Average Price below Close over past 1 days and with Volume Spike

CHART GUIDE: Volume Distribution Chart is a statistical interpretation of the current sentiment on each stock in graphical format. The highest bar categorized as >150k is likely to be traded by institutions or super dealers, while the lowest bar categorized as <15k usually represents retail investors. "Buy Up" refers to more buyers snatching up the lots queued at selling price. "Sell Down" refers to sellers selling their shares to the buying queue.



ShareInvestor WebPro > Screener > Market Screener (FA & TA) >

- > click Add Criteria
- Technical Analysis Conditions tab select (i) Moving Average Below Close (ii) Volume Spike
- · Fundamental Ánalysis Conditions tab >select (iii) Revenue
- · Prices & Other Conditions tab > select (iv) Is Shariah Compliant Technical Analysis Conditions tab select (v) Moving Average Relow Close
- · Prices & Other Conditions tab > select (vi) Last Done Price
- Technical Analysis Conditions tab select (vii) Moving Average

B. Conditions (Criteria Filters)

- . Moving Average Below Close select (MA) type (5) below close price for type (3) days
- 2. Volume Spike Volume type (1) greater than type (5) days average
- 3. Revenue ("000) select (more than) type (1) for the past select (1) financial year(s)
- 4. Is Shariah Compliant select NO
- 5. Moving Average Below Close select (MA) type (10) below close
- 6. Last Done Price select (more than) type (0.3)
 7. Moving Average Below Close select (EMA) type (5) below close price for type (1) days
- > click Save Template > Create New Template type (Non-Shariah Hot Stocks) > click Create
- click Save Template as > select Non-Shariah Hot Stocks > click Save
- Sort By: Select (Vol.) Select (Desc.)

Mouse over stock name > Charts > click C² Charts tab or Volume Distribution

IOI PROPERTIES GROUP BERHAD (5249)

C² Chart




Analysis

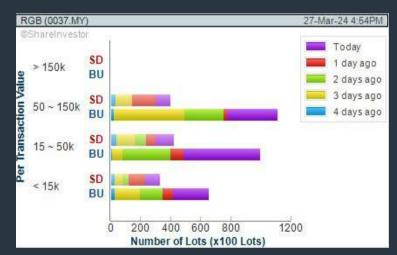


RGB INTERNATIONAL BERHAD (0037)

C² Chart





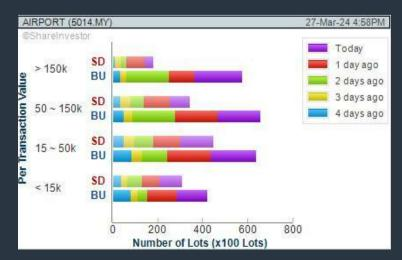


MALAYSIA AIRPORTS HOLDINGS BERHAD (5014)

C² Chart







Disclaimer: The information on this page is provided as a service to readers. It does not constitute financial advice and/or any investment recommendations. Past performance is not indicative of future



Profit & Loss Balance Sheet Cash Flow Statement Technical of Brokers' Charting Call

Financial Analysis

Statement

Dividend Analysis

Intrinsic Value Calculator

FactSheet

- Key Stock Information
- Ownership
- Consensus Estimates
- Annual Report
- Historical Price
- Insider Trades

What's new on WebPro (Stable Release 12.1.0)

In our effort to keep our platform at the forefront of trading technology, we have added on some new features onto our C2 Chart in WebPro

ADDITIONAL NEW FEATURES:

- Anchor selector for AVWAP, PVAT, and PAV indicators
- Volume profile indicator by date range
- Moving Average Cross indicator
- Guppy Multiple Moving Average (GMMA) indicator
- GoNoGo Trend Signal indicators
- SignallQ

So what are you waiting for? Head to our platform today and check out our new trading chart features and indicators. We're confident that you'll love the improvements we've made and that they'll help you become a more successful trader.

Click here to start your 9 days FREE trial (Valued at RM10)





Price & Volume Distribution Charts (Over 3 trading days as at Wednesday)

Technical Analysis

DEFINITION: Stocks with Technical Analysis showing Bullish Momentum and Price Uptrend

CHART GUIDE: Volume Distribution Chart is a statistical interpretation of the current sentiment on each stock in graphical format. The highest bar categorized as >150k is likely to be traded by institutions or super dealers, while the lowest bar categorized as <15k usually represents retail investors. "Buy Up" refers to more buyers snatching up the lots queued at selling price. "Sell Down" refers to sellers selling their shares to the buying queue.

SHARFINVESTOR **WEBPR** step-by-step

ShareInvestor WebPro > Screener > Market Screener (FA & TA) >

select BURSA > add criteria

- > click Add Criteria
- Fundamental Analysis Conditions tab >select (i) Revenue
- · Technical Analysis Conditions tab select (ii) Moving Average
- Technical Analysis Conditions tab select (iii) Average Volume Prices & Other Conditions tab > select (iv) Last Done Price
- Technical Analysis Conditions tab select (v) Moving Average
- Technical Analysis Conditions tab select (v) Moving Average

B. Conditions

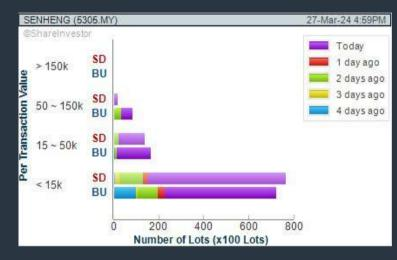
- 1. Revenue select (more than) type (1) for the past select (1) financial
- 2. Moving Average Below Close select (MA) type (20) below close price for type (1) days
- 3. Average Volume type (5) days average volume type (10000) lots 4. Last Done Price - select (more than) type (0.3)
- 5. Moving Average Below Close select (MA) type (10) below close
- 6. Moving Average Bullish Crossover select (MA) type (5) crossed above select (MA) type (10)
- > click Save Template > Create New Template type (Non-Shariah Up-Trending Stocks) > click Create Click Save Template As > select Non-Shariah Up Trending
- > click Screen Now (may take a few minutes) Sort By: Select (Vol) Select (Desc)
- Mouse over stock name > Charts > click C2 Charts tab

SENHENG NEW RETAIL BERHAD (5305)

C² Chart



Analysis

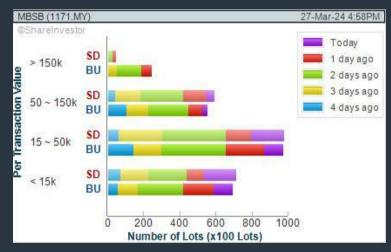


MALAYSIA BUILDING SOCIETY BERHAD (1171)

C² Chart





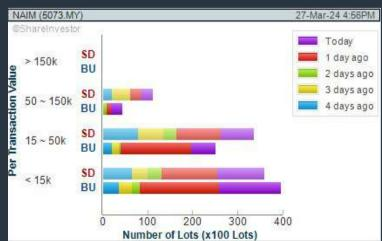


NAIM HOLDINGS BERHAD (5073)

C² Chart







Disclaimer: The information on this page is provided as a service to readers. It does not constitute financial advice and/or any investment recommendations. Past performance is not indicative of future

MAKE BETTER TRADING STRATEGIES

SHAREINVESTOR

STATION



8 Markets Data

▶ Get access to data from Bursa, NYSE, Nasdag, HKEX, SGX, IDX, SET & ASX

Intraday Data

- Market Depth
- ▶ Trade Summary Matrix & Chart
- Times & Sales
- Intraday Market Ticker

Market Screener

- ▶ 96 criteria ranging from FA. TA, Consensus Estimate
- Real-time Data

Dynamic Chart

- ▶ Candlestick Pattern Recognition
- ▶ 111 Indicators

0

- ▶ 39 Drawing Tools
- ▶ Performance Comparison Chart

Power Frame

 Combining few Dynamic Charts together with intraday information in one frame

Technical Analysis

Fundamental Analysis

Financial Analysis Statement

- Profit & Loss
- Balance Sheet
- Cash Flow Statement
- More than 20 Financial Ratios
- Dividend Analysis

Start your 18 days FREE trial now (Valued at RM82)



FactSheet

- Key Stock Information
- Ownership
- Consensus Estimates
- Annual Report
- Historical Price
- Insider Trades





Price & Total Shareholder Return (as at Wednesday)

Fundamental Analysis

DEFINITION: Share price of a company trading at a lower price as compared to its fundamentals (FA) such as financial performance and dividend, allowing it to be attractive to value investors.

CHART GUIDE: Total Shareholder Return (TSR) combines share price appreciation and dividend distributions paid to show the total return to the shareholder expressed as a percentage.



ShareInvestor WebPro > Screener > Market Screener (FA & TA) >

select BURSA > add criteria

- > click Add Criteria
- Fundamental Analysis Conditions tab (i) Price Earnings Ratio
- · Fundamental Analysis Conditions tab >select (ii) CAGR of Net Earn-
- Fundamental Analysis Conditions tab >select (iii) Net Debt To Equity • Fundamental Analysis Conditions tab >select (iv) Return On Equity

B. Conditions

- 1. Price Earnings Ratio select (less than) type (15) times now 2. CAGR of Net Earnings - select (more than) type (10) % for the past type (3) financial year(s)
- 3. Net Debt To Equity select (less than) type (1) for the past
- select (1) financial year(s)
- 4. Return On Equity (ROE) select (more than) type (10) % for the past select (1) financial year(s)
- > click Save Template > Create New Template type (Value Stock) > click Create
- > click Save Template as > select Value Companies >
- > click Screen Now (may take a few minutes)
- Sort by: Select (PE Ratio) Select (Ascending) > Mouse over stock name > Factsheet > looking for
- Total Shareholder Return
- > Mouse over stock name > Charts > click C2 Charts tab

SYNERGY HOUSE BERHAD (0279)

C² Chart



Analysis



SUNMOW HOLDING BERHAD (03050)

C² Chart







TEO SENG CAPITAL BERHAD (7252)

C² Chart





TEOSENG (72	52.MY)				
Period		Dividend Capital Received Appreciation		Total Shareholder Return	
	5 Days	181	-0.090	1	4.65 %
Short Term Return	10 Days	*	+0.077		+4.25 %
	20 Days	×	-0.337	•	-15.13 %
	3 Months	8	+0.343	-	+22.17 %
Medium Term Return	6 Months	8	+0.826		+77,63 %
	1 Year	8	+1.092		+136,84%
	2 Years	*	+1.126		+147,38%
Long Term Return	3 Years	×	+1.112		+142.93%
	5 Years	0.035	+0.717		+68.37 %
Annualised Return	Annualised	8	*		+10.98 %

Disclaimer: The information on this page is provided as a service to readers. It does not constitute financial advice and/or any investment recommendations. Past performance is not indicative of future









The Gardens Mall, Mid Valley City, Lot S-236 & 237 Lingkaran Syed Putra, 59200 Kuala Lumpur T. +603 2282 9088 | living@xtrafurniture.com | xtrafurniture.com
• XTRAfurniture | • xtrafurnituremsia



Price & Total Shareholder Return (as at Wednesday)

Fundamental Analysis

DEFINITION: Company revenue is growing and making good quality of earnings with positive Free Cash Flow.

CHART GUIDE: Total Shareholder Return (TSR) combines share price appreciation and distributions paid to show the total return to the shareholder expressed as a percentage.



ShareInvestor WebPro > Screener > Market Screener (FA & TA) > select BURSA > add criteria

- A.Criteria
- 1.Fundamental Analysis Conditions tab >select (i) Free Cash Flow, (ii) Revenue Growth, (iii) Gross Profit (Earnings) Margin, (iv) Quality of Earnings, (v) Total Shareholder Returns,
- > click Add Criteria
- 2. Fundamental Analysis Conditions tab > select (vi) Total Shareholder Returns
- > click Add Criteria

B.Conditions (Criteria Filters)

- 1.Free Cash Flow select (more than) type (1) for the past select (1) financial year(s)
- 2. Revenue Growth select (more than) type (1) for the past select (1) financial year(s)
- 3.Gross Profit (Earnings) Margin select (more than) type (30) % for the past select (1) financial year(s)
- 4.Quality of Earnings select (more than) type (1) for the past select (1) financial year(s) 5.Total Shareholder Return - - select (more than) type (5) % for the
- past select (3) financial year(s)
- 6. Total Shareholder Return - select (more than) type (5) % for the past select (5) financial year(s)
- > click Save Template > Create New Template type (Growth Companies) > click Create
- > click Save Template as > select Growth Companies > click Save
- > click Screen Now (may take a few minutes)
- > Sort By: Select (Revenue Growth) Select (Desc)
- > Mouse over stock name > Factsheet > looking for **Total Shareholder Return**

MALAYSIA AIRPORTS HOLDINGS BERHAD (5014)







SL INNOVATION CAPITAL BERHAD (03008)





LIC (03008.M	Y)				
Period		Dividend Capital Received Appreciation		Total Shareholder Return	
	5 Days	34	180	To the state of th	
Short Term Return	10 Days	- 4	(4)	-	
	20 Days	74	(9)	w.	
3 Months Medium Term Return 6 Months	3 Months	á	ike.	- L	
	6 Worths	9.7	de,		
	1 Year	1/2	+0.250	+71.79	
	2 Years	12	+0.265	+65.43	
Long Term Return	3 Years	194	+0.265	+65.43	
	5 Years	0.015	+0.250	+63.10	
Annualised Return	Annualised	19	180	+10.28	

EDARAN BERHAD (5036)





EDARAN (5036.MY)					
Period		Dividend Capital Received Appreciation		Total Shareholder Return	
5 Days	5 Days	2	-0.130		-9,92 %
Short Term Return	10 Days	2	-0.050	1	4.07 %
	20 Days	×	-0.170		-12.59 %
Medium Term Return 6	3 Months	8	+0:330		+38.82%
	6 Months	*	+0.655		+124,76 %
	1 Year	*	+1.670		+131.37 %
	2 Years		40 525		+80,15%
Long Term Return	3 Years	0.035	+9.710		+158.51 %
	5 Years	0.653	+0.630		+124.18 %
Annualised Return	Annualised	2	8		+17.52%

Disclaimer: The information on this page is provided as a service to readers. It does not constitute financial advice and/or any investment recommendations. Past performance is not indicative of future



Price & Total Shareholder Return (as at Wednesday)

Fundamental Analysis

DEFINITION: Company is paying out dividend with low or moderate leverage.

CHART GUIDE: Total Shareholder Return (TSR) combines share price appreciation and distributions paid to show the total return to the shareholder expressed as a percentage.





ShareInvestor WebPro > Screener > Market Screener (FA & TA) > select BURSA > add criteria

A. Criteria

- > click Add Criteria
- Fundamental Analysis Conditions tab >select (i) Dividend Yield Fundamental Analysis Conditions tab >select (ii) Dividend Payout
- (Historical) Fundamental Analysis Conditions tab >select (iii) Total Debt To
- Equity Fundamental Analysis Conditions tab >select (iv) Total Share
- Fundamental Analysis Conditions tab >select (v) Total Share-
- holder Returns Fundamental Analysis Conditions tab / >select (vi) CAGR of
- Fundamental Analysis Conditions tab >select (vii) CAGR of Dividend Per Share

B. Conditions (Criteria Filters)

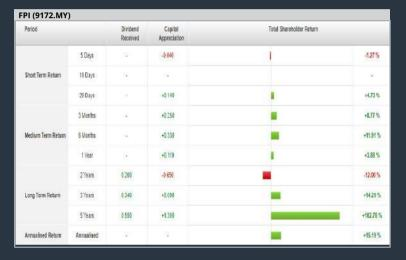
- 1. Dividend Yield select (more than) type (1) % for the past select (1)
- 2. Dividend Payout (Historical) select (between) type (0.5) to type (1) times for the past select (1) financial year(s)
- 3. Total Debt to Equity select (less than) type (1) for the past select (1) financial year(s)
- 4. Total Shareholder Return - select (more than) type (5) % for the past select (3) financial year(s)
- 5. Total Shareholder Return - select (more than) type (5) % for the
- past select (5) financial year(s)
- 6. CAGR of Dividend Per Share - select (less than) type
- (30) % for the past select (5) financial year(s) 7. CAGR of Dividend Per Share – select (more than) type (1) % for the past select (5) financial year(s)
- > click Save Template > Create New Template type (Dividend Companies) > click Create
- > click Save Template as > select Dividend Companies >
- > click Screen Now (may take a few minutes)
- > Sort By: Select (Dividend Yield) Select (Desc)
- > Mouse over stock name > Factsheet > looking for
- Total Shareholder Return

FORMOSA PROSONIC INDUSTRIES (9172)

C² Chart



Analysis



BERMAZ AUTO BERHAD (5248)

C² Chart





Period		Dividend Capital Received Appreciation		Total Shareholder Return	
	5 Days	12	+0.030	l .	+1.27 %
Short Term Return	10 Days	12	-D 090	11	-3.63 %
	20 Days		-0.050	1	2.06 %
3 Months	3 Months	(12	-0.060		-2.45 %
Medium Term Return	6 Months	-	-0.090		3.63%
	1 Year	-	+0.207		+9.48 %
	2 Years	0.023	+0 676		+40.78 %
Long Term Return	3 Years	0.090	+1.032	N a	+82.62 %
	5 Years	0.332	+0.269	4	+28.34 %
Annualised Return	Annualised	19	183		+5.12 %

UCHI TECHNOLOGIES BERHAD (7100)

C² Chart





Period		Dividend Received	Capital Appreciation	Total Shareholder Return	
	5 Days	(2)	+0.030	ļ	+0.78 5
Short Term Return	10 Days	4	-0.040		-1.03 5
	20 Days	4	-0.240		-5.86 %
3 W	3 Wonths	4	+0.170		+4.61 5
Medium Term Return	6 Months	84	+0.450	-	+13.20
	1 Year	(4	+0.716		+22.38
	2 Years	0.110	+0.923		+35.17
Long Term Return	3 Years	0.295	+0.746		+33.43
	5 Years	0.600	+1.180		+65.19
Annualised Return	Annualised	- 84	181		+10.56

Disclaimer: The information on this page is provided as a service to readers. It does not constitute financial advice and/or any investment recommendations. Past performance is not indicative of future

BROKERS' CALL

FRIDAY MARCH 29 2024 Invest | 18

Week: 22 March 2024 - 27 March 2024



AMINVESTMENT BANK	See More	Call	Target Price	Release Date
AWIINVESTWEINT DANK	See More			
Astro Malaysia Holdings Berhad (6399)		SELL	RM0.25	22 Mar 2024
Sunway Construction Berhad (6777)		BUY	RM3.59	22 Mar 2024
Bermaz Auto Berhad (5248)		BUY	RM3.42	25 Mar 2024
MyNews Holdings Berhad (5275)		BUY	RM0.65	26 Mar 2024
APEX	See More	Call	Target Price	Release Date
Kim Loong Resources Berhad (5027)		HOLD	RM2.05	27 Mar 2024
BIMB SECURITIES SDN BHD	See More	Call	Target Price	Release Date
Sunway Construction Berhad (6777)		BUY	RM3.19	22 Mar 2024
Sapura Energy Berhad (5218)		TRADING BUY	RM0.06	26 Mar 2024
KENANGA	See More	Call	Target Price	Release Date
Velesto Energy Berhad (5243)		OUTPERFORM	RM0.34	25 Mar 2024
Yinson Holdings Berhad (7293)		OUTPERFORM	RM3.41	25 Mar 2024
Scientex Berhad (4731)		MARKET PERFORM	RM3.68	27 Mar 2024
United Malacca Berhad (2593)		OUTPERFORM	RM6.00	27 Mar 2024
MIDF	See More	Call	Target Price	Release Date
Eco World Development Group Berhad (8	3206)	NEUTRAL	RM1.51	22 Mar 2024
Sunway Construction Group Berhad (526	53)	NEUTRAL	RM2.86	22 Mar 2024
Glomac Berhad (5020)		BUY	RM0.43	27 Mar 2024
UOB KAYHIAN	See More	Call	Target Price	Release Date
Gas Malaysia Berhad (5209)		HOLD	RM3.25	26 Mar 2024
MyNews Holdings Berhad (5275)		HOLD	RM0.48	26 Mar 2024
Sapura Energy Berhad (5218)		SELL	RM0.02	26 Mar 2024
Sime Darby Property Berhad (5288)		BUY	RM1.17	26 Mar 2024

LONG COMPANIES

FRIDAY MARCH 29 2024 Invest | 1

DEFINITION: Top 8 stocks with Technical Analysis plus Pattern Matching by 60 pre-defined indicators by the system showing a higher probability of bullish sentiment on the share price.



ShareInvestor WebPro > Screener > Predefined TA Screens > select market BURSA > Most Long Signals > click Scan Results or mouse over each company



TCS GROUP HOLDINGS BERHAD (0221.MY)

TCS

Price updated at 27 Mar 2024 17:30

Last: 0.185	Change: -0.010	Volume: 64,394
Last: U. 165	Change (%): -5.13	Range: 0.180 - 0.205

TA Scanner Results based on historical data up to 27 Mar 2024

Condition	Signal	Explanation
Accumulation Distribution: Bullish Accumulation Distribution	Long	Accumulation distribution increasing for the last 7 days
Bollinger Band: Bullish Long Term Volatility Breakout and Trending	Long	 Close price above upper bollinger band(33,1). Volume above average volume(50). Average volume(50) is above 300,000.
Bollinger Band: Bullish Short Term Volatility Breakout and Trending	Long	 Close price above upper bollinger band(33,1). Volume above average volume(10). Average volume(10) is above 300,000.
Bollinger Band: High Above Upper Bollinger Band	Neutral	 High above upper bollinger band(14,2). Average volume(5) is above 100,000.
CCI: Bearish CCI Overbought And Reversing	Short	1. CCI(26) above 100 and CCI(26) 1 day ago increasing for the last 3 days. 2. CCI(26) below CCI(26) 1 day ago
Donchian Channels: High Above Upper Donchian Channels	Long	High crossed above the upper Donchian Channel(14,4)
MA: Short Term Bullish Moving Average Crossover	Long	MA(10) crossed above MA(15) within the last 1 day.
Parabolic SAR: Bearish Parabolic SAR Reversal	Neutral	 Parabolic SAR 1 day ago above close price 1 day ago for the last 5 days. Parabolic SAR below close price
RSI: Short Term RSI 50 Bullish Crossover	Long	1. RSI(20) crossed above 50 within the last 1 day and RSI(20) 1 day ago below 50 for the last 5 days. 2. Volume above average volume(125). 3. Average volume(5) is above 100,000.
Volume: Volume Spike	Long	 Volume is more than 500% above average volume(10). Volume above 200000. Close price above 0.10



MTAG GROUP BERHAD (0213)

MTAG

Price updated at 27 Mar 2024 17:30

	Change: -	Volume: 19,741
Last: 0.455	Change (%): -	Range: 0.450 - 0.460

TA Scanner Results based on historical data up to 27 Mar 2024

Condition	Signal	Explanation
Bollinger Band: Bullish Long Term Volatility Breakout and Trending	Long	 Close price above upper bollinger band(33,1). Volume above average volume(50). Average volume(50) is above 300,000.
Bollinger Band: Bullish Short Term Volatility Breakout and Trending	Long	 Close price above upper bollinger band(33,1). Volume above average volume(10). Average volume(10) is above 300,000.
Bollinger Band: High Above Upper Bollinger Band	Neutral	 High above upper bollinger band(14,2). Average volume(5) is above 100,000.
Donchian Channels: High Above Upper Donchian Channels	Long	High crossed above the upper Donchian Channel(14,4)
MA: Short Term Bullish Moving Average Crossover	Long	MA(10) crossed above MA(15) within the last 1 day.
Parabolic SAR: Bearish Parabolic SAR Reversal	Neutral	Parabolic SAR 1 day ago above close price 1 day ago for the last 5 days. Parabolic SAR below close price
RSI: Short Term RSI 50 Bullish Crossover	Long	1. RSI(20) crossed above 50 within the last 1 day and RSI(20) 1 day ago below 50 for the last 5 days. 2. Volume above average volume(125). 3. Average volume(5) is above 100,000.

M.

SP SETIA BERHAD (8664.MY)

SPSETIA

Price updated at 27 Mar 2024 17:31

	Change: -	Volume: 735,653
Last: 1.420	Change (%): -	Range: 1.380 - 1.480

TA Scanner Results based on historical data up to 27 Mar 2024

Condition	Signal	Explanation
Accumulation Distribution: Bullish Accumulation Distribution	Long	Accumulation distribution increasing for the last 7 days
Bollinger Band: High Above Upper Bollinger Band	Neutral	 High above upper bollinger band(14,2). Average volume(5) is above 100,000.
MACD: Overbought	Short	 MACD Histogram(12,26,9) reached a new 6 month high. MACD Histogram(12,26,9) has been above 0 for the last 3 weeks.
Price: Consecutive Days Gains	Long	 Close price has been increasing over the last 5 days. Average volume(5) above 100,000.
Price: New 52 Week High	Long	 Stock reach a new 52 week high. Average volume(30) is above 50000.
RSI: RSI Overbought	Short	 RSI(20) is above 80. RSI(20) is increasing for the last 3 days. Stock has more than 75 days of historical data.
Volume: 10 Days large value Buy Up trade	Long	 1. 150K value Buy Up greater than Sell Down by 20% for 10 days. 2. 50K-100K value Buy Up greater than Sell Down by 20% for 10 days. 3. Average volume(10) is above 1000000
Volume: 5 Days large value Buy Up trade	Long	 1. 150K value Buy Up greater than Sell Down by 20% for 5 days. 2. 50K-100K value Buy Up greater than Sell Down by 20% for 5 days. 3. Average volume(10) is above 1000000
Volume: Consecutive Days Of Increasing Average Volume	Long	 Average Volume(20) has been increasing over the last 2 weeks. Average volume(20) is above 100000
Williams %R: Bearish Williams %R	Short	1. Williams %R(26) between 0 and -20. 2. Average volume(5) is above 100,000.



PROGRESSIVE IMPACT CORPORATION (7201)

PICORP

Price updated at 27 Mar 2024 17:31

Last: 0.080 Change: -0.010	Change: -0.010	Volume: 45,308
Last: U.UOU	Change (%): -11.11	Range: 0.075 - 0.090

TA Scanner Results based on historical data up to 27 Mar 2024			
Condition	Signal	Explanation	
Bollinger Band: Bullish Long Term Volatility Breakout and Trending	Long	 Close price above upper bollinger band(33,1). Volume above average volume(50). Average volume(50) is above 300,000. 	
Bollinger Band: Bullish Short Term Volatility Breakout and Trending	Long	 Close price above upper bollinger band(33,1). Volume above average volume(10). Average volume(10) is above 300,000. 	
Bollinger Band: High Above Upper Bollinger Band	Neutral	 High above upper bollinger band(14,2). Average volume(5) is above 100,000. 	
CCI: Bearish CCI Overbought And Reversing	Short	1. CCI(26) above 100 and CCI(26) 1 day ago increasing for the last 3 days. 2. CCI(26) below CCI(26) 1 day ago	
DM: Bullish Directional Movement	Long	-DI(14) crossed below +DI(14)	
Donchian Channels: High Above Upper Donchian Channels	Long	High crossed above the upper Donchian Channel(14,4)	
MACD: Bullish MACD Crossover	Long	1. MACD(12,26) diff line crossed above the MACD(12,26) signal line. 2. MACD Histogram(12,26) is above 0.	
Parabolic SAR: Bearish Parabolic SAR Reversal	Neutral	Parabolic SAR 1 day ago above close price 1 day ago for the last 5 days. Parabolic SAR below close price	
RSI: Short Term RSI 50 Bullish Crossover	Long	1. RSI(20) crossed above 50 within the last 1 day and RSI(20) 1 day ago below 50 for the last 5 days. 2. Volume above average volume(125). 3. Average volume(5) is above 100,000.	





BERJAYA FOOD BERHAD (5196.MY)

BJFOOD

Price updated at 27 Mar 2024 17:31

Last: 0.590	Change: +0.010	Volume: 31,584
Last: 0.390	Change (%): +1.72	Range: 0.570 - 0.590

TA Scanner Results based on historical data up to 27 Mar 2024

TA Scarrier Results based of Historical data up to 27 Mai 2024			
Condition	Signal	Explanation	
Bollinger Band: Bullish Long Term Volatility Breakout and Trending	Long	 Close price above upper bollinger band(33,1). Volume above average volume(50). Average volume(50) is above 300,000. 	
Bollinger Band: Bullish Short Term Volatility Breakout and Trending	Long	 Close price above upper bollinger band(33,1). Volume above average volume(10). Average volume(10) is above 300,000. 	
Bollinger Band: High Above Upper Bollinger Band	Neutral	 High above upper bollinger band(14,2). Average volume(5) is above 100,000. 	
DM: Bullish Directional Movement	Long	-DI(14) crossed below +DI(14)	
Donchian Channels: High Above Upper Donchian Channels	Long	High crossed above the upper Donchian Channel(14,4)	
RSI: Short Term RSI 50 Bullish Crossover	Long	1. RSI(20) crossed above 50 within the last 1 day and RSI(20) 1 day ago below 50 for the last 5 days. 2. Volume above average volume(125). 3. Average volume(5) is above 100,000.	
Volume: 10 Days large value Buy Up trade	Long	 1. 150K value Buy Up greater than Sell Down by 20% for 10 days. 2. 50K-100K value Buy Up greater than Sell Down by 20% for 10 days. 3. Average volume(10) is above 1000000 	
Volume: 5 Days large value Buy Up trade	Long	 1. 150K value Buy Up greater than Sell Down by 20% for 5 days. 2. 50K-100K value Buy Up greater than Sell Down by 20% for 5 days. 3. Average volume(10) is above 1000000 	
Williams %R: Bearish Williams %R	Short	 Williams %R(26) between 0 and -20. Average volume(5) is above 100,000. 	



DRB-HICOM BERHAD (1619.MY)

DRBHCOM

Price updated at 27 Mar 2024 17:31

Last: 1.460	Change: +0.030	Volume: 57,888
Last: 1.400	Change (%): +2.10	Range: 1.420 - 1.480

TA Scanner Results based on historical data up to 27 Mar 2024

Condition	Signal	Explanation
Bollinger Band: Bullish Long Term Volatility Breakout and Trending	Long	1. Close price above upper bollinger band(33,1). 2. Volume above average volume(50). 3. Average volume(50) is above 300,000.
Bollinger Band: Bullish Short Term Volatility Breakout and Trending	Long	 Close price above upper bollinger band(33,1). Volume above average volume(10). Average volume(10) is above 300,000.
Bollinger Band: High Above Upper Bollinger Band	Neutral	 High above upper bollinger band(14,2). Average volume(5) is above 100,000.
Donchian Channels: High Above Upper Donchian Channels	Long	High crossed above the upper Donchian Channel (14,4)
Volume: 10 Days large value Buy Up trade	Long	1. 150K value Buy Up greater than Sell Down by 20% for 10 days. 2. 50K-100K value Buy Up greater than Sell Down by 20% for 10 days. 3. Average volume(10) is above 1000000
Volume: 5 Days large value Buy Up trade	Long	1. 150K value Buy Up greater than Sell Down by 20% for 5 days. 2. 50K-100K value Buy Up greater than Sell Down by 20% for 5 days. 3. Average volume(10) is above 1000000



MAHSING

Price updated at 27 Mar 2024 17:31

Last: 1.240	Change: +0.050	Volume: 325,454	
Last: 1.240	Change (%): +4.20	Range: 1.190 - 1.260	

TA Scanner Results based on historical data up to 27 Mar 2024

Condition Signal Explanation				
Accumulation Distribution: Bullish Accumulation Distribution	Long	Accumulation distribution increasing for the last 7 days		
Bollinger Band: High Above Upper Bollinger Band	Neutral	 High above upper bollinger band(14,2). Average volume(5) is above 100,000. 		
MACD: Overbought	Short	 MACD Histogram(12,26,9) reached a new 6 month high. MACD Histogram(12,26,9) has been above 0 for the last 3 weeks. 		
Price: Consecutive Days Gains	Long	 Close price has been increasing over the last 5 days. Average volume(5) above 100,000. 		
Price: New 52 Week High	Long	 Stock reach a new 52 week high. Average volume(30) is above 50000. 		
RSI: RSI Overbought	Short	 RSI(20) is above 80. RSI(20) is increasing for the last 3 days. Stock has more than 75 days of historical data. 		
Volume: 10 Days large value Buy Up trade	Long	1. 150K value Buy Up greater than Sell Down by 20% for 10 days. 2. 50K-100K value Buy Up greater than Sell Down by 20% for 10 days. 3. Average volume(10) is above 1000000		
Volume: 5 Days large value Buy Up trade	Long	1. 150K value Buy Up greater than Sell Down by 20% for 5 days. 2. 50K-100K value Buy Up greater than Sell Down by 20% for 5 days. 3. Average volume(10) is above 1000000		
Williams %R: Bearish Williams %R	Short	1. Williams %R(26) between 0 and -20. 2. Average volume(5) is above 100,000.		



OPENSYS (M) BERHAD (0040.MY)

OPENSYS

Price updated at 27 Mar 2024 17:31

Last: 0.400	Change: -0.005	Volume: 36,243	
Last: 0.400	Change (%): -1.25	Range: 0.395 - 0.410	

TA Scanner Results based on historical data up to 27 Mar 2024

TA Scarrier Results based of Historical data up to 27 Mai 2024						
Condition	Signal	Explanation				
Bollinger Band: High Above Upper Bollinger Band	Neutral	 High above upper bollinger band(14,2). Average volume(5) is above 100,000. 				
Candlestick: Bullish Engulfing	Long	Bullish: Engulfing				
Donchian Channels: High Above Upper Donchian Channels	Long	High crossed above the upper Donchian Channel(14,4)				
Price: New 52 Week High	Long	 Stock reach a new 52 week high. Average volume(30) is above 50000. 				
Volume: Consecutive Days Of Increasing Average Volume	Long	 Average Volume(20) has been increasing over the last 2 weeks. Average volume(20) is above 100000 				
Williams %R: Bearish Williams %R	Short	1. Williams %R(26) between 0 and -20. 2. Average volume(5) is above 100,000.				

Disclaimer: The information on this page is provided as a service to readers. It does not constitute financial advice and/or any investment recommendations. Past performance is not indicative of future results. We assume no liability for damages resulting from or arising out of the use of such information. It would be best if you did your own research to make your personal investment decisions wisely or consult a licenced investment advisor.





Non-Executive Director

He has been associated with the Sumurwang Group for many years charting the path for its manufacturing arm, firstly under Dreamland Holdings Berhad and the subsequent acquisition of I-Berhad.

Before that, he was with PA Management Consulting for a decade where he was the Director of Studies for the Cranfield PA MBA Programme in Malaysia.

Educated at the Royal Military College, Dato' Eu has an engineering degree from the University of Glasgow, and a MBA from the University of Bradford, UK.

Is EKSONS a value trap?

SUMMARY

- **Eksons Corporation Berhad (Eksons or the Group)** (EKSONS:9016MY) ceased its plywood operations in Jan 2023, leaving property development as its sole ongoing operation. But there is currently no ongoing property development project.
- Eksons trades significantly below its Graham Net Net value, indicating a substantial margin of safety.
- But it is currently holding RM274 million or 2/3 of its total assets in cash. With no significant operations beyond cash holdings, Eksons is a cash value trap.

INVESTMENT THESIS

In Jan 2023, Eksons ceased its plywood operations. The Group is thus left with property development as the ongoing operation. But there is currently no ongoing development project. The Group is just selling off its inventory of completed units. However, the Group is cash-rich with RM274 million in cash or cash equivalent (investment securities) as of Dec 2023. It does not look like this will be returned to shareholders and is probably earmarked for new business opportunities.

Eksons was trading at RM0.51 per share (14 March 2024) compared to its Graham Net Net of RM2.10 per share (end Dec 2023). There is a sufficient margin of safety. However, without significant operations, the Group is essentially a cash-holding company. Based on several criteria, I assessed Eksons as a cash value trap.

COMPANY BACKGROUND

The present form of Eksons came from the restructuring of Chongai Corp Bhd in 2000. This switched Eksons' core business to plywood production. For many years, the manufacturing and sale of sawn timber, veneer, and plywood was the main revenue and profit contributor. Then in 2006, Eksons ventured into property development via a joint venture to develop a 55-acre site (The Atmosphere project). Revenue from this sector was first reported in its 2008 Annual Report.

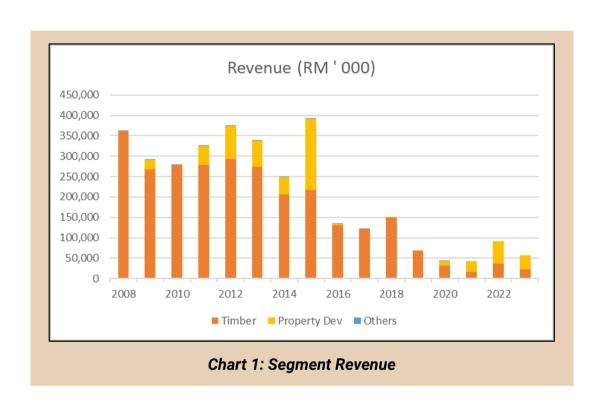
Over the next couple of years, revenue came from 2 major business segments:

- · Timber covering the manufacturing and sale of sawn timber, veneer, and plywood.
- · Property development.

However, the timber business started to decline in 2013 such that in its 2023 Annual Report, Eksons stated that it had ceased its plywood (timber) operations in Jan 2023.

Chart 1 shows the revenue trends since 2008. You can see that the property development revenue grew from 2008 to peak in 2015. This growth masked the declining revenue from the timber

business. When the contribution from property development declined significantly from 2016, there was a very significant decline in Eksons' revenue. Thus by 2023, its revenue was only 16% of that in 2008.



TIMBER

In the mid-2000s, the Timber segment was the core business. At its peak in 2007/08, this segment had an average annual revenue of RM345 million with about 15% return on the shareholders' funds utilized by the segment. The business started to go downhill due to both a decline in the international price for plywood and increased costs. There was also a log supply problem such that it had to operate below optimal levels for many years.

Log supply has been a major challenge for Eksons partly due to bad weather for some years and partly due to the reduction in logging activities. The log supply problem is also due to the national policy of reducing the natural forest logging areas. Eksons is a stand-alone mid-stream player, unlike some other Malaysian timber groups with integrated upstream and midstream operations. Eksons thus has to purchase logs. When there were log supply problems nationally, Eksons which did not have any upstream operations was badly impacted. And I suspect that this was the key reason for Eksons to exit the timber business.

PROPERTY DEVELOPMENT

Eksons' property development track record centred on 2 projects – The Atmosphere and Affiniti Residence. The Atmosphere was started via separate joint ventures with the project manager and the landowner to overcome the expertise issue and minimize start-up costs. Then in 2008/10 the Group acquired The Atmosphere's land to cap the land cost. In 2009, the Group successfully launched the shop offices and boulevard shops component of The Atmosphere. The final phase of this project was completed and handed over in 2015.

The Affiniti Residence is a RM155 million gross development value project comprising 23 Grand Villas and 70 Duplex Villas that was originally planned to be launched in 2016. Unfortunately, the Malaysian property market started to turn soft in 2014/15. This affected not only the sales of units in The Atmosphere but also led to the re-timing of the Affinity Residences launch to 2018. Vacant possession for the Affiniti Residence was only delivered in Jan 2023. Although these 2 projects have been completed, the company has yet to announce any new development project.

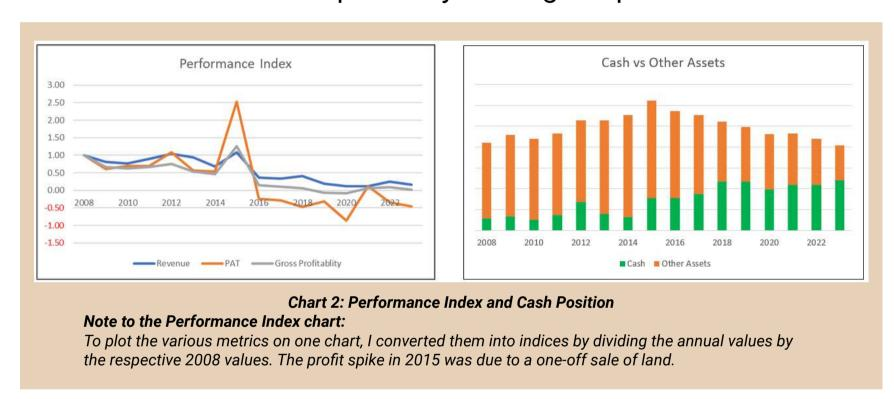


OPERATING

You can see from the left part of Chart 2 that the performance of Eksons has been deteriorating over the past 16 years.

- Post-2015, except for 2021, the Group incurred losses every year.
- The profit in 2021 was not from the operations. Rather it was due to a gain from investment securities and a reversal of allowances.

I would not consider the past 16 years a good performance.



Eksons today is no longer an operating company. It had ceased the timber operations and completed its property development projects. Although the company has about 67 acres of development land in Negri Sembilan on its books, there has not been any news about developing this parcel. Property development is a long-term activity. So even if Eksons develops this land, it will be another 2 or 3 years before we see income being recognized. In the immediate term, revenue would come from the sales of its RM81 million inventory (end Dec 2023) of timber and completed properties.

Eksons is holding onto RM274 million in cash and short-term investments as of end Dec 2023. This is equal to 2/3 of its total assets. This cash position is mainly the result of winding down the timber business over the past decade. As can be seen from the right part of Chart 2, the proportion of cash compared to other assets grew significantly from 2015.

You can get also a sense of the growth by comparing the cash flow from operations with the cash generated by changes in the working capital.

- From FYE 2015 to FYE 2023, Eksons generated RM224 million from the cash flow from operations. The corresponding cash from changes in working capital was RM 119 million.
- During the same period, Eksons incurred a cumulative loss of RM16 million. In other words, the cash was not generated from the profits.

VALUATION

As a non-operating company, it is only sensible to value Eksons based on its Asset Value. As of the end of Dec 2023, Eksons has a book value of RM2.29 per share compared to the market price of RM0.51 per share (14 March 2024). But there is another more stringent basis to determine the Asset Value ie the Graham Net Net. This metric was made famous by Benjamin Graham, often described as the father of value investing. This is derived by deducting the total liabilities from the current assets. Many view this as a short-hand for a company's liquidation value. Eksons' Graham Net Net was RM2.10 per share as of Dec 2023. Compared to the market price, you would think that there is plenty of margin of safety.



But a significant part of this value is in cash. You have heard of the adage that "cash is king". However, cash can also be a value trap.

VALUE TRAP

A value trap occurs if you buy a company because it is cheap only to find out that the assets are not what you think they are and/or there is no future i.e. it is cheap for fundamental reasons. Eksons currently does not have any substantial business operations. It is essentially clearing stocks and holding onto cash while looking for new opportunities. And it has been looking for new opportunities for a long time.

The cash can make it seem like a good investment opportunity. However, several factors can turn it into a value trap:

- Capital Allocation: If management is unable to allocate the cash to generate returns for shareholders, the cash can become a liability rather than an asset.
- Transparency: Some companies may have undisclosed or unclear plans for their cash holdings. This makes it difficult for investors to assess the company's prospects.
- Erosion of purchasing power: If the cash is not invested to keep up with inflation, the purchasing power of that cash can decline, and shareholders may not benefit.
- · Dividend and share buyback: You may invest in a cash-rich company expecting it to distribute the excess cash. If the company does not have a clear policy or willingness to return cash to shareholders, your expectations will not be met.
- Market dynamics: External factors, such as changes in interest rates or shifts in market sentiment, can also impact the valuation.

I will show that Eksons falls into the cash-holding company category. To assess whether it is a value trap, I will assess its capital allocation strategy, and its plans for the cash. Apart from evaluating its transparency, I will also look at its track record in managing its cash reserves and generating returns.

CAPITAL ALLOCATION AND TRANSPARENCY

My assessment of Eksons is summarized in Table 1 where I have rated each criterion as Good, Average, and Poor. You can see that there were many more Poor-ratings compared to the Good-ratings. Refer to my original article for details of the assessment.

Criteria	Assessments
Financial health	Good
Business strategy	Poor
Historical performance	Poor
Return	Poor
Dividend and share buyback	Good
Risk management	Good
Transparency and communication	Poor
Peer comparison	Poor
Shareholders value creation	Poor

Table 1: Assessment of Capital allocation and transparency

INFLATION AND MARKET DYNAMICS

Over the past 2 decades, Malaysia's annual inflation rate seems to be between 2% to 4%. Over the past 12 years, Eksons' returns from the interests and dividends from the cash and investment securities averaged about 2.2%. Also, the Group reported a total fair value loss of about RM17 million during the same period.

Looking at the numbers, I would conclude that the Group had not been able to protect its cash from being eroded by inflation. I am not an economist so I would not forecast the direction of interest rates, forex, or other economic factors that affect cash purchasing power.

MANAGEMENT

Comparing the 2023 Annual Report with that of 2020, there was no change to the key players - Chairman, Deputy Executive Chairman, and MD. The Chairman and The Deputy Executive Chairman controlled about 59% of Eksons in 2023.

Given the above, I do not think that there will be any significant change in the way the Group is managed. I also do not expect changes in the way the cash is managed.

- It is unlikely that the cash would be returned to shareholders.
- The Group would still be cautious about new ventures.
- In terms of reporting, I do not expect more transparency or clarity in the Annual Reports.

IS EKSONS A VALUE TRAP?

If Eksons was an operating company, a margin of safety based on the Graham Net Net would mean that it is not a value trap. I have shown that the Group is an inventory-clearing and cash-holding company. As such you have to assess the value trap differently.

The table below summarizes my assessment of whether Eksons is a value trap from a cash-holding perspective. Based on this I would conclude that Eksons is a value trap.

Criteria	Assessment
Capital allocation	Poor
Transparency	Poor
Erosion of purchasing power	Poor
Dividends and share buyback	Good
Market dynamics	Poor

Table 2: Value trap assessment

This value trap assessment is on the basis that the purchasing power of cash would be eroded by inflation while waiting for management to look for new ventures.

- · It assumes that the cash would not be returned to shareholders.
- Management has been cautious in looking for new ventures and as such I do not expect the funds to be deployed quickly.
- Management has a good custodian track record in that the funds are not likely to be squandered away. However, they are not good investors that can generate high returns from investments in securities.
- There are no clear plans to use the cash to generate better returns.

I am a long-term value investor who has held onto stocks for more than 5 years. My analysis and valuation are from such a perspective. I consider quarterly results "noisy" and focus on long-term trends.

This article was re-purposed from <u>"Eksons is now a value</u> trap (Oct 2023)" which was first published on i4value.asia. Refer to the article for a more detailed fundamental analysis and valuation

UNLOCK THE SECRET OF WEALTH

DO YOU REALLY WANT TO MASTER VALUE INVESTING



SEE HOW TO GET HIGHER RETURNS WITH LOWER RISK



GOVT EYEING RM368B IN REALISED INVESTMENTS FOR NCER BY 2030 - PM

ccording to Prime Minister Datuk Seri Anwar Ibrahim, the government aims for the Northern Corridor Economic Region (NCER) to record RM367.8 billion in realised investments by 2030 through three new focus areas - advanced services, high value manufacturing and modern agriculture. NCER plans to become a worldclass economic and technological hub.

The two drivers of change that will support the plan are Environmental, Social and Governance (ESG) practices and applying digital usage. He said this when chairing the 31st Northern Corridor Implementation Authority (NCIA) meeting.

The meeting also discussed the "Facilitation@NCER" initiative to drive and realise investments in the corridor region. This will involve coordination with the Malaysian Investment Development Authority (MIDA) for ease of access to information, management of investment relationships, adjustment of services and use of the On-Track digital management platform.



The meeting was also attended by Deputy Prime Minister and Minister of Rural and Regional Development Datuk Seri Dr Ahmad Zahidi Hamidi as well as the relevant menteris besar as NCIA council members.

TRADE LAST MONTH **AMOUNTED TO** RM211.8 BILLION -**DOSIM**

ccording to Chief Statistician Malaysia Datuk Seri Dr Mohd Uzir Mahidin, Malaysia's total trade for February 2024 amounted to RM211.8 billion with exports and imports recorded RM111.3 billion and RM100.5 billion, respectively.

He said that exports were valued at RM111.3 billion in February 2024, decreased RM939.5 million (-0.8%) compared with the same month of the previous year. The decrease in exports was attributed to the lower exports in states and federal territories such as Penang (-RM2.2 billion), Kuala Lumpur (-RM1.2 billion), Johor (-RM658.5 million), Sabah (-RM368.4 million), Labuan (-RM343.7 million), Kelantan (-RM182.9 million), Malacca (-RM156.4 million), Negeri Sembilan (-RM139.8 million) and Perlis (-RM15.9 million).

However, exports in Sarawak increased by RM2.1 billion, Selangor



(+RM460.3 million), Perak (+RM446.2 million), Pahang (+RM390.8 million), Terengganu (+RM361.4 million) and Kedah (+RM234.6 million).

Penang remained as the top exporter with 28% share, followed by Johor (21.1%), Selangor (18.2%), Sarawak (10.6%) and Kuala Lumpur (4.3%).

By state, imports in February 2024 increased RM7.8 billion (+8.4%) compared with the same month in 2023. The increase in imports was attributed by the higher imports in Kuala Lumpur (+RM2.3 billion), Selangor (+RM1.2 billion), Penang (+RM1.1 billion), Negeri Sembilan (+RM1 billion), Kedah (+RM1 billion), Sarawak (+RM599.6 million), Johor (+RM426.9 million), Labuan (+RM285.4 million), Sabah (+RM281.6 million) and Perak (+RM155.7 million).

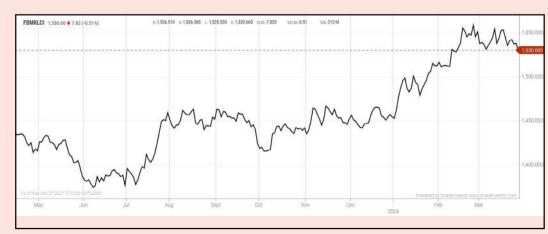
However, imports decreased in Malacca by RM621.5 million, Pahang (-RM171.8 million), Kelantan (-RM34.8 million), Perlis (-RM27.2 million) and Terengganu (-RM23.6 million).

Selangor continued to dominate Malaysia's imports with a share of 25.3%, followed by Johor (24.4%), Penang (20.9%), Kuala Lumpur (8.1%) and Kedah (5.6%).

EYE ON THE MARKETS

On Wednesday (27Mar), the Ringgit closed at 4.7310 against the USD and 3.5093 to the Sing Dollar. On Monday (25Mar), the FBM KLCI opened at 1540.23. As at Wednesday (27Mar) 5:00pm, the FBM KLCI closed down 9.63 points at 1530.60. Over in US, the overnight Dow Jones Industrial Average

closed up 47.29 points (+0.12%) to 39,807.37 whilst the NASDAQ shed 20.06 points (-0.12%) to 16,379.46.



KLCI 1 Year Chart

Invest |35

Over 5 trading days



- ShareInvestor WebPro (www.shareinvestor.com/my)
- Price > Stock Prices
 Select Market: NASDAQ / NYSE / IDX / SET / HKEX / SGX (One bourse at a time)
 select Stocks Tab

select Ranking Top Gainers or Top Losers (Over 5 Trading Days)
 Mouse over Column Layout > select Edit Customs > select Name > select Last Done Price > select 5 Days Change > select 52 Weeks High > select 52 Weeks Low > Mouse Over Column Layout > select Custom

NASDAQ (USD)

Top Gainers							
Name	Last Done	Change Over 5 Days	52 Weeks High	52 Weeks Low			
MICROSTRATEGY	1,704.560	+105.270	1,909.500	232.500			
CINTAS CORP	687.030	+44.870	704.840	438.590			
SHOCKWAVE MEDICAL INC	325.630	+40.370	327.730	157.000			
SUPER MICRO COMPUTER INC	1,010.030	+38.420	1,229.000	93.190			
KORRO BIO INC	90.000	+25.000	89.000	14.000			

lop Losers							
Name	Last Done	Change Over 5 Days	52 Weeks High	52 Weeks Low			
OLD DOMINION FREIGHT LINE INC	219.310	-225.510	452.340	295.800			
LULULEMON ATHLETICA INC	390.650	-88.190	516.390	314.220			
BOUNDLESS BIO INC	14.250	-45.720	60.000	22.000			
MERCADOLIBRE INC	1,511.960	-43.730	1,825.000	1,063.020			
COCA-COLA CONSOLIDATED INC	846.410	-37.800	961.910	519.140			

NYSE (USD)

Top Gainers							
Name	Last Done	Change Over 5 Days	52 Weeks High	52 Weeks Low			
BERKSHIRE HATHAWAY INC	634,440.000	+9,345.000	647,039.000	457,562.450			
NVR INC	8,099.960	+98.000	8,118.230	5,210.490			
DOMINOS PIZZA INC	496.880	+41.010	493.190	285.840			
WATSCO INC	429.350	+38.500	429.350	311.810			
RH	348.260	+36.890	406.380	207.260			

lop Losers						
Name	Last Done	Change Over 5 Days	52 Weeks High	52 Weeks Low		
AUTOZONE INC	3,151.650	-58.750	3,256.370	2,277.880		
BIGLARI HOLDINGS INC	968.490	-36.450	1,058.500	700.000		
FAIR ISAAC CORP	1,249.610	-30.410	1,349.751	664.410		
FLUTTER ENTERTAINMENT PLC	197.490	-20.550	226.400	195.500		
CABLE ONE INC	423.130	-19.740	768.750	405.750		

IDX (Rupiah)

Top Gainers							
Name	Last Done	Change Over 5 Days	52 Weeks High	52 Weeks Low			
BANK OF INDIA INDONESIA TBK	3,080.000	+1,080.000	3,080.000	1,190.000			
INDOFOOD CBP SUKSES MAKMUR TBK PT	11,600.000	+650.000	11,925.000	9,825.000			
JEMBO CABLE CO	3,200.000	+600.000	4,940.000	1,490.000			
SONA TOPAS TOURISM	1,960.000	+600.000	1,960.000	605.000			
BALI TOWERINDO SEN	1,550.000	+540.000	1,550.000	600.000			

Top Losers						
Last Done	Change Over 5 Days	52 Weeks High	52 Weeks Low			
123,000.000	-2,000.000	163,000.000	33,950.000			
26,700.000	-1,050.000	41,500.000	22,125.000			
4,400.000	-775.000	6,000.000	2,250.000			
3,320.000	-720.000	6,875.000	3,230.000			
9,100.000	-600.000	14,125.000	6,950.000			
	123,000.000 26,700.000 4,400.000 3,320.000	Last Done Change Over 5 Days 123,000.000 -2,000.000 26,700.000 -1,050.000 4,400.000 -775.000 3,320.000 -720.000	Last Done Change Over 5 Days 52 Weeks High 123,000.000 -2,000.000 163,000.000 26,700.000 -1,050.000 41,500.000 4,400.000 -775.000 6,000.000 3,320.000 -720.000 6,875.000			

SET (Thai Baht)

Top Gamers				
Name	Last Done	Change Over 5 Days	52 Weeks High	52 Weeks Low
AEONTS	152.000	+7.000	203.000	144.000
PB	69.750	+2.500	71.250	66.750
IIG	11.800	+2.100	38.000	6.750
SAV	19.800	+2.100	19.800	13.000
вст	62.500	+1.500	64.000	48.000

Top Losers				
Name	Last Done	Change Over 5 Days	52 Weeks High	52 Weeks Low
FE	172.000	-17.000	201.000	155.000
BKI	299.000	-14.000	321.000	284.000
СНОТІ	95.000	-14.000	152.500	91.000
STANLY	204.000	-11.000	233.000	171.500
BBIK	93.500	-7.500	126.000	80.750

HKEX (HKD)

Top Gainers				
Name	Last Done	Change Over 5 Days	52 Weeks High	52 Weeks Low
TENCENT HOLDINGS LIMITED (80700.HK)	282.600	+15.000	342.000	240.000
TENCENT HOLDINGS LIMITED (700.HK)	303.800	+12.600	394.000	260.200
CLOUD MUSIC INC	92.450	+6.050	106.000	62.550
SHENZHOU INTERNATIONAL GROUP HLDGS	74.100	+5.500	87.250	60.800
DEKON FOOD AND AGRICULTURE GROUP	53.200	+4.900	62.000	33.850

Top Losers				
Name	Last Done	Change Over 5 Days	52 Weeks High	52 Weeks Low
ORIENT OVERSEAS INT	93.500	-26.200	172.600	91.700
BYD COMPANY LIMITED	201.600	-15.000	280.600	167.800
HONG KONG EXCHANGES & CLEARING	227.800	-14.200	354.400	219.400
LI AUTO INC	121.300	-13.800	185.500	86.800
BYD COMPANY LIMITED	187.700	-12.700	255.800	155.000

SGX (SGD)

lop Gainers				
Name	Last Done	Change Over 5 Days	52 Weeks High	52 Weeks Low
BEST WORLD	2.120	+0.370	2.530	1.440
DBS	36.030	+0.370	36.630	30.300
PLATOCAPITAL	2.320	+0.320	2.880	1.600
VENTURE	14.270	+0.270	18.200	11.360
SEMBCORP IND	5.400	+0.120	6.100	4.122

Top Losers				
Name	Last Done	Change Over 5 Days	52 Weeks High	52 Weeks Low
JARDINE C&C	24.170	-0.530	35.580	23.760
NIO Inc. USD OV	4.820	-0.370	15.780	4.690
DIGILIFE TECH	1.600	-0.310	2.880	1.350
MULTI-CHEM	2.120	-0.260	2.400	1.700
SHANGRI-LA HKD	5.020	-0.230	7.950	4.860

Disclaimer: The information on this page is provided as a service to readers. It does not constitute financial advice and/or any investment recommendations. Past performance is not indicative of future results. We assume no liability for damages resulting from or arising out of the use of such information. It would be best if you did your own research to make your personal investment decisions wisely or consult a licenced investment advisor.

RISKS AND **OPPORTUNITIES** OF CLIMATE CHANGE

he scale and pace of change required to stave off the worst impacts of global warming will be more disruptive and costly than expected, especially when it is almost certain that climate change is here to stay. While climate scientists have long warned that we must limit global warming to 1.5°C to avoid triggering climate tipping points and stave off the worst impacts of climate change, data from 2023 has pointed to last year being the warmest year on record.

The average global temperatures in 2023 were 1.48°C above pre-industrial levels - perilously close to the 1.5°C climate threshold agreed in the Paris Agreement. Meanwhile, global warming continues its record-breaking streak in 2024. The world experienced the warmest January on record. Amidst rising temperatures, investors and businesses face unprecedented challenges in integrating the potential climate impacts into their decision-making processes and risk assessments.

Here are some significant implications investors should heed in the near future:

1. ESCALATING CLIMATE DISASTERS

Climate change exacerbates extreme weather events, leading to increased occurrence of hurricanes, floods, and wildfires. These events can cause significant damage to physical assets such as infrastructure, properties, and supply chains. In 2023 alone, the US experienced a record-breaking 28 weather and climate disasters, inflicting substantial damage exceeding US\$93 billion. Locally, the devastating floods of 2022, which incurred losses totalling RM622.4 million, underscore the urgent need for climate resilience measures.

Investors need to assess the vulnerability of their investments to such risks, as repeated occurrences can lead to significant financial losses and asset depreciation.

2. NAVIGATING RISKS AND OPPORTUNITIES

As extreme weather unfolds globally, the financial industry grapples with the dual challenge of identifying climate risks while seizing opportunities presented by the transition to a low-carbon economy. Banks must meticulously assess both physical and transition risks of climate change to their businesses. They must assess the extent to which their physical infrastructure, staff, and customers are subject to extreme climate events. At the same time, they must assess their clients' needs to see how the financing needs evolve as they transition to a low-carbon economy. For example, energy, manufacturing, and agriculture companies will be some of the highest emitters, thus banks must understand their plans to decarbonise and

subsequently price the identified climate risks in their lending policies.

Simultaneously, banks capitalise on emerging revenue streams from climate-related projects. In 2023, banks earned revenue of US\$2.5 billion from climate-related projects compared to US\$2.2 billion from fossil fuel companies. This represents a notable increase from 2020, when revenues from fossil fuel companies were nearly double those related to green projects.

3. ADAPTING UNDERWRITING PRACTICES

As climate disasters rise, insurers confront escalating demand for insurance coverage and a spike in the number of claims. This is compounded by inflationary pressures, which result in higher costs of goods and premiums for customers. To ensure long-term sustainability, insurers must reassess their underwriting frameworks and rethink strategies to assist clients in transitioning towards a low-carbon future.

4. RENEWABLE ENERGY INVESTMENTS

The transition to a low-carbon economy presents lucrative opportunities for investors in renewable energy (RE) sources such as solar, wind, and hydroelectric power. Malaysia, aiming to achieve 70% renewable energy generation by 2050, requires substantial investments totalling RM637 billion by 2050. Investments in renewable energy infrastructure, technologies, and companies offer the potential for long-term growth and attractive returns, driven by increasing demand for clean energy solutions.

5. CARBON MARKETS AND OFFSETS

Carbon markets and offsets options for investors to support emissions reduction efforts and finance climate mitigation projects. Investments in carbon credits, renewable energy certificates, and other carbon offset mechanisms can generate financial returns while contributing to climate action and environmental stewardship.

In short, climate change poses multifaceted risks to investors. By proactively assessing and addressing these risks and capitalise on sustainable investment opportunities, investors can safeguard their portfolios, and contribute to a resilient, low-carbon future.

By MSWG Team

This article appeared in the The Observer, a weekly newsletter published by The Minority Shareholders Watch Group (MSWG) and reproduced here with their permission. Do follow MSWG's Twitter account at @MSWGMalaysia and share your thought on their tweets from time to time.



FRIDAY MARCH 29 2024

ON: Insider Activity shows the trades made by substantial shareholders or directors of the company. Purchases by the directors and company share buyback may indicate the share price is undervalued and brings confidence to the price trend of the share price.



ShareInvestor WebPro > Fundamental > Insider Trades > click Search tab > Select Bursa > click Stock name > scroll up and leave at <Select Counter> Type Date Range for Announcement Date > click Search

Notice Period is 17th Mar 2024 – 22nd Mar 2024					Notice Period is 17th Mar 2024 – 22nd Mar 2024						
Effective Change Date	Stock Name	Buyer/ Seller Name [Classification]	Bought / (Sold) ['000] Total	No. of S After Trac		Effective Change Date	Stock Name	Buyer/ Seller Name [Classification]	Bought / (Sold) ['000]	No. of S After Tra	Shares ade ['000] % Held
20 MAR 2024 - 20 MAR 2024	3A	MR TEO KWEE HOCK [SSH]	-50	49,042	10.029	15 MAR 2024 - 15 MAR 2024	BURSA	EMPLOYEES PROVIDENT FUND BOARD [SSH]	-136	102,697	12.69
18 MAR 2024 - 18 MAR 2024	3A	PRUDENTIAL PLC [SSH]	-418	25,422	5.199	14 MAR 2024 - 14 MAR 2024	BURSA	EMPLOYEES PROVIDENT FUND BOARD [SSH]	-256	102,832	12.706
18 MAR 2024 - 19 MAR 2024	3A	MR TEO KWEE HOCK [SSH]	240	49,092	10.039	13 MAR 2024 - 13 MAR 2024	BURSA	EMPLOYEES PROVIDENT FUND BOARD [SSH]	356	103,088	12.738
13 MAR 2024 - 13 MAR 2024	AEON	EMPLOYEES PROVIDENT FUND BOARD [SSH]	-65	127,584	9.087	14 MAR 2024 - 14 MAR 2024	CAB	MADAM CHAN KIM KEOW [SSH]	30	123,156	17.56
19 MAR 2024 - 19 MAR 2024	AGX	DATO' ROZALILA BINTI ABDUL RAHMAN [DIR/CEO]	-190	15,750	3.639	14 MAR 2024 - 14 MAR 2024	CAB	MR CHUAH AH BEE [DIR/CEO]	30	321,188	45.796
19 MAR 2024 - 19 MAR 2024	AIRPORT	EMPLOYEES PROVIDENT FUND BOARD [SSH]	-214	112,701	6.754	14 MAR 2024 - 14 MAR 2024	CAB	MR CHUAH AH BEE [SSH]	30	321,188	45.796
20 MAR 2024 - 20 MAR 2024	AIRPORT	KUMPULAN WANG PERSARAAN (DIPERBADANKAN)	-2,722	113,707	6.815	14 MAR 2024 - 14 MAR 2024	CAB	MR CHUAH HOON PHONG [DIR/CEO]	30	14,745	2.102
20 WAR 2024 - 20 WAR 2024	AINFORT	[SSH]	-2,722	113,707	0.010	18 MAR 2024 - 19 MAR 2024	CBIP	DATUK LIM CHAI BENG [DIR/CEO]	494	200,002	42.676
15 MAR 2024 - 15 MAR 2024	AIRPORT	EMPLOYEES PROVIDENT FUND BOARD [SSH]	-120	112,915	6.767		CBIP		494		42.676
18 MAR 2024 - 18 MAR 2024	AIRPORT	KUMPULAN WANG PERSARAAN (DIPERBADANKAN)	-54	116,430	6.978	18 MAR 2024 - 19 MAR 2024 18 MAR 2024 - 18 MAR 2024	CCK	DATUK LIM CHAI BENG [SSH] LAU LIONG KII [DIR/CEO]	-57	200,002 56,370	9.079
14 MAD 2024 14 MAD 2024	AIRPORT	[SSH]	155	112025	6.774	18 MAR 2024 - 18 MAR 2024	CEB		500	660	0.067
14 MAR 2024 - 14 MAR 2024 15 MAR 2024 - 15 MAR 2024	AIRPORT	EMPLOYEES PROVIDENT FUND BOARD [SSH]	155 -4	113035 116483	6.981	18 MAR 2024 - 20 MAR 2024	CHGP	MR CHEN KOK SENG [DIR/CEO] CHIN HIN GROUP BERHAD [SSH]	6,819	360,560	54.597
15 MAR 2024 - 15 MAR 2024	AIRPORT	KUMPULAN WANG PERSARAAN (DIPERBADANKAN) [SSH]	-4	110483	0.981	18 MAR 2024 - 20 MAR 2024	CHGP	DATUK SERI CHIAU BENG TEIK [DIR/CEO]	6,819	360,560	54.597
13 MAR 2024 - 13 MAR 2024	AIRPORT	EMPLOYEES PROVIDENT FUND BOARD [SSH]	-24	112880	6.765		CHGP		6,819	360,560	54.597
22 MAR 2024 - 22 MAR 2024	ALPHA	ACE SPECIALISTS SDN BHD [SSH]	-143,114	444,865	9.153	18 MAR 2024 - 20 MAR 2024 18 MAR 2024 - 20 MAR 2024	CHGP	DATUK SERI CHIAU BENG TEIK [SSH]	1		
22 MAR 2024 - 22 MAR 2024	ALPHA	DATO DR LEE SOON SOO [SSH]	-674,907	2,099,923	43.208		CHGP	DIVINE INVENTIONS SDN BHD [SSH] MR CHIAU HAW CHOON [DIR/CEO]	6,819	360,560	54.597
22 MAR 2024 - 22 MAR 2024	ALPHA	DATO DR TAN KEE KWONG [DIR/CEO]	600	600	0.012	18 MAR 2024 - 20 MAR 2024 18 MAR 2024 - 20 MAR 2024	CHGP		6,819	360,560	54.597
22 MAR 2024 - 22 MAR 2024	ALPHA	DATO' DR LEE SOON SOO [DIR/CEO]	-674,907	2,099,923	43.208		CHGP	MR CHIAU HAW CHOON [SSH]	6,819	360,560	54.597 54.597
22 MAR 2024 - 22 MAR 2024	ALPHA	DATUK LEE SAY TSHIN [DIR/CEO]	3,350	3,350	0.069	18 MAR 2024 - 20 MAR 2024	CHGP	PP CHIN HIN REALTY SDN BHD [SSH]	6,819 1,521	360,560 353,740	53.565
22 MAR 2024 - 22 MAR 2024	ALPHA	DR LEONG WAI YEW [SSH]	-102,833	319,652	6.577	14 MAR 2024 - 15 MAR 2024		CHIN HIN GROUP BERHAD [SSH]	 '		_
22 MAR 2024 - 22 MAR 2024	ALPHA	DR NG PENG WAH [DIR/CEO]	-130,058	404,279	8.318	14 MAR 2024 - 15 MAR 2024	CHGP	DATUK SERI CHIAU BENG TEIK [DIR/CEO]	1,521	353,740	53.565
22 MAR 2024 - 22 MAR 2024	ALPHA	DR NG PENG WAH [SSH]	-130,058	404,279	8.318	14 MAR 2024 - 15 MAR 2024	CHGP	DATUK SERI CHIAU BENG TEIK [SSH]	1,521	353,740	53.565
22 MAR 2024 - 22 MAR 2024	ALPHA	MADAM LEE SOON AI [SSH]	-139,364	433,208	8.914	14 MAR 2024 - 15 MAR 2024	CHGP	DIVINE INVENTIONS SDN BHD [SSH]	1,521	353,740	53.565
22 MAR 2024 - 22 MAR 2024	ALPHA	MADAM SIA BEE KENG [DIR/CEO]	915	1,915	0.039	14 MAR 2024 - 15 MAR 2024	CHGP	MR CHIAU HAW CHOON [DIR/CEO]	1,521	353,740	53.565
22 MAR 2024 - 22 MAR 2024	ALPHA	MR TUNG FOOK HENG [DIR/CEO]	300	300	0.006	14 MAR 2024 - 15 MAR 2024	CHGP	MR CHIAU HAW CHOON [SSH]	1,521	353,740	53.565
19 MAR 2024 - 19 MAR 2024	AMBANK	EMPLOYEES PROVIDENT FUND BOARD [SSH]	1,800	442,480	13.381	14 MAR 2024 - 15 MAR 2024	CHGP	PP CHIN HIN REALTY SDN BHD [SSH]	1,521	353,740	53.565
18 MAR 2024 - 18 MAR 2024	AMBANK	EMPLOYEES PROVIDENT FUND BOARD [SSH]	3,000	440,680	13.326	20 MAR 2024 - 20 MAR 2024	CIMB	KUMPULAN WANG PERSARAAN (DIPERBADANKAN) [SSH]	460	674,031	6.32
15 MAR 2024 - 15 MAR 2024	AMBANK	EMPLOYEES PROVIDENT FUND BOARD [SSH]	3,000	437,680	13.234	18 MAR 2024 - 18 MAR 2024	CIMB	EMPLOYEES PROVIDENT FUND BOARD [SSH]	719	1,462,156	13.71
14 MAR 2024 - 14 MAR 2024	AMBANK	EMPLOYEES PROVIDENT FUND BOARD [SSH]	1,032	434,680	13.142	19 MAR 2024 - 19 MAR 2024	CIMB	KHAZANAH NASIONAL BERHAD [SSH]	-108,000	2,346,307	22
13 MAR 2024 - 13 MAR 2024	AMBANK	EMPLOYEES PROVIDENT FUND BOARD [SSH]	1,502	433,648	13.11	19 MAR 2024 - 19 MAR 2024	CIMB	KUMPULAN WANG PERSARAAN (DIPERBADANKAN)	400	673,571	6.31
20 MAR 2024 - 20 MAR 2024	AMWAY	AMANAHRAYA TRUSTEES BERHAD - AMANAH SAHAM	-62	20,602	12.533			[SSH]			4
		BUMIPUTERA [SSH]				15 MAR 2024 - 15 MAR 2024	CIMB	EMPLOYEES PROVIDENT FUND BOARD [SSH]	17,000	1,461,436	13.7
18 MAR 2024 - 18 MAR 2024	AMWAY	AMANAHRAYA TRUSTEES BERHAD - AMANAH SAHAM BUMIPUTERA [SSH]	-113	20,664	12.57	18 MAR 2024 - 18 MAR 2024	CIMB	KUMPULAN WANG PERSARAAN (DIPERBADANKAN) [SSH]	600	673,171	6.31
15 MAR 2024 - 15 MAR 2024	AMWAY	AMANAHRAYA TRUSTEES BERHAD - AMANAH SAHAM BUMIPUTERA [SSH]	-203	20,777	12.639	15 MAR 2024 - 15 MAR 2024	CIMB	KUMPULAN WANG PERSARAAN (DIPERBADANKAN) [SSH]	-1,814	672,571	6.3
14 MAR 2024 - 14 MAR 2024	AMWAY	AMANAHRAYA TRUSTEES BERHAD - AMANAH SAHAM BUMIPUTERA [SSH]	-53	20,980	12.762	14 MAR 2024 - 14 MAR 2024 13 MAR 2024 - 13 MAR 2024	CIMB	EMPLOYEES PROVIDENT FUND BOARD [SSH]	4,654 -1,366	1,444,436	13.54
15 MAR 2024 - 15 MAR 2024	ANCOMNY	DATO' SIEW KA WEI [DIR/CEO]	-2,000	162,008	16.824	12 MAR 2024 - 12 MAR 2024	CIMB	EMPLOYEES PROVIDENT FUND BOARD [SSH] EMPLOYEES PROVIDENT FUND BOARD [SSH]	-1,366	1,439,783	13.51
15 MAR 2024 - 15 MAR 2024	ANCOMNY	DATO' SIEW KA WEI [SSH]	-2,000	162,008	16.824	13 MAR 2024 - 15 MAR 2024	CITAGLB	TAN SRI DATO' SRI DR MOHAMAD NORZA BIN	114	141,633	33.89
19 MAR 2024 - 21 MAR 2024	APM	DATO' TAN HENG CHEW [DIR/CEO]	40	104,656	53.534	13 MAR 2024 - 15 MAR 2024	CHAGLE	ZAKARIA [DIR/CEO]	114	141,033	33.09
19 MAR 2024 - 21 MAR 2024	APM	DATO' TAN HENG CHEW [SSH]	40	96,602	49.414	13 MAR 2024 - 15 MAR 2024	CITAGLB	TAN SRI DATO' SRI DR MOHAMAD NORZA BIN	114	141,633	33.89
19 MAR 2024 - 19 MAR 2024	AXIATA	DR SHRIDHIR SARIPUTTA HANSA WIJAYASURIYA [DIR/CEO]	406	1,554	0.017	21 MAR 2024 - 21 MAR 2024	CLMT	ZAKARIA [SSH] KUMPULAN WANG PERSARAAN (DIPERBADANKAN) [SSH]	328	278,103	10.148
19 MAR 2024 - 19 MAR 2024	AXIATA	EMPLOYEES PROVIDENT FUND BOARD [SSH]	1,043	1,661,973	18.1	10 MAD 2024 10 MAD 2024	CLMT		40	420.702	15.72
19 MAR 2024 - 19 MAR 2024	AXIATA	MR VIVEK SOOD [DIR/CEO]	338	2,745	0.03	19 MAR 2024 - 19 MAR 2024	CLMT	EMPLOYEES PROVIDENT FUND BOARD [SSH]	48	430,792	
18 MAR 2024 - 18 MAR 2024	AXIATA	EMPLOYEES PROVIDENT FUND BOARD [SSH]	436	1,660,930	18.089	19 MAR 2024 - 19 MAR 2024	CLMT	KUMPULAN WANG PERSARAAN (DIPERBADANKAN) [SSH]	80	277,776	10.136
15 MAR 2024 - 15 MAR 2024	AXIATA	EMPLOYEES PROVIDENT FUND BOARD [SSH]	680	1,660,494	18.084	15 MAR 2024 - 15 MAR 2024	CLMT	MR TAN CHOON SIANG [DIR/CEO]	1,136	1,136	0.041
14 MAR 2024 - 14 MAR 2024	AXIATA	EMPLOYEES PROVIDENT FUND BOARD [SSH]	846	1,659,814	18.077	20 MAR 2024 - 20 MAR 2024	CLOUDPT	MISS LIM SEE TOW [DIR/CEO]	-50	100	0.019
13 MAR 2024 - 13 MAR 2024	AXIATA	EMPLOYEES PROVIDENT FUND BOARD [SSH]	252	1,658,968	18.073	20 MAR 2024 - 20 MAR 2024	CLOUDPT	MISS YAP EE LING [DIR/CEO]	-78	73	0.014
21 MAR 2024 - 21 MAR 2024	AXREIT	LEMBAGA TABUNG HAJI [SSH]	300	99,407	5.689	21 MAR 2024 - 21 MAR 2024	CTOS	KUMPULAN WANG PERSARAAN (DIPERBADANKAN)	1,565	143,800	6.225
19 MAR 2024 - 19 MAR 2024	AXREIT	EMPLOYEES PROVIDENT FUND BOARD [SSH]	383	283,537	16.225	00 MAD 2004 - 05 1115 - 05	OTCO	[SSH]	004	101.05	0.005
20 MAR 2024 - 20 MAR 2024	AXREIT	LEMBAGA TABUNG HAJI [SSH]	300	99,107	5.671	20 MAR 2024 - 20 MAR 2024	CTOS CTOS	ABRON HOLDINGS LIMITED [SSH]	924	191,889	8.307 8.212
19 MAR 2024 - 19 MAR 2024	AXREIT	LEMBAGA TABUNG HAJI [SSH]	300	98,807	5.654	20 MAR 2024 - 20 MAR 2024		ABRON MALAYSIA SON BHD [SSH]	_	189,689	
18 MAR 2024 - 18 MAR 2024	AXREIT	LEMBAGA TABUNG HAJI [SSH]	300	98,507	5.637	20 MAR 2024 - 20 MAR 2024	CTOS	ABRDN PLC [SSH]	924	191,889	8.307
15 MAR 2024 - 15 MAR 2024	AXREIT	LEMBAGA TABUNG HAJI [SSH]	50	98,207	5.62	20 MAR 2024 - 20 MAR 2024	CTOS	KUMPULAN WANG PERSARAAN (DIPERBADANKAN) [SSH]	719	142,235	6.157
15 MAR 2024 - 15 MAR 2024	BAUTO	EMPLOYEES PROVIDENT FUND BOARD [SSH]	4,000	149,108	12.771	15 MAR 2024 - 15 MAR 2024	CTOS	ABRDN HOLDINGS LIMITED [SSH]	701	190,965	8.267
15 MAR 2024 - 15 MAR 2024	BAUTO	DATO' LEE KOK CHUAN [DIR/CEO]	31	177,372	15.191	15 MAR 2024 - 15 MAR 2024	CTOS	ABRDN MALAYSIA SDN BHD [SSH]	668	188,789	8.173
15 MAR 2024 - 15 MAR 2024	BAUTO	DATO' LEE KOK CHUAN [SSH]	31	177,372	15.191	15 MAR 2024 - 15 MAR 2024	CTOS	ABRDN PLC [SSH]	701	190,965	8.267
14 MAR 2024 - 14 MAR 2024	BAUTO	EMPLOYEES PROVIDENT FUND BOARD [SSH]	1,505	145,631	12.473	15 MAR 2024 - 15 MAR 2024	CTOS	CREADOR V L.P. [SSH]	1,000	452,336	19.582
13 MAR 2024 - 13 MAR 2024	BAUTO	EMPLOYEES PROVIDENT FUND BOARD [SSH]	1,115	144,126	12.344	15 MAR 2024 - 15 MAR 2024	CTOS	JADE VINE SDN. BHD. [SSH]	1,000	452,336	19.582
19 MAR 2024 - 19 MAR 2024	вімв	EMPLOYEES PROVIDENT FUND BOARD [SSH]	-711	365,211	16.114	15 MAR 2024 - 15 MAR 2024	CTOS	KUMPULAN WANG PERSARAAN (DIPERBADANKAN)	390	141,516	6.126
18 MAR 2024 - 18 MAR 2024	вімв	EMPLOYEES PROVIDENT FUND BOARD [SSH]	-452	366,122	16.154			[SSH]			
15 MAR 2024 - 15 MAR 2024	вімв	EMPLOYEES PROVIDENT FUND BOARD [SSH]	1,300	366,574	16.174	20 MAR 2024 - 21 MAR 2024	CYPARK	MR CHUNG DAO [SSH]	260	43,460	5.282
14 MAR 2024 - 14 MAR 2024	вімв	EMPLOYEES PROVIDENT FUND BOARD [SSH]	119	365,274	16.116	19 MAR 2024 - 19 MAR 2024	CYPARK	MR CHUNG CHEE YANG [SSH]	320	47,600	5.785
13 MAR 2024 - 13 MAR 2024	вімв	EMPLOYEES PROVIDENT FUND BOARD [SSH]	-115	365,155	16.111	15 MAR 2024 - 18 MAR 2024	CYPARK	MR CHUNG CHEE YANG [SSH]	280	47,280	5.746
19 MAR 2024 - 20 MAR 2024	BJCORP	MISS CHRYSEIS TAN SHEIK LING [DIR/CEO]	-120	77,324	1.324	19 MAR 2024 - 19 MAR 2024	D&O	EMPLOYEES PROVIDENT FUND BOARD [SSH]	134	82,307	6.647
15 MAR 2024 - 15 MAR 2024	BJLAND	JUARA SEJATI SDN BHD [SSH]	-23,000	1,513,889	30.909	18 MAR 2024 - 18 MAR 2024	D&O	EMPLOYEES PROVIDENT FUND BOARD [SSH]	134	82,173	6.636

Disclaimer: The Information in Insider Activity is extracted from www.shareinvestor.com/fundamental/insider_trades. The information on this page is provided as a service to readers. It does not constitute financial advice and/or any investment recommendations. We assume no liability for damages resulting from or arising out of the use of such information. Whilst every effort is made to ensure accuracy, the information presented is not the official record of shareholder filings. Readers are advised to read the original filings on the Bursa Malaysia website at www.bursamalaysia.com







StromWatch Asia Tele:+65.9817.3378 Email: Il.stromasia@gmail.com **WWW.STROMWATCH.SWISS**



	0 63.945 0 65.421 0 65.421 6.229 9.555 9.555
Marches Marc	% Held 52.823 52.999 50.751 50.728 50.684 50.684 50.721 57.675 56.314 53.005 50.544 25.084 18.25 52.935 52.935 53.111 50.862 50.839 50.795 50.832 50.832 57.676 56.314 53.117 50.655 0 63.945 0 63.945 0 65.421 6.229 9.555
Manuface 1400-200 1500	52.823 50.721 50.721 50.721 57.675 56.314 53.005 50.544 25.084 18.25 52.935 53.111 50.862 50.839 50.795 50.832 57.676 56.314 53.117 50.655 0 63.945 0 63.945 0 65.421 0 6.229 9.555
Manuface	52.999 50.751 50.684 50.721 50.721 57.675 56.314 53.005 50.544 25.084 18.25 52.935 53.111 50.862 50.839 50.795 50.832 57.676 56.314 53.117 50.655 0 63.945 0 63.945 0 65.421 6.229 9.555
Manufact	50.751 50.728 50.684 50.684 50.721 57.675 56.314 53.005 50.544 25.084 18.25 52.935 52.935 53.111 50.862 50.832 57.676 56.314 53.117 50.655 0 63.945 0 63.945 0 65.421 6.229 9.555
Marches Marc	50.684 50.721 50.721 57.675 56.314 53.005 50.544 25.084 18.25 52.935 52.935 53.111 50.862 50.839 50.795 50.832 57.676 56.314 53.117 50.655 0 63.945 0 63.945 0 65.421 6.229 9.555
Month Mont	50.684 50.721 57.675 56.314 53.005 53.005 50.544 25.084 18.25 52.935 52.935 53.111 50.862 50.832 57.676 56.314 53.117 50.655 0 63.945 0 63.945 0 65.421 6.229 9.555
	50.721 50.721 57.675 56.314 53.005 53.005 50.544 25.084 18.25 52.935 52.935 53.111 50.862 50.832 50.795 50.832 57.676 56.314 53.117 50.655 0 63.945 0 63.945 0 65.421 6.229 9.555
Mathematical	50.721 57.675 56.314 53.005 50.544 25.084 18.25 52.935 52.935 53.111 50.862 50.832 57.676 50.314 53.117 50.655 0 63.945 0 63.945 0 65.421 6.229 9.555
Mathematical Math	57.675 56.314 53.005 50.544 25.084 18.25 52.935 52.935 53.111 50.862 50.832 57.676 56.314 53.117 50.655 0 63.945 0 65.421 6.229 9.555
Manufact	56.314 53.005 50.544 25.084 18.25 52.935 52.935 53.111 50.862 50.832 57.676 56.314 53.117 50.655 0 63.945 0 63.945 0 65.421 6.229 9.555
Marche M	53.005 53.005 53.005 50.544 25.084 18.25 52.935 52.935 53.111 50.862 50.832 50.795 50.832 57.676 56.314 53.117 50.655 0 63.945 0 63.945 0 65.421 6.229 9.555
Manual Content	53.005 50.544 25.084 18.25 52.935 52.935 53.111 50.862 50.839 50.795 50.832 57.676 56.314 53.117 50.655 0 63.945 0 65.421 6.229 9.555
Manufact	50.544 25.084 18.25 52.935 52.935 53.111 50.862 50.839 50.795 50.832 57.676 56.314 53.117 50.655 0 63.945 0 65.421 6.229 9.555
Marie	18.25 52.935 52.935 53.111 50.862 50.839 50.795 50.832 57.676 56.314 53.117 50.655 0 63.945 0 65.421 6.229 9.555
March Marc	52.935 52.935 53.111 50.862 50.839 50.795 50.832 57.676 56.314 53.117 50.655 0 63.945 0 65.421 6.229 9.555
Marche M	52,935 53,111 50,862 50,839 50,795 50,832 50,832 57,676 56,314 53,117 50,655 0 63,945 0 63,945 0 65,421 6,229 9,555
MARKED M	53.111 50.862 50.839 50.795 50.832 50.832 57.631 53.117 53.117 50.655 0 63.945 0 65.421 0 65.229 9.555
Manager Mana	50.862 50.839 50.795 50.832 57.676 56.314 53.117 50.655 0 63.945 0 65.421 0 65.421 6.229 9.555
Managor Managor Marco	50.839 50.795 50.795 50.832 57.676 56.314 53.117 50.655 0 63.945 0 65.421 0 65.421 6.229 9.555
Mark	50.795 50.795 50.832 57.676 56.314 53.117 53.117 50.655 0 63.945 0 65.421 0 65.421 6.229 9.555
Mark 1966	50.795 50.832 57.676 56.314 53.117 53.117 50.655 0 63.945 0 65.421 0 65.421 6.229 9.555
MAY	50.832 57.676 56.314 53.117 50.655 0 63.945 0 63.945 0 65.421 6.229 9.555
MAY 1000 MAY	57.676 56.314 53.117 53.117 50.655 0 63.945 0 63.945 0 65.421 0 65.421 6.229 9.555
18-00 18-0	56.314 53.117 53.117 50.655 0 63.945 0 65.421 0 65.421 6.229 9.555
Manager Mana	53.117 53.117 50.655 0 63.945 0 63.945 0 65.421 0 65.421 6.229 9.555 9.555
IMAN 2004 15 MAN 2004	53.117 50.655 0 63.945 0 63.945 0 65.421 0 65.421 6.229 9.555 9.555
SSON	50.655 0 63.945 0 63.945 0 65.421 0 65.421 6.229 9.555 9.555
SMAR 2024 - 19 MAR 2024 - 19	0 63.945 0 63.945 0 65.421 0 65.421 6.229 9.555 9.555
MAR 2024 - 18 MAR 2024 COORDING MATTORS SINC ALAN [SSM] 00	0 63.945 0 65.421 0 65.421 6.229 9.555 9.555
19.MAR 2024 - 18.MAR 2024 EXONAND CONSINIO CHANCINES PROVIDENT FUND BOAND ISSN 3.00 92.89 6.59	0 65.421 0 65.421 6.229 9.555 9.555
MAR 2024 - 1 MAR 2024 EXCESS PROVIDEST PRO	0 65.421 6.229 9.555 9.555
MAR 2024 - 19 MAR 2024 FERNAME DATO HOO LIA HAD [SIN] 1-1,100 28,20 7.64 193.8	9.555 9.555
19 MAR 2024 - 19 MAR 2024 EPRAME DATO NO WEI YEE (SSH)	9.555
The MAR 2024 - 19 MAR 2024 SERVIN MISS ANG CHYE KAN [DRUCED]	_
The MAR 2024 - 18 MAR 2024 ELSONS MR TAY HUA SIN [DIR/CEG] 2,079 77,493 47,885 47,985 190,785 190,	O EAF
The MAR 2024 EKSONS	9.545
Tamar 2024 - Is Mar 2024 ELKDESA MR TEOH HOCK CHAI (PEW HOCK CHAI (SSH) 300 193.288 42.499 14 MAR 2024 - Is MAR 2024 ELKDESA TEOH HOCK CHAI (PEW HOCK CHAI (DEW CEO) 300 193.208 42.499 14 MAR 2024 - Is MAR 2024 ELKDESA TEOH HOCK CHAI (PEW HOCK CHAI (DEW CEO) 300 193.208 42.499 15 MAR 2024 - Is MAR 2024 ELKDESA TEOH HOCK CHAI (PEW HOCK CHAI (DEW CEO) 300 193.208 42.499 16 MAR 2024 - Is MAR 2024 ELKDESA TEOH HOCK CHAI (PEW HOCK CHAI (DEW CEO) 300 193.208 42.499 17 MAR 2024 - Is MAR 2024 ELKDESA ZHONGXIN RESOURCES SOR BHD ISSH] 300 175.300 38.543 19 MAR 2024 - Is MAR 2024 FAN EMPLOYEES PROVIDENT FUND BOARD (SSH) 41.686 11.415 15 MAR 2024 - Is MAR 2024 FAN EMPLOYEES PROVIDENT FUND BOARD (SSH) -151 41.620 16 MAR 2024 - Is MAR 2024 FAN EMPLOYEES PROVIDENT FUND BOARD (SSH) -150 -150 18 MAR 2024 - Is MAR 2024 FAN EMPLOYEES PROVIDENT FUND BOARD (SSH) -150 -150 -150 18 MAR 2024 - IS MAR 2024 FAN EMPLOYEES PROVIDENT FUND BOARD (SSH) -150 -150 -150 18 MAR 2024 - IS MAR 2024 FAN EMPLOYEES PROVIDENT FUND BOARD (SSH) -150 -150 -150 18 MAR 2024 - IS MAR 2024 FAN EMPLOYEES PROVIDENT FUND BOARD (SSH) -150 -150 -150 18 MAR 2024 - IS MAR 2024 FAN EMPLOYEES PROVIDENT FUND BOARD (SSH) -150 -150 -150 18 MAR 2024 - IS MAR 2024 FAN EMPLOYEES PROVIDENT FUND BOARD (SSH) -150 -150 -150 -150 18 MAR 2024 - IS MAR 2024 FAN EMPLOYEES PROVIDENT FUND BOARD (SSH) -150	9.527
14 MAR 2024 - 15 MAR 2024 ELKDESA TEOH HOCK CHAIGENEWHOCK CHAIGENE	9.516
14 MAR 2024 - 15 MAR 2024 ELKDESA ELKDESA ELKDESA ELKDESA ZHONGXIN RESOURCES SDN BID [SSH] 300 175,300 38,543 19 MAR 2024 - 19 MAR 2024	5.044 12.157
14 MAR 2024 - 15 MAR 2024 EKDESA	12.157
15 MAR 2024 - 15 MAR 2024 F8N EMPLOYEES PROVIDENT FUND BOARD [SSH] -151 -41670 -11.361 -11.3	12.157
18 MAR 2024 - 14 MAR 2024 F8N EMPLOYEES PROVIDENT FUND BOARD [SSH] -2 41,821 11,402 11,403 13 MAR 2024 - 13 MAR 2024 F8N EMPLOYEES PROVIDENT FUND BOARD [SSH] -0.8 41,822 11,403 18 MAR 2024 - 18 MAR 2024 F8N EMPLOYEES PROVIDENT FUND BOARD [SSH] -0.8 41,822 11,403 18 MAR 2024 - 18 MAR 2024 F8N EMPLOYEES PROVIDENT FUND BOARD [SSH] -1,500 168,639 0,009 14 MAR 2024 - 13 MAR 2024 - 14 MAR 2024 FFB EMPLOYEES PROVIDENT FUND BOARD [SSH] -1,500 171,639 0,109 1	9.669
13 MAR 2024 - 13 MAR 2024 F8N EMPLOYEES PROVIDENT FUND BOARD [SSH] 0.8 41,822 11,403 18 MAR 2024 - 18 MAR 2024 F8N EMPLOYEES PROVIDENT FUND BOARD [SSH] 0.025 1.048 1.050 0.025 1.048 1.048 1.000 1.048 1.048 1.000 1.048 1.	9.669
18 MAR 2024 - 18 MAR 2024 FAREAST DATUK MOHD AFRIZAN BIN HUSAIN [DIR/CEG] 10 150 0.025 15 MAR 2024 - 16 MAR 2024 FOVCO ENCIK MAZLAN BIN ABDUL HAMID [DIR/CEG] -50 2.450 1.048 18 MAR 2024 - 18 MAR 2024 FFB EMPLOYEES PROVIDENT FUND BOARD [SSH] -1,500 168,639 0.009 14 MAR 2024 - 14 MAR 2024 FFB EMPLOYEES PROVIDENT FUND BOARD [SSH] -1,000 171,639 9.169 15 MAR 2024 - 15 MAR 2024 HOHUP DATIN CHAN BEE LENG [ISPH] -3,700 74,056 1.048 18 MAR 2024 - 18 MAR 2024 HOHUP DATIN CHAN BEE LENG [SSH] -3,700 61,163 15 MAR 2024 - 15 MAR 2024 HOHUP DATIN CHAN BEE LENG [SSH] -3,700 61,163 15 MAR 2024 - 15 MAR 2024 HOHUP DATIN CHAN BEE LENG [SSH] -3,700 61,163 HOHUP	9.669
18 MAR 2024 - 18 MAR 2024 19 MAR 2024 - 18 MAR	9.932
18 MAR 2024 - 18 MAR 2024 FFB EMPLOYEES PROVIDENT FUND BOARD [SSH] -1,500 168,639 9.009 15 MAR 2024 - 18 MAR 2024 HOHUP DATI'N CHAN BEE LENG [SSH] -3,700 74,056 15 MAR 2024 - 15 MAR 2024 HOHUP DATI'N CHAN BEE LENG [SSH] -3,700 74,056 15 MAR 2024 - 15 MAR 2024 HOHUP DATI'N CHAN BEE LENG [SSH] -3,700 74,056 15 MAR 2024 - 15 MAR 2024 HOHUP DATI'N CHAN BEE LENG [SSH] -3,700 74,056 15 MAR 2024 - 15 MAR 2024 HOHUP DATI'N CHAN BEE LENG [SSH] -3,700 74,056 15 MAR 2024 - 15 MAR 2024 HOHUP DATI'N CHAN BEE LENG [SSH] -3,700 74,056 15 MAR 2024 - 15 MAR 2024 HOHUP DATI'N CHAN BEE LENG [SSH] -3,700 74,056 15 MAR 2024 - 15 MAR 2024 HOHUP DATI'N CHAN BEE LENG [SSH] -3,700 74,056 15 MAR 2024 - 15 MAR 2024 HOHUP DATI'N CHAN BEE LENG [SSH] -3,700 74,056 15 MAR 2024 - 15 MAR 2024 HOHUP DATI'N CHAN BEE LENG [SSH] -3,700 74,056 15 MAR 2024 - 15 MAR 2024 HOHUP DATI'N CHAN BEE LENG [SSH] -3,700 74,056 15 MAR 2024 - 15 MAR 2024 HOHUP DATI'N CHAN BEE LENG [SSH] -3,700 74,056 15 MAR 2024 - 15 MAR 2024 HOHUP DATI'N CHAN BEE LENG [SSH] -3,700 74,056 15 MAR 2024 - 15 MAR 2024 HOHUP DATI'N CHAN BEE LENG [SSH] -3,700 74,056 15 MAR 2024 - 15 MAR 2024 HOHUP DATI'N CHAN BEE LENG [SSH] -3,700 74,056 15 MAR 2024 - 15 MAR 2024 HOHUP DATI'N CHAN BEE LENG [SSH] -3,700 74,056 15 MAR 2024 - 15 MAR 2024 HOHUP DATI'N CHAN BEE LENG [SSH] -3,700 61,163 15 MAR 2024 - 15 MAR 2024 HOHUP DATI'N CHAN BEE LENG [SSH] -3,700 61,163 15 MAR 2024 - 15 MAR 2024 HOHUP DATI'N CHAN BEE LENG [SSH] -3,700 61,163 15 MAR 2024 - 15 MAR 2024 HOHUP DATI'N CHAN BEE LENG [SSH] -3,700 61,163 15 MAR 2024 - 15 MAR 2024 HOHUP DATI'N CHAN BEE LENG [SSH] -3,700 61,163 15 MAR 2024 - 15 MAR 2024 HOHUP DATI'N CHAN BEE LENG [SSH] -3,700 61,163 15 MAR 2024 - 15 MAR 2024 - 15 MAR 2024 HOHUP DATI'N CHAN BEE LENG [SSH] -3,700 61,163 15 MAR 2024 - 15 MAR	14.289
14 MAR 2024 - 14 MAR 2024 FFB EMPLOYEES PROVIDENT FUND BOARD [SSH] -1,000 171,639 9.169 13 MAR 2024 - 13 MAR 2024 FFB EMPLOYEES PROVIDENT FUND BOARD [SSH] 25 172,639 9.223 18 MAR 2024 - 18 MAR 2024 FPI MR SHIH CHAO YUAN [DIR/CEO] 14 6.214 2.427 19 MAR 2024 - 19 MAR 2024 FRONTKN EMPLOYEES PROVIDENT FUND BOARD [SSH] 401 144,386 9.18 14 MAR 2024 - 14 MAR 2024 FRONTKN EMPLOYEES PROVIDENT FUND BOARD [SSH] 401 144,130 9.163 19 MAR 2024 - 19 MAR 2024 GAMUDA EMPLOYEES PROVIDENT FUND BOARD [EFF BOARD) [SSH] 5.3700 62,526 18 MAR 2024 - 18 MAR 2024 HOHUP LOW KHENG LUN [DIR/CEO] 3,700 61,163 15 MAR 2024 - 16 MAR 2024 HOHUP LOW KHENG LUN [SSH] 3,700 62,526 16 MAR 2024 - 16 MAR 2024 HOHUP LOW LAI YOONG [SSH] 3,700 62,526 16 MAR 2024 - 16 MAR 2024 HOHUP LOW LAI YOONG [SSH] 16,100 1	14.289
13 MAR 2024 - 18 MAR 2024 FFB EMPLOYEES PROVIDENT FUND BOARD [SSH] 25 172,639 9.223 15 MAR 2024 - 18 MAR 2024 FFB MR SHIH CHAO YUAN [DIR/CEO] 14 6.214 2.427 15 MAR 2024 - 19 MAR 2024 FFONTKN EMPLOYEES PROVIDENT FUND BOARD [SSH] 401 144,386 9.18 15 MAR 2024 - 14 MAR 2024 FRONTKN EMPLOYEES PROVIDENT FUND BOARD [SSH] -277 144,130 9.163 15 MAR 2024 - 19 MAR 2024 GAMUDA EMPLOYEES PROVIDENT FUND BOARD (EPF BOARD) 1,372 232,338 8.39 15 MAR 2024 - 18 MAR 2024 GAMUDA EMPLOYEES PROVIDENT FUND BOARD (EPF BOARD) 1,372 230,780 8.34 15 MAR 2024 - 16 MAR 2024 HTPADU MFIVES OUTH SEA SDN BHD [SSH] 16,100 16,	14.289
18 MAR 2024 - 18 MAR 2024 FPI MR SHIH CHAO YUAN [DIR/CEO] 14 6,214 2,427 19 MAR 2024 - 19 MAR 2024 FRONTKN EMPLOYEES PROVIDENT FUND BOARD [SSH] 401 144,386 9,18 14 MAR 2024 - 14 MAR 2024 FRONTKN EMPLOYEES PROVIDENT FUND BOARD [SSH] -277 144,130 9,163 19 MAR 2024 - 19 MAR 2024 GAMUDA EMPLOYEES PROVIDENT FUND BOARD (EPF BOARD) SSH] -3,700 62,526 18 MAR 2024 - 18 MAR 2024 HOHUP LOW KHENG LUN [SSH] -3,700 62,526 16 MAR 2024 - 15 MAR 2024 HOHUP LOW LAI YOONG [SSH] -3,700 62,526 16 MAR 2024 - 16 MAR 2024 HTPADU MFIVESOUTHSEA SDN BHD [SSH] 16,100 16,100 16 MAR 2024 - 16 MAR 2024 HTPADU MFIVESOUTHSEA SDN BHD [SSH] 16,100 16,100 16 MAR 2024 - 16 MAR 2024 HTPADU MFIVESOUTHSEA SDN BHD [SSH] 16,100 16,100 17 MAR 2024 - 18 MAR 2024 HTPADU MFIVESOUTHSEA SDN BHD [SSH] 16,100 16,100 18 MAR 2024 - 18 MAR 2024 HTPADU MFIVESOUTHSEA SDN BHD [SSH] 16,100 16,100 18 MAR 2024 - 18 MAR 2024 HTPADU MFIVESOUTHSEA SDN BHD [SSH] 16,100 16,100 18 MAR 2024 - 18 MAR 2024 HTPADU MFIVESOUTHSEA SDN BHD [SSH] 16,100 16,100 18 MAR 2024 - 18 MAR 2024 HTPADU MFIVESOUTHSEA SDN BHD [SSH] 16,100 16,100 18 MAR 2024 - 18 MAR 2024 HTPADU MFIVESOUTHSEA SDN BHD [SSH] 16,100 16,100 18 MAR 2024 - 18 MAR 2024 HTPADU MFIVESOUTHSEA SDN BHD [SSH] 16,100 16,100 18 MAR 2024 - 18 MAR 2024 HTPADU MFIVESOUTHSEA SDN BHD [SSH] 16,100 16,100 18 MAR 2024 - 18 MAR 2024 HTPADU MFIVESOUTHSEA SDN BHD [SSH] 16,100 16,100 18 MAR 2024 - 18 MAR 2024 HTPADU MFIVESOUTHSEA SDN BHD [SSH] 16,100 16,100 18 MAR 2024 - 18 MAR 2024 HTPADU MFIVESOUTHSEA SDN BHD [SSH] 16,100 16,100 18 MAR 2024 - 18 MAR 2024 HTPADU MFIVESOUTHSEA SDN BHD [SSH] 16,100 16,100 18 MAR 2024 - 18 MAR 2024 HTPADU MFIVESOUTHSEA SDN BHD [SSH] 16,100 16,100 18 MAR 2024 - 18 MAR 2024 HTPADU MFIVESOUTHSEA SDN BHD [SSH] 16,100 16,100 18 MAR 2024 - 18 MAR 2024 HTPADU MFIVESOUTHSEA SDN BHD [S	11.802
19 MAR 2024 - 19 MAR 2024 FRONTKN EMPLOYEES PROVIDENT FUND BOARD [SSH] 401 144,386 9.18 15 MAR 2024 - 15 MAR 2024 HOHUP LOW LAI YOONG [SSH] -3,700 62,526 16 MAR 2024 - 16 MAR 2024 HTPADU MFIVESOUTHSEA SDN BHD [SSH] 16,100 16,	11.802
19 MAR 2024 - 19 MAR 2024 GAMUDA EMPLOYEES PROVIDENT FUND BOARD (EPF BOARD) 1,372 232,338 8.39 16 MAR 2024 - 16 MAR 2024 HTPADU TENGRU MUHAMMAD FARIS PETRA IBNI SULTAN 16,100	12.065
16 MAR 2024 - 18 MAR 2024 GAMUDA EMPLOYEES PROVIDENT FUND BOARD (EPF BOARD) SSH 229,970 8.31 229,970 8.31 22 MAR 2024 - 22 MAR 2024 IGBCR MISS TAN LEI CHENG [DIR/CEO] 4.364 28,056 23 MAR 2024 - 21 MAR 2024 IGBCR MISS TAN LEI CHENG [DIR/CEO] 4,364 28,056 23 MAR 2024 - 21 MAR 2024 IGBCR MISS TAN LEI CHENG [DIR/CEO] 4,364 28,056 23 MAR 2024 - 21 MAR 2024 IGBCR MISS TAN LEI CHENG [DIR/CEO] 4,364 28,056 23 MAR 2024 - 21 MAR 2024 IGBCR MISS TAN LEI CHENG [DIR/CEO] 4,364 28,056 23 MAR 2024 - 21 MAR 2024 IGBCR MISS TAN LEI CHENG [DIR/CEO] 4,364 28,056 24 MAR 2024 - 21 MAR 2024 IGBCR MISS TAN LEI CHENG [DIR/CEO] 4,364 28,056 24 MAR 2024 - 21 MAR 2024 IGBCR MISS TAN LEI CHENG [DIR/CEO] 4,364 28,056 4,364 2	15.905
18 MAR 2024 - 18 MAR 2024 GAMUDA EMPLOYEES PROVIDENT FUND BOARD (EPF BOARD) 810 230,780 8.34 21 MAR 2024 - 21 MAR 2024 ICAP CITY OF LONDON INVESTMENT MANAGEMENT COM-PANY LIMITED [SSH] 33,394 229,970 8.31 20 MAR 2024 - 20 MAR 2024 IFCAMSC MR LEONG NYU KUAN [DIR/CEO] 400	15.905
15 MAR 2024 - 15 MAR 2024 GAMUDA EMPLOYEES PROVIDENT FUND BOARD (EPF BOARD) -4,318 229,970 8.31 20 MAR 2024 - 20 MAR 2024 IFCAMSC MR LEONG NYU KUAN [DIR/CEO] 400 40	23.853
[SSH] 20 MAR 2024 - 20 MAR 2024 IFCAMSC MR LEONG NYU KUAN [DIR/CEO] 400 400 400 400 400 400 400 400 400 40	20.000
SSH	0.066
21 MAR 2024 - 21 MAR 2024 IGBUR MISS TAN LEI CHENG (DIR/CEU) 4,304 28,056 29,4102 8,46	1.078
	0.153
[SST] 20 MAD 2024 21 MAD 2024 1 CDCD TAN CHIN MAN CENDIDIAN DEDLAD (TONOD) [CCL] 16 026 1 4513	
15 MAR 2024 15 MAR 2024 GASMSIA EMPLOTEES PROVIDENT FUND BOARD (SSH) 4,004 72,091 3.001 15 MAR 2024-15 MAR 2024 GASMSIA EMPLOTEES PROVIDENT FUND BOARD (SSH) 222 77.005 5.907 21 MAR 2024-21 MAR 2024 IGBREIT KUMPULAN WANG PERSARAAN (DEPERBADANKAN) -225 250,97	6.961
13 MAR 2024 13 MAR 2024 GASMSIA EMPLOTEES PROVIDENT FUND BOARD [SSH] 222 77,003 3.997 [SSH]	
15 MAR 2024 - 13 MAR 2024 GCAP BAN-SENG PACKAGING SDN BHD [SSH] 164 16,484 5,068 5,068 1,000 1	11.521
14 MAR 2024 - 14 MAR 2024 GCAP MR LEE POH HIN [SSH] 164 41,113 13.706 21 MAR 2024 - 21 MAR 2024 IGBREIT MISS TAN MEI SIAN [DIR/CEO] 300 300	0.008
14 MAR 2024 - 14 MAR 2024 GCAP MR LEE YEE LONG [SSH] 164 38,725 12.97 21 MAR 2024 - 21 MAR 2024 - 21 MAR 2024 - 18	5 54.05
19 MAR 2024 - 19 MAR 2024 GCB EMPLOYEES PROVIDENT FUND BOARD [SSH] -451 70,329 5.988 20 MAR 2024 - 20 MAR 2024 - 20 MAR 2024 IGBREIT KUMPULAN WANG PERSARAAN (DEPERBADANKAN) -58 251,20	6.967
21 MAR 2024 - 21 MAR 2024 GCB MR TAY HOW SIK @ TAY HOW SICK [DIR/CEO] 50 27,449 2.337 18 MAR 2024 - 18 MAR 2024 16 BREIT EMPLOYEES PROVIDENT FUND BOARD ("EPF BOARD") -269 415,46	11.523
18 MAR 2024 - 18 MAR 2024 GCB EMPLOYEES PROVIDENT FUND BOARD [SSH] -570 70,780 6.026 [SSH]	
20 MAR 2024 - 20 MAR 2024 GCB MR TAY HOW SIK @TAY HOW	6.969
19 MAR 2024 - 19 MAR 2024 GCB MR TAY HOW SIK @TAY HOW SICK [DIR/CEO] 200 27,349 2.329 15 MAR 2024 - 15	11.531
Leaving the second seco	6.97
13 MAR 2024 - 14 MAR 2024 GCB MR HIA CHENG [SSH] 2/5 78,522 6.686 18 MAR 2024 - 18 MAR 2024 IGBREIT KUMPULAN WANG PERSARAAN (DEPERBADANKAN) -81 251,29 15 MAR 2024 - 15 MAR 2024 15 MAR 2024 16 MAR 2024 17 MAR 2024 18 MAR 2024	0.97
15 MAR 2024 - 15 MAR 2024 GDEX MR TEONG TECK LEAN [SSH] -10,000 2,163,644 39.045 14 MAR 2024 - 14 MAR 2024 IGBREIT EMPLOYEES PROVIDENT FUND BOARD ("EPF BOARD") -254 415,88	11.535
19 MAR 2024 - 19 MAR 2024 GENP EMPLOYEES PROVIDENT FUND BOARD [SSH] 204 119,238 13.291 15 MAR 2024 - 15 MAR 2024 IGBREIT KUMPULAN WANG PERSARAAN (DEPERBADANKAN) -46 251,37	6.972
18 MAR 2024 - 18 MAR 2024 GENP EMPLOYEES PROVIDENT FUND BOARD [SSH] 236 119,034 13.268 [SSH]	
20 MAR 2024 - 20 MAR 2024 GHLSYS ALBIZIA ASEAN TENGGARA FUND [SSH] 763 66,522 5.828 13 MAR 2024 - 13 MAR 2024 IGBREIT EMPLOYEES PROVIDENT FUND BOARD ("EPF BOARD") -285 416,14	
18 MAR 2024 - 18 MAR 2024 GHLSYS ALBIZIA ASEAN TENGGARA FUND [SSH] 512 65,759 5.761 20 MAR 2024 - 20 MAR 2024 - 20 MAR 2024 1HB MR WONG KWAI WAH [DIR/CEO] -1,000 5,393	11.542
15 MAR 2024 - 15 MAR 2024 HARBOUR SAMARANG UCITS - SAMARANG ASIAN PROSPERITY 194 28,193 7.073 19 MAR 2024 - 19 MAR 2024 1HH EMPLOYEES PROVIDENT FUND BOARD [SSH] 2,500 975,06	11.542
14 MAR 2024 - 14 MAR 2024 HARBOUR SAMARANG UCITS - SAMARANG ASIAN PROSPERITY 307 27,999 7.025 18 MAR 2024 - 18 MAR 2024 IHH EMPLOYEES PROVIDENT FUND BOARD [SSH] 2,900 972,56	
[SSH] 14 MAR 2024 - 14 MAR 2024 IHH	1.328
18 MAR 2024 - 18 MAR 2024 HARNLEN LOW NAM HUI UNITED HOLDINGS SDN. BHD. [SSH] -628 102,318 18.139 13 MAR 2024 - 13 MAR 2024 HH EMPLOYEES PROVIDENT FUND BOARD [SSH] 2,283 971,66	1.328 11.072 11.043 11.01
18 MAR 2024 - 18 MAR 2024 HARNLEN MR LOW KOK YAOW [DIR/CEO] -628 297,969 52.823 21 MAR 2024 - 21 MAR 2024 IJM KUMPULAN WANG PERSARAAN (DIPERBADANKAN) 511 337,62	1.328 11.072 11.043 11.01 11.033

FRIDAY MARCH 29 2024 Invest | 42

Notice Period is 17th Mar 2024 – 22nd Mar 2024 Notice Period is 17th Mar 2024 – 22nd Mar 2024 Notice Period is 17th Mar 2024 – 22nd Mar 2024											
			Bought / No. of Shares		Shares				Bought /	No. of Shares	
Effective Change Date	Stock Name	Buyer/ Seller Name [Classification]	(Sold) ['000]	After Tra		Effective Change Date	Stock Name	Buyer/ Seller Name [Classification]	(Sold) ['000]	After Tra	T -
19 MAR 2024 - 19 MAR 2024	IJM	KUMPULAN WANG PERSARAAN (DIPERBADANKAN)	Total 2,000	Total 337,116	% Held 9.615	15 MAR 2024 - 15 MAR 2024	MFCB	MR GOH NAN KIOH [SSH]	Total	Total 329,025	% Held 34.9
		[SSH]				15 MAR 2024 - 15 MAR 2024	MFCB	RUBBER THREAD INDUSTRIES (M) SDN BERHAD [SSH]	39	201,460	21.37
15 MAR 2024 - 15 MAR 2024	IJM	EMPLOYEES PROVIDENT FUND BOARD [SSH]	-800	615,964	17.568	15 MAR 2024 - 15 MAR 2024	MICROLN	MR MONTEIRO GERARD CLAIR [DIR/CEO]	-8,175	21,341	1.99
18 MAR 2024 - 18 MAR 2024	IJM	KUMPULAN WANG PERSARAAN (DIPERBADANKAN) [SSH]	1,720	335,116	9.558	15 MAR 2024 - 15 MAR 2024	MICROLN	OMESTI BERHAD [SSH]	-10,500	356,958	33.286
15 MAR 2024 - 15 MAR 2024	IJM	KUMPULAN WANG PERSARAAN (DIPERBADANKAN) [SSH]	513	333,396	9.509	15 MAR 2024 - 15 MAR 2024	MICROLN	OMESTI HOLDINGS BERHAD [SSH]	-10,500	356,958	33.286
13 MAR 2024 - 13 MAR 2024	IJM	EMPLOYEES PROVIDENT FUND BOARD [SSH]	-200	616,764	17.591	19 MAR 2024 - 19 MAR 2024 15 MAR 2024 - 15 MAR 2024	MISC	EMPLOYEES PROVIDENT FUND BOARD [SSH] EMPLOYEES PROVIDENT FUND BOARD [SSH]	-200 1,029	538,459 538,659	12.063
13 MAR 2024 - 13 MAR 2024	IJM	URUSHARTA JAMAAH SDN BHD [SSH]	-500	175,468	5.005	14 MAR 2024 - 14 MAR 2024	MISC	EMPLOYEES PROVIDENT FUND BOARD [SSH]	-329	537,631	12.007
19 MAR 2024 - 19 MAR 2024	INARI	EMPLOYEES PROVIDENT FUND BOARD [SSH]	610	350,003	9.323	13 MAR 2024 - 13 MAR 2024	MISC	EMPLOYEES PROVIDENT FUND BOARD [SSH]	1,464	537960	12.052
13 MAR 2024 - 13 MAR 2024	INARI	EMPLOYEES PROVIDENT FUND BOARD [SSH]	-350	348,877	9.293	18 MAR 2024 - 18 MAR 2024	MRDIY	EMPLOYEES PROVIDENT FUND BOARD [SSH]	200	521263	5.518
19 MAR 2024 - 19 MAR 2024 18 MAR 2024 - 18 MAR 2024	IOICORP	EMPLOYEES PROVIDENT FUND BOARD [SSH] EMPLOYEES PROVIDENT FUND BOARD [SSH]	2,619 870	717,513 714,894	11.566	15 MAR 2024 - 15 MAR 2024	MRDIY	EMPLOYEES PROVIDENT FUND BOARD [SSH]	3,401	521063	5.516
15 MAR 2024 - 15 MAR 2024	IOICORP	EMPLOYEES PROVIDENT FUND BOARD [SSH]	337	714,164	11.512	14 MAR 2024 - 14 MAR 2024 20 MAR 2024 - 20 MAR 2024	MRDIY	DATO' LAU KIM SAN [DIR/CEO]	5,877	517,662 750,292	5.48 73.558
14 MAR 2024 - 14 MAR 2024	IOICORP	EMPLOYEES PROVIDENT FUND BOARD [SSH]	937	713,827	11.506	20 MAR 2024 - 20 MAR 2024	MTEC	DATO LAU KIM SAN [SIK/CEO]	5,877	750,292	73.558
19 MAR 2024 - 19 MAR 2024	IOIPG	EMPLOYEES PROVIDENT FUND BOARD [SSH]	3,000	345,738	6.279	18 MAR 2024 - 18 MAR 2024	MTEC	DATO' LAU KIM SAN [DIR/CEO]	10,000	744,415	72.981
18 MAR 2024 - 18 MAR 2024	IOIPG	EMPLOYEES PROVIDENT FUND BOARD [SSH]	4,592	334,620	6.077	18 MAR 2024 - 18 MAR 2024	MTEC	DATO' LAU KIM SAN [SSH]	10,000	744,415	72.981
15 MAR 2024 - 15 MAR 2024 14 MAR 2024 - 14 MAR 2024	IOIPG	EMPLOYEES PROVIDENT FUND BOARD [SSH] EMPLOYEES PROVIDENT FUND BOARD [SSH]	-11,146 207	333,028 343,700	6.048	18 MAR 2024 - 18 MAR 2024	MTEC	MR TEE KOK HWA [DIR/CEO]	-200	800	0.078
15 MAR 2024 - 15 MAR 2024	JADEM	MR TAN BOON WOOI [DIR/CEO]	200	21,500	4.712	20 MAR 2024 - 20 MAR 2024	MYEG	KUMPULAN WANG PERSARAAN (DIPERBADANKAN) [SSH]	-600	529,441	7.097
20 MAR 2024 - 20 MAR 2024	JTIASA	GENINE CHAIN LIMITED [SSH]	-89	67,486	6.972	18 MAR 2024 - 18 MAR 2024	MYEG	KUMPULAN WANG PERSARAAN (DIPERBADANKAN) [SSH]	-1,656	530,041	7.105
20 MAR 2024 - 20 MAR 2024	JTIASA	MR CHANG MENG [SSH]	-89	67,486	6.972	15 MAR 2024 - 15 MAR 2024	MYEG	DATO' DR NORRAESAH BINTI HAJI MOHAMAD [DIR/	-4,000	36,207	0.485
20 MAR 2024 - 20 MAR 2024	JTIASA	MR HO CHEUNG CHOI [SSH]	-89	67,486	6.972			CEO]			
18 MAR 2024 - 19 MAR 2024 18 MAR 2024 - 19 MAR 2024	JTIASA JTIASA	GENINE CHAIN LIMITED [SSH] MR CHANG MENG [SSH]	-1,049 -1,049	67,575 67,575	6.981	13 MAR 2024 - 14 MAR 2024 13 MAR 2024 - 14 MAR 2024	NCT	DATO' SRI YAP NGAN CHOY [DIR/CEO] DATO' SRI YAP NGAN CHOY [SSH]	341	816,930 816,930	52.396 52.396
18 MAR 2024 - 19 MAR 2024	JTIASA	MR HO CHEUNG CHOI [SSH]	-1,049	67,575	6.981	13 MAR 2024 - 14 MAR 2024	NCT	DATO YAP FOOK CHOY [DIR/CEO]	341	810,451	51.98
15 MAR 2024 - 15 MAR 2024	JTIASA	GENINE CHAIN LIMITED [SSH]	-1,388	68,624	7.089	13 MAR 2024 - 14 MAR 2024	NCT	DATO' YAP FOOK CHOY [SSH]	341	810,451	51.98
15 MAR 2024 - 15 MAR 2024	JTIASA	MR CHANG MENG [SSH]	-1,388	68,624	7.089	13 MAR 2024 - 14 MAR 2024	NCT	YBG YAP CONSOLIDATED SDN. BHD. [SSH]	341	804,131	51.575
15 MAR 2024 - 15 MAR 2024	JTIASA	MR HO CHEUNG CHOI [SSH]	-1,388	68,624	7.089	19 MAR 2024 - 19 MAR 2024	NESTLE	EMPLOYEES PROVIDENT FUND BOARD [SSH]	80	24,764	10.56
20 MAR 2024 - 20 MAR 2024	KAWAN	MR GAN THIAM HOCK [DIR/CEO]	18	25,491 25,491	7.281	18 MAR 2024 - 18 MAR 2024	NESTLE	EMPLOYEES PROVIDENT FUND BOARD [SSH]	-9	24,684	10.526
20 MAR 2024 - 20 MAR 2024 19 MAR 2024 - 19 MAR 2024	KERJAYA	MR GAN THIAM HOCK [SSH] EMPLOYEES PROVIDENT FUND BOARD [SSH]	-400	84,123	6.671	15 MAR 2024 - 15 MAR 2024 14 MAR 2024 - 14 MAR 2024	NESTLE	EMPLOYEES PROVIDENT FUND BOARD [SSH] EMPLOYEES PROVIDENT FUND BOARD [SSH]	-31 154	24708	10.525
15 MAR 2024 - 15 MAR 2024	KERJAYA	EMPLOYEES PROVIDENT FUND BOARD [SSH]	-234	87,128	6.909	13 MAR 2024 - 13 MAR 2024	NESTLE	EMPLOYEES PROVIDENT FUND BOARD [SSH]	3	24553	10.471
14 MAR 2024 - 14 MAR 2024	KERJAYA	EMPLOYEES PROVIDENT FUND BOARD [SSH]	370	87,361	6.928	15 MAR 2024 - 15 MAR 2024	NICE	MISS PANG LING [SSH]	8,000	188600	13.894
18 MAR 2024 - 18 MAR 2024	KGB	MR SOO YUIT WENG [DIR/CEO]	70	470	0.239	18 MAR 2024 - 18 MAR 2024	OPPSTAR	DATO YEO ENG HONG [DIR/CEO]	30	560	0.088
19 MAR 2024 - 19 MAR 2024	KLCC	EMPLOYEES PROVIDENT FUND BOARD [SSH]	190	188,516	10.442	18 MAR 2024 - 20 MAR 2024	OPPSTAR	MR CHEAH HUN WAH [DIR/CEO]	-3,000	152635	23.854
19 MAR 2024 - 19 MAR 2024 18 MAR 2024 - 18 MAR 2024	KLCC	EMPLOYEES PROVIDENT FUND BOARD [SSH] EMPLOYEES PROVIDENT FUND BOARD [SSH]	190 -4	188,516 188,327	10.442	18 MAR 2024 - 20 MAR 2024 18 MAR 2024 - 20 MAR 2024	OPPSTAR OPPSTAR	MR CHEAH HUN WAH [SSH] MR NG MENG THAI [DIR/CEO]	-3,000	152635 146051	23.854
18 MAR 2024 - 18 MAR 2024	KLCC	EMPLOYEES PROVIDENT FUND BOARD [SSH]	-4	188,327	10.432	18 MAR 2024 - 20 MAR 2024	OPPSTAR	MR NG MENG THAI [SSH]	-3,000	146051	22.825
14 MAR 2024 - 14 MAR 2024	KLCC	EMPLOYEES PROVIDENT FUND BOARD [SSH]	329	188,331	10.432	18 MAR 2024 - 20 MAR 2024	OPPSTAR	MR TAN CHUN CHIAT [DIR/CEO]	-3,000	103632	16.195
14 MAR 2024 - 14 MAR 2024	KLCC	EMPLOYEES PROVIDENT FUND BOARD [SSH]	329	188,331	10.432	18 MAR 2024 - 20 MAR 2024	OPPSTAR	MR TAN CHUN CHIAT [SSH]	-3,000	103632	16.195
13 MAR 2024 - 13 MAR 2024	KLCC	EMPLOYEES PROVIDENT FUND BOARD [SSH]	500	188,001	10.414	22 MAR 2024 - 22 MAR 2024	ORIENT	DATIN LOH EAN [DIR/CEO]	6	42577	6.863
13 MAR 2024 - 13 MAR 2024 19 MAR 2024 - 19 MAR 2024	KLCC	EMPLOYEES PROVIDENT FUND BOARD [SSH] EMPLOYEES PROVIDENT FUND BOARD [SSH]	500 679	188,001 128,754	10.414	22 MAR 2024 - 22 MAR 2024 22 MAR 2024 - 22 MAR 2024	ORIENT	DATIN LOH EAN [SSH] DATO' SERI LIM SU TONG @ LIM CHEE TONG [DIR/CEO]	95	42577 236792	6.863 38.17
18 MAR 2024 - 18 MAR 2024	KLK	EMPLOYEES PROVIDENT FUND BOARD [SSH]	375	128,075	11.681	22 MAR 2024 - 22 MAR 2024	ORIENT	DATO' SERI LIM SU TONG @ LIM CHEE TONG [SSH]	95	236792	38.17
15 MAR 2024 - 15 MAR 2024	KLK	EMPLOYEES PROVIDENT FUND BOARD [SSH]	521	127,700	11.647	22 MAR 2024 - 22 MAR 2024	ORIENT	DATO' SERI LOH CHENG YEAN [SSH]	6	43178	6.96
14 MAR 2024 - 14 MAR 2024	KLK	EMPLOYEES PROVIDENT FUND BOARD [SSH]	984	127,204	11.602	22 MAR 2024 - 22 MAR 2024	ORIENT	DATO' SRI DATUK WIRA TAN HUI JING [DIR/CEO]	95	230547	37.163
13 MAR 2024 - 13 MAR 2024	KLK	EMPLOYEES PROVIDENT FUND BOARD [SSH]	-2,165	126,644	11.551	22 MAR 2024 - 22 MAR 2024	ORIENT	DATO' SRI DATUK WIRA TAN HUI JING [SSH]	95	230547	37.163
19 MAR 2024 - 19 MAR 2024 18 MAR 2024 - 18 MAR 2024	KOSSAN	EMPLOYEES PROVIDENT FUND BOARD [SSH] EMPLOYEES PROVIDENT FUND BOARD [SSH]	2,277	141,791 139,514	5.557	22 MAR 2024 - 22 MAR 2024 22 MAR 2024 - 22 MAR 2024	ORIENT	DATO' LIM KEAN SENG [SSH] DATO' WONG LUM KONG [DIR/CEO]	95	233825 42577	37.691 6.863
20 MAR 2024 - 22 MAR 2024	KUB	JAG CAPITAL HOLDINGS SDN BHD [SSH]	27,389	346,738	62.311	22 MAR 2024 - 22 MAR 2024	ORIENT	DATO' WONG LUM KONG [SSH]	6	42577	6.863
13 MAR 2024 - 13 MAR 2024	LAYHONG	DATO' YAP HOONG CHAI [DIR/CEO]	-86	277,921	37.54	22 MAR 2024 - 22 MAR 2024	ORIENT	DATUK LOH KIAN CHONG [DIR/CEO]	99	251902	40.605
20 MAR 2024 - 21 MAR 2024	LBS	TAN SRI DATO' SRI IR. (DR.) LIM HOCK SAN JP [DIR/ CEO]	300	611,322	39.705	22 MAR 2024 - 22 MAR 2024	ORIENT	DATUK LOH KIAN CHONG [SSH]	99	251902	40.605
20 MAR 2024 - 21 MAR 2024	LBS	TAN SRI DATO' SRI IR. (DR.) LIM HOCK SAN JP [SSH]	300	606,569	39.396	22 MAR 2024 - 22 MAR 2024	ORIENT	LOH CHENG YEAN HOLDINGS SDN BHD [SSH]	6	42234	6.808
18 MAR 2024 - 19 MAR 2024	LBS	TAN SRI DATO' SRI IR. (DR.) LIM HOCK SAN JP [DIR/ CEO]	150	611,022	39.686	22 MAR 2024 - 22 MAR 2024 22 MAR 2024 - 22 MAR 2024	ORIENT	LOH EAN HOLDINGS SDN BHD [SSH] LOH GIM EAN HOLDINGS SDN BHD [SSH]	95	42234 230547	6.808 37.163
18 MAR 2024 - 19 MAR 2024	LBS	TAN SRI DATO' SRI IR. (DR.) LIM HOCK SAN JP [SSH]	150	606,269	39.377	22 MAR 2024 - 22 MAR 2024	ORIENT	LOH KAR BEE HOLDINGS SDN BHD [SSH]	97	239155	38.551
21 MAR 2024 - 21 MAR 2024	LUXCHEM	MADAM CHIN SONG MOOI [DIR/CEO]	303	461,164	43.109	22 MAR 2024 - 22 MAR 2024	ORIENT	LOH PHOY YEN HOLDINGS SDN BHD [SSH]	95	230732	37.193
21 MAR 2024 - 21 MAR 2024	LUXCHEM	MADAM CHIN SONG MOOI [SSH]	303	461,164	43.109	22 MAR 2024 - 22 MAR 2024	ORIENT	MISS LIM EE HEAN [SSH]	95	232967	37.553
21 MAR 2024 - 21 MAR 2024	LUXCHEM	MR TANG YING SEE [DIR/CEO]	303	461,164	43.109	22 MAR 2024 - 22 MAR 2024	ORIENT	MISS LIM EE LING [SSH]	95	232967	37.553
21 MAR 2024 - 21 MAR 2024	LUXCHEM	MR TANG YING SEE [SSH]	303	461,164	43.109	22 MAR 2024 - 22 MAR 2024 22 MAR 2024 - 22 MAR 2024	ORIENT	MISS LOH OON LING [SSH] MISS LOH WEI-LYN [SSH]	97	239155 243653	38.551
15 MAR 2024 - 15 MAR 2024 15 MAR 2024 - 15 MAR 2024	LUXCHEM	MADAM CHIN SONG MOOI [DIR/CEO] MADAM CHIN SONG MOOI [SSH]	344	460,861 460,861	43.081	22 MAR 2024 - 22 MAR 2024 22 MAR 2024 - 22 MAR 2024	ORIENT	MISS TAN KHENG HWEE [DIR/CEO]	6	42406	6.836
15 MAR 2024 - 15 MAR 2024	LUXCHEM	MR TANG YING SEE [DIR/CEO]	344	460,861	43.081	22 MAR 2024 - 22 MAR 2024	ORIENT	MISS TAN KHENG HWEE [SSH]	6	42406	6.836
15 MAR 2024 - 15 MAR 2024	LUXCHEM	MR TANG YING SEE [SSH]	344	460,861	43.081	22 MAR 2024 - 22 MAR 2024	ORIENT	MISS TAN KHENG JU [SSH]	6	42320	6.822
21 MAR 2024 - 21 MAR 2024	M&A	CIK SITI NUR AISHAH BINTI ISHAK [SSH]	2,000	101,696	5.088	22 MAR 2024 - 22 MAR 2024	ORIENT	MR TAN HUI MING [SSH]	95	230585	37.169
15 MAR 2024 - 15 MAR 2024	MALAKOF	EMPLOYEES PROVIDENT FUND BOARD [SSH]	-1,878	488,957	10.005	22 MAR 2024 - 22 MAR 2024 22 MAR 2024 - 22 MAR 2024	ORIENT	MR TAN JU NGUAN [SSH] PACIFIC CARNIVAL SDN BHD [SSH]	94	42364 227915	6.829 36.739
14 MAR 2024 - 14 MAR 2024 21 MAR 2024 - 21 MAR 2024	MALAKOF MATRIX	EMPLOYEES PROVIDENT FUND BOARD [SSH] LEMBAGA TABUNG HAJI [SSH]	-322 250	490,835 67,348	5.382	19 MAR 2024 - 19 MAR 2024	ORIENT	EMPLOYEES PROVIDENT FUND BOARD [SSH]	-125	36033	5.808
20 MAR 2024 - 21 MAR 2024 20 MAR 2024 - 20 MAR 2024	MATRIX	LEMBAGA TABUNG HAJI [SSH]	250	67,098	5.362	21 MAR 2024 - 21 MAR 2024	ORIENT	DATIN LOH EAN [DIR/CEO]	80	42570	6.862
19 MAR 2024 - 19 MAR 2024	MATRIX	LEMBAGA TABUNG HAJI [SSH]	250	66,848	5.342	21 MAR 2024 - 21 MAR 2024	ORIENT	DATIN LOH EAN [SSH]	80	42570	6.862
18 MAR 2024 - 18 MAR 2024	MATRIX	LEMBAGA TABUNG HAJI [SSH]	250	66,598	5.322	21 MAR 2024 - 21 MAR 2024	ORIENT	DATO' SERI LIM SU TONG @ LIM CHEE TONG [DIR/CEO]	1,234	236813	38.173
15 MAR 2024 - 15 MAR 2024	MATRIX	LEMBAGA TABUNG HAJI [SSH]	100	66,348	5.302	21 MAR 2024 - 21 MAR 2024 21 MAR 2024 - 21 MAR 2024	ORIENT	DATO' SERI LIM SU TONG @ LIM CHEE TONG [SSH]	1,234	236813	38.173
19 MAR 2024 - 19 MAR 2024 19 MAR 2024 - 19 MAR 2024	MAYBANK MAYBANK	EMPLOYEES PROVIDENT FUND BOARD [SSH] AMANAHRAYA TRUSTEES BERHAD - AMANAH SAHAM	6,453 -1,000	1,436,153 3,630,710	11.902 30.088	21 MAR 2024 - 21 MAR 2024 21 MAR 2024 - 21 MAR 2024	ORIENT	DATO' SERI LOH CHENG YEAN [SSH] DATO' SRI DATUK WIRA TAN HUI JING [DIR/CEO]	1,234	43172 230568	6.959 37.167
		BUMIPUTERA [SSH]				21 MAR 2024 - 21 MAR 2024	ORIENT	DATO' SRI DATUK WIRA TAN HUI JING [SSH]	1,234	230568	37.167
18 MAR 2024 - 18 MAR 2024	MAYBANK	EMPLOYEES PROVIDENT FUND BOARD [SSH]	2,202	1,429,700	11.848	21 MAR 2024 - 21 MAR 2024	ORIENT	DATO' LIM KEAN SENG [SSH]	1,234	233846	37.695
18 MAR 2024 - 18 MAR 2024	MAYBANK	AMANAHRAYA TRUSTEES BERHAD - AMANAH SAHAM BUMIPUTERA [SSH]	-2,340	3,631,710	30.096	21 MAR 2024 - 21 MAR 2024	ORIENT	DATO' WONG LUM KONG [DIR/CEO]	80	42570	6.862
15 MAR 2024 - 15 MAR 2024	MAYBANK	EMPLOYEES PROVIDENT FUND BOARD [SSH]	5,111	1,427,498	11.83	21 MAR 2024 - 21 MAR 2024	ORIENT	DATO' WONG LUM KONG [SSH]	80	42570	6.862
14 MAR 2024 - 14 MAR 2024	MAYBANK	EMPLOYEES PROVIDENT FUND BOARD [SSH]	4,152	1,422,387	11.787	21 MAR 2024 - 21 MAR 2024 21 MAR 2024 - 21 MAR 2024	ORIENT	DATUK LOH KIAN CHONG [DIR/CEO] DATUK LOH KIAN CHONG [SSH]	1,278	251919 251919	40.608
13 MAR 2024 - 13 MAR 2024	MAYBANK MAYU	EMPLOYEES PROVIDENT FUND BOARD [SSH]	735	1,418,234 25	11.753	21 MAR 2024 - 21 MAR 2024 21 MAR 2024 - 21 MAR 2024	ORIENT	LOH CHENG YEAN HOLDINGS SDN BHD [SSH]	1,278	42227	6.807
18 MAR 2024 - 18 MAR 2024 18 MAR 2024 - 18 MAR 2024	MAYU	MISS TAN QIAN HUI [DIR/CEO] MR TAN KIM HEE [DIR/CEO]	25	53,525	0.006 12.063	21 MAR 2024 - 21 MAR 2024	ORIENT	LOH EAN HOLDINGS SDN BHD [SSH]	80	42227	6.807
18 MAR 2024 - 18 MAR 2024	MAYU	MR TAN KIM HEE [SSH]	25	53,525	12.063	21 MAR 2024 - 21 MAR 2024	ORIENT	LOH GIM EAN HOLDINGS SDN BHD [SSH]	1,234	230568	37.167
15 MAR 2024 - 15 MAR 2024	MFCB	CAM PROPERTY (MALAYSIA) SDN BHD [SSH]	39	201,460	21.369	21 MAR 2024 - 21 MAR 2024	ORIENT	LOH KAR BEE HOLDINGS SDN BHD [SSH]	1,251	239174	38.554
15 MAR 2024 - 15 MAR 2024	MFCB	CAMASIA LIMITED [SSH]	39	202,945	21.527	21 MAR 2024 - 21 MAR 2024	ORIENT	LOH PHOY YEN HOLDINGS SDN BHD [SSH]	1,234	230753	37.197
15 MAR 2024 - 15 MAR 2024	MECB	GOH NAN KIOH [DIR/CEO]	39	329025	34.9	21 MAR 2024 - 21 MAR 2024 21 MAR 2024 - 21 MAR 2024	ORIENT	MISS LIM EE HEAN [SSH] MISS LIM EE LING [SSH]	1,234	232989	37.557 37.557
15 MAR 2024 - 15 MAR 2024 15 MAR 2024 - 15 MAR 2024	MFCB MFCB	KEEN CAPITAL INVESTMENT LIMITED [SSH] LAJU RIANG SDN BHD [SSH]	39	278,230	29.512	21 MAR 2024 - 21 MAR 2024	ORIENT	MISS LOH OON LING [SSH]	1,251	239174	38.554
		ctivity is extracted from <u>www.shareinvestor.com/fu</u>				n on this many is provided as a	aan iaa ta sa				

FRIDAY MARCH 29 2024 Invest | 43

Notice Period is 17th Mar	2024 – 22n	nd Mar 2024				Notice Period is 17th Ma	ar 2024 – 22ı	nd Mar 2024			
S	Stock		Bought /	No. of S		Stock			Bought /	No. of Shares After Trade ['000]	
	Name	Buyer/ Seller Name [Classification]	(Sold) ['000]	After Tra		Effective Change Date	Stock Name	Buyer/ Seller Name [Classification]	(Sold) ['000]		
			Total	Total	% Held				Total	Total	% Held
	ORIENT	MISS LOH WEI-LYN [SSH]	1,278	243671	39.279	20 MAR 2024 - 20 MAR 2024	PCCS	MADAM TAN KWEE KEE [SSH]	93	103773	47.043
	ORIENT	MISS TAN KHENG HWEE [DIR/CEO]	80	42399	6.835	20 MAR 2024 - 20 MAR 2024	PCCS	MR CHAN CHOO SING [SSH]	93	103773	47.043
	ORIENT	MISS TAN KHENG HUEE [SSH]	80	42399 42313	6.835	20 MAR 2024 - 20 MAR 2024	PCCS	MR CHAN WEE KIANG [DIR/CEO]	93	95707 95707	43.387
	ORIENT	MISS TAN KHENG JU [SSH] MR TAN HUI MING [SSH]	1,234	230606	6.821 37.173	20 MAR 2024 - 20 MAR 2024 18 MAR 2024 - 18 MAR 2024	PELIKAN	MR CHAN WEE KIANG [SSH] LOO HOOI KEAT [DIR/CEO]	34,065	144209	23.907
	ORIENT	MR TAN JU NGUAN [SSH]	80	42358	6.828	18 MAR 2024 - 18 MAR 2024	PELIKAN	MR LOO HOO! KEAT [SIN 626]	34,065	144070	23.884
	ORIENT	PACIFIC CARNIVAL SDN BHD [SSH]	1,219	227937	36.742	18 MAR 2024 - 18 MAR 2024	PENTA	KUMPULAN WANG PERSARAAN (DIPERBADANKAN)	1,000	43768	6.154
	ORIENT	EMPLOYEES PROVIDENT FUND BOARD [SSH]	-25	36158	5.828	10 110 110 110 110 110 110 110 110 110	T EITIN	[SSH]	1,000	40700	0.104
	ORIENT	DATIN LOH EAN [DIR/CEO]	1,039	42490	6.849	18 MAR 2024 - 18 MAR 2024	PESTECH	MR LIM PAY CHUAN [DIR/CEO]	-5,000	141542	14.376
	ORIENT	DATIN LOH EAN [SSH]	1,039	42490	6.849	18 MAR 2024 - 18 MAR 2024	PESTECH	MR LIM PAY CHUAN [SSH]	-5,000	141542	14.376
20 MAR 2024 - 20 MAR 2024 O	ORIENT	DATO' SERI LIM SU TONG @ LIM CHEE TONG [DIR/CEO]	-3,536	237087	38.217	18 MAR 2024 - 18 MAR 2024	PESTECH	MR LIM AH HOCK [DIR/CEO]	-10,000	253987	25.797
20 MAR 2024 - 20 MAR 2024 O	ORIENT	DATO' SERI LIM SU TONG @ LIM CHEE TONG [SSH]	-3,536	237087	38.217	18 MAR 2024 - 18 MAR 2024	PESTECH	MR LIM AH HOCK [SSH]	-10,000	253987	25.797
20 MAR 2024 - 20 MAR 2024 O	ORIENT	DATO' SERI LOH CHENG YEAN [SSH]	1,039	43092	6.946	19 MAR 2024 - 19 MAR 2024	PETGAS	EMPLOYEES PROVIDENT FUND BOARD [SSH]	338	254721	12.873
20 MAR 2024 - 20 MAR 2024 O	ORIENT	DATO' SRI DATUK WIRA TAN HUI JING [DIR/CEO]	-3,536	230841	37.211	18 MAR 2024 - 18 MAR 2024	PETGAS	EMPLOYEES PROVIDENT FUND BOARD [SSH]	-48	254443	12.859
20 MAR 2024 - 20 MAR 2024 O	ORIENT	DATO' SRI DATUK WIRA TAN HUI JING [SSH]	-3,536	230841	37.211	15 MAR 2024 - 15 MAR 2024	PETGAS	EMPLOYEES PROVIDENT FUND BOARD [SSH]	4,000	254491	12.861
20 MAR 2024 - 20 MAR 2024 O	ORIENT	DATO' LIM KEAN SENG [SSH]	-3,536	234120	37.739	14 MAR 2024 - 14 MAR 2024	PETGAS	EMPLOYEES PROVIDENT FUND BOARD [SSH]	-2,255	250491	12.659
20 MAR 2024 - 20 MAR 2024 O	ORIENT	DATO' WONG LUM KONG [DIR/CEO]	1,039	42490	6.849	13 MAR 2024 - 13 MAR 2024	PETGAS	EMPLOYEES PROVIDENT FUND BOARD [SSH]	-332	252746	12.773
20 MAR 2024 - 20 MAR 2024 O	ORIENT	DATO' WONG LUM KONG [SSH]	1,039	42490	6.849	15 MAR 2024 - 15 MAR 2024	PGF	EQUAPLUS SDN BHD [SSH]	-10,820 -10,820	74019	40.96 45.09
20 MAR 2024 - 20 MAR 2024 O	ORIENT	DATUK LOH KIAN CHONG [DIR/CEO]	-2,962	252148	40.645	15 MAR 2024 - 15 MAR 2024 15 MAR 2024 - 15 MAR 2024	PGF	MR FONG WAH KAI [DIR/CEO] MR FONG WAH KAI [SSH]	-10,820	74019	45.09
20 MAR 2024 - 20 MAR 2024 O	ORIENT	DATUK LOH KIAN CHONG [SSH]	-2,962	252148	40.645	15 MAR 2024 - 15 MAR 2024	PICORP	ENCIK ZAID BIN ABDULLAH [DIR/CEO]	-5,739	343507	52.414
20 MAR 2024 - 20 MAR 2024 O	ORIENT	LOH CHENG YEAN HOLDINGS SDN BHD [SSH]	1,039	42147	6.794	15 MAR 2024 - 15 MAR 2024	PICORP	ENCIK ZAID BIN ABDULLAH [SSH]	-5,739	343030	52.341
	ORIENT	LOH EAN HOLDINGS SDN BHD [SSH]	1,039	42147	6.794	15 MAR 2024 - 15 MAR 2024	PICORP	PUAN ZAIDAH BINTI MOHD SALLEH [DIR/CEO]	-5,739	307401	46.905
	ORIENT	LOH GIM EAN HOLDINGS SDN BHD [SSH]	-3,536	230841	37.211	15 MAR 2024 - 15 MAR 2024	PICORP	PUAN ZAIDAH BINTI MOHD SALLEH [SSH]	-5,739	306925	46.832
	ORIENT	LOH KAR BEE HOLDINGS SDN BHD [SSH]	-3,317	239431	38.595	15 MAR 2024 - 15 MAR 2024	PICORP	ZAID & ZAIDAH (L) FOUNDATION [SSH]	-5,739	298155	45.494
	ORIENT	LOH PHOY YEN HOLDINGS SDN BHD [SSH]	-3,536	231026	37.241	15 MAR 2024 - 15 MAR 2024	PICORP	ZAIYADAL SDN BHD (FORMERLY KNOWN AS ZAIYADAL	-5,739	298155	45.494
	ORIENT	MISS LIM EE HEAN [SSH]	-3,536	233262	37.601			KELUARGA SDN BHD) [SSH]			
	ORIENT	MISS LIM EE LING [SSH]	-3,536	233262	37.601	15 MAR 2024 - 15 MAR 2024	PICORP	ZKSB HOLDINGS SDN BHD [SSH]	-5,739	298155	45.494
	ORIENT	MISS LOH OON LING [SSH]	-3,317	239431	38.595	20 MAR 2024 - 22 MAR 2024	PJBUMI	PUAN HAFIDAH BINTI PAWANCHIK [SSH]	-437	5046	6.154
	ORIENT	MISS LOH WEI-LYN [SSH]	-2,972 1,039	243901 42319	39.316 6.822	14 MAR 2024 - 19 MAR 2024	PJBUMI	PUAN HAFIDAH BINTI PAWANCHIK [SSH]	-335	5483	6.687
	ORIENT	MISS TAN KHENG HWEE [DIR/CEO]	1,039	42319	6.822	19 MAR 2024 - 19 MAR 2024	PPB	EMPLOYEES PROVIDENT FUND BOARD [SSH]	560	140111	9.849
	ORIENT	MISS TAN KHENG HWEE [SSH] MISS TAN KHENG JU [SSH]	1,039	42319	6.822	18 MAR 2024 - 18 MAR 2024	PPB	EMPLOYEES PROVIDENT FUND BOARD [SSH]	573	139549	9.809
	ORIENT	MR TAN HUI MING [SSH]	-3,536	230880	37.217	15 MAR 2024 - 15 MAR 2024	PPB	EMPLOYEES PROVIDENT FUND BOARD [SSH]	54	138976	9.769
	ORIENT	MR TAN JU NGUAN [SSH]	1,039	42278	6.815	14 MAR 2024 - 14 MAR 2024	PPB	EMPLOYEES PROVIDENT FUND BOARD [SSH]	558	138922	9.765
	ORIENT	PACIFIC CARNIVAL SDN BHD [SSH]	-3,725	228225	36.789	13 MAR 2024 - 13 MAR 2024 14 MAR 2024 - 15 MAR 2024	PPB	EMPLOYEES PROVIDENT FUND BOARD [SSH]	278	138357	9.726
	ORIENT	DATIN LOH EAN [DIR/CEO]	5,845	41451	6.682	14 MAR 2024 - 15 MAR 2024	PTARAS PTARAS	DR CHIU HONG KEONG [DIR/CEO]	152 152	96802 96802	58.362 58.362
	ORIENT	DATIN LOH EAN [SSH]	5,845	41451	6.682	14 MAR 2024 - 15 MAR 2024	PTARAS	DR CHIU HONG KEONG [SSH] MADAM KHOO YOK KEE [DIR/CEO]	152	96802	58.363
	ORIENT	DATO' SERI LIM SU TONG @ LIM CHEE TONG [DIR/CEO]	-11,818	240623	38.787	14 MAR 2024 - 15 MAR 2024	PTARAS	MADAM KHOO YOK KEE [SSH]	152	96802	58.363
19 MAR 2024 - 19 MAR 2024 O	ORIENT	DATO' SERI LIM SU TONG @ LIM CHEE TONG [SSH]	-11,818	240623	38.787	14 MAR 2024 - 15 MAR 2024	PTARAS	PINTARAS BINA SDN BHD [SSH]	152	60036	36.196
19 MAR 2024 - 19 MAR 2024 O	ORIENT	DATO' SERI LOH CHENG YEAN [SSH]	5,845	42052	6.778	21 MAR 2024 - 21 MAR 2024	PWROOT	MR WONG TAK KEONG [DIR/CEO]	-50	51506	11.157
19 MAR 2024 - 19 MAR 2024 O	ORIENT	DATO' SRI DATUK WIRA TAN HUI JING [DIR/CEO]	-11,818	234378	37.781	21 MAR 2024 - 21 MAR 2024	PWROOT	MR WONG TAK KEONG [SSH]	-50	51506	11.157
19 MAR 2024 - 19 MAR 2024 O	ORIENT	DATO' SRI DATUK WIRA TAN HUI JING [SSH]	-11,818	234378	37.781	18 MAR 2024 - 18 MAR 2024	QL	CHIA SEONG FATT [DIR/CEO]	-1,493	289199	11.883
19 MAR 2024 - 19 MAR 2024 O	ORIENT	DATO' LIM KEAN SENG [SSH]	-11,818	237656	38.309	18 MAR 2024 - 18 MAR 2024	QL	CHIA SEONG FATT [SSH]	-1,493	289199	11.883
19 MAR 2024 - 19 MAR 2024 O	ORIENT	DATO' WONG LUM KONG [DIR/CEO]	5,845	41451	6.682	18 MAR 2024 - 18 MAR 2024	QL	CHIA SEONG POW [SSH]	-1,497	295497	12.142
19 MAR 2024 - 19 MAR 2024 O	ORIENT	DATO' WONG LUM KONG [SSH]	5,845	41451	6.682	18 MAR 2024 - 18 MAR 2024	QL	CHIA SONG KUN [DIR/CEO]	-1,439	1003213	41.222
19 MAR 2024 - 19 MAR 2024 O	ORIENT	DATUK LOH KIAN CHONG [DIR/CEO]	-11,763	255110	41.123	18 MAR 2024 - 18 MAR 2024	QL	CHIA SONG KUN [SSH]	-1,439	1003213	41.222
19 MAR 2024 - 19 MAR 2024 O	ORIENT	DATUK LOH KIAN CHONG [SSH]	-11,763	255110	41.123	18 MAR 2024 - 18 MAR 2024	QL	MR CHEAH JUW TECK [DIR/CEO]	341	7036	0.289
19 MAR 2024 - 19 MAR 2024 O	ORIENT	LOH CHENG YEAN HOLDINGS SDN BHD [SSH]	5,845	41108	6.626	18 MAR 2024 - 18 MAR 2024	QL	MR CHIA LIK KHAI [DIR/CEO]	236	3087	0.127
19 MAR 2024 - 19 MAR 2024 O	ORIENT	LOH EAN HOLDINGS SDN BHD [SSH]	5,845	41108	6.626	18 MAR 2024 - 18 MAR 2024	QL	MR CHIA MAK HOOI [DIR/CEO]	216	4948	0.203
19 MAR 2024 - 19 MAR 2024 O	ORIENT	LOH GIM EAN HOLDINGS SDN BHD [SSH]	-11,818	234378	37.781	18 MAR 2024 - 18 MAR 2024	QL	MR CHIA SEONG POW [DIR/CEO]	-1,497	295497	12.142
19 MAR 2024 - 19 MAR 2024 O	ORIENT	LOH KAR BEE HOLDINGS SDN BHD [SSH]	-11,803	242748	39.131	18 MAR 2024 - 18 MAR 2024	QL	MR CHIA SONG SWA [DIR/CEO]	29	5653	0.232
	ORIENT	LOH PHOY YEN HOLDINGS SDN BHD [SSH]	-11,818	234563	37.811	15 MAR 2024 - 15 MAR 2024	RAMSSOL	MISS LEE MIEW LAN [DIR/CEO]	-500	17096	13.935
	ORIENT	MISS LIM EE HEAN [SSH]	-11,818	236798	38.171	19 MAR 2024 - 19 MAR 2024	RGB	DATO' SERI CHUAH KIM SEAH [DIR/CEO]	1,000	468463	30.403
	ORIENT	MISS LIM EE LING [SSH]	-11,818	236798	38.171	19 MAR 2024 - 19 MAR 2024	RGB	DATO' SERI CHUAH KIM SEAH [SSH]	1,000	468062	30.377
	ORIENT	MISS LOH OON LING [SSH]	-11,803	242748	39.13	22 MAR 2024 - 22 MAR 2024	RGTECH	MR TEVANAIGAM RANDY CHITTY [DIR/CEO]	-50	2050	0.39
	ORIENT	MISS LOH WEI-LYN [SSH]	-11,763	246873	39.795	19 MAR 2024 - 19 MAR 2024	RHBBANK	EMPLOYEES PROVIDENT FUND BOARD [SSH]	11,653	1709186	39.875
	ORIENT	MISS TAN KHENG HWEE [DIR/CEO]	5,845	41280	6.654	18 MAR 2024 - 18 MAR 2024	RHBBANK	EMPLOYEES PROVIDENT FUND BOARD [SSH]	-6,611	1697533	39.603
	ORIENT	MISS TAN KHENG HWEE [SSH]	5,845	41280	6.654	19 MAR 2024 - 19 MAR 2024	RHBBANK	KUMPULAN WANG PERSARAAN (DIPERBADANKAN) [SSH]	-3,574	253016	5.903
	ORIENT	MISS TAN KHENG JU [SSH]	5,845 -11,818	41194 234416	6.64 37.787	15 MAR 2024 - 15 MAR 2024	RHBBANK	EMPLOYEES PROVIDENT FUND BOARD [SSH]	-6,700	1704144	39.757
	ORIENT	MR TAN HUI MING [SSH] MR TAN JU NGUAN [SSH]	5,845	41239	6.647	14 MAR 2024 - 14 MAR 2024	RHBBANK	EMPLOYEES PROVIDENT FUND BOARD [SSH]	-6,899	1710844	39.914
	ORIENT	PACIFIC CARNIVAL SDN BHD [SSH]	-11,834	231951	37.39	13 MAR 2024 - 13 MAR 2024	RHBBANK	EMPLOYEES PROVIDENT FUND BOARD [SSH]	-7,722	1717742	40.075
	ORIENT	BOON SIEW SDN BHD [SSH]	-17,085	53210	8.577	20 MAR 2024 - 21 MAR 2024	RSAWIT	MR TIONG CHIONG IE [DIR/CEO]	1,000	7084	0.347
	ORIENT	DATO' SERI LIM SU TONG @ LIM CHEE TONG [DIR/CEO]	-17,085	252442	40.692	19 MAR 2024 - 19 MAR 2024	SAPIND	MR КОН КОК НООІ [SSH]	3	7057	9.696
	ORIENT	DATO' SERI LIM SU TONG @ LIM CHEE TONG [SSH]	-17,085	252442	40.692	14 MAR 2024 - 14 MAR 2024	SAPIND	MR КОН КОК НООІ [SSH]	2	7054	9.692
	ORIENT	DATO' SRI DATUK WIRA TAN HUI JING [DIR/CEO]	-17,085	246196	39.686	20 MAR 2024 - 20 MAR 2024	SCBUILD	MR LOH BOON GINN [DIR/CEO]	-263,560	387781	12.035
	ORIENT	DATO' SRI DATUK WIRA TAN HUI JING [SSH]	-17,085	246196	39.686	20 MAR 2024 - 20 MAR 2024	SCBUILD	MR LOH BOON GINN [SSH]	-263,560	387781	12.035
	ORIENT	DATO' LIM KEAN SENG [SSH]	-17,085	249475	40.214	20 MAR 2024 - 20 MAR 2024	SCBUILD	SINCERE REWARDS SDN. BHD. [SSH]	263,560	1013425	31.451
	ORIENT	DATUK LOH KIAN CHONG [DIR/CEO]	-16,269	266873	43.019	20 MAR 2024 - 20 MAR 2024	SCBUILD	VANTAGE MATRIX SDN. BHD. [SSH]	263,560	1013425	31.451
18 MAR 2024 - 18 MAR 2024 O	ORIENT	DATUK LOH KIAN CHONG [SSH]	-16,269	266873	43.019	18 MAR 2024 - 18 MAR 2024	SCBUILD	MISS CHUAN AI MAY [SSH]	204,562	590261	18.318
18 MAR 2024 - 18 MAR 2024 O	ORIENT	LOH GIM EAN HOLDINGS SDN BHD [SSH]	-17,085	246196	39.686	18 MAR 2024 - 18 MAR 2024	SCBUILD	MR LOH BOON GINN [DIR/CEO]	-204,562	651341	20.214
18 MAR 2024 - 18 MAR 2024 O	ORIENT	LOH KAR BEE HOLDINGS SDN BHD [SSH]	-17,085	254551	41.032	18 MAR 2024 - 18 MAR 2024	SCBUILD	MR LOH BOON GINN [SSH]	-204,562	651341	20.214
18 MAR 2024 - 18 MAR 2024 O	ORIENT	LOH PHOY YEN HOLDINGS SDN BHD [SSH]	-17,085	246381	39.715	18 MAR 2024 - 18 MAR 2024	SCBUILD	SC ESTATE WORLD SDN. BHD. [SSH]	204,562	590261	18.318
18 MAR 2024 - 18 MAR 2024 O	ORIENT	MISS LIM EE HEAN [SSH]	-17,085	248617	40.076	19 MAR 2024 - 19 MAR 2024	SEEHUP	MISS LEE SEOK PENG [SSH]	12,745	12745	16.03
18 MAR 2024 - 18 MAR 2024 O	ORIENT	MISS LIM EE LING [SSH]	-17,085	248617	40.076	19 MAR 2024 - 19 MAR 2024	SEEHUP	MR LEE CHOR MIN [DIR/CEO]	12,745	15845	19.93
18 MAR 2024 - 18 MAR 2024 O	ORIENT	MISS LOH OON LING [SSH]	-17,085	254551	41.033	19 MAR 2024 - 19 MAR 2024	SEEHUP	MR LEE CHOR MIN [SSH]	12,745	15845	19.93
	ORIENT	MISS LOH WEI-LYN [SSH]	-16,269	258636	41.691	18 MAR 2024 - 19 MAR 2024	SERNKOU	GENIUS SUCCESS CAPITAL SDN BHD [SSH]	-11,000	56910	5.279
	ORIENT	MR TAN HUI MING [SSH]	-17,085	246235	39.692	18 MAR 2024 - 19 MAR 2024	SERNKOU	MR LOW PENG SIAN @ CHUA PENG SIAN [DIR/CEO]	-2,000	264009	24.489
	ORIENT	PACIFIC CARNIVAL SDN BHD [SSH]	-17,085	243785	39.297	18 MAR 2024 - 19 MAR 2024	SERNKOU	MR LOW PENG SIAN @ CHUA PENG SIAN [SSH]	-2,000	264009	24.489
21 MAR 2024 - 21 MAR 2024 PA	PADINI	KUMPULAN WANG PERSARAAN (DIPERBADANKAN) [SSH]	500	56997	8.663	15 MAR 2024 - 15 MAR 2024	SERNKOU	GENIUS SUCCESS CAPITAL SDN BHD [SSH]	-11,900	67910	6.299
19 MAR 2024 - 19 MAR 2024 PA	PADINI	KUMPULAN WANG PERSARAAN (DIPERBADANKAN)	50	56497	8.587	15 MAR 2024 - 15 MAR 2024	SERNKOU	MR LOW PENG SIAN @ CHUA PENG SIAN [DIR/CEO]	-11,900	266009	24.674
		[SSH]				15 MAR 2024 - 15 MAR 2024 19 MAR 2024 - 19 MAR 2024	SERNKOU	MR LOW PENG SIAN @ CHUA PENG SIAN [SSH]	-11,900 500	266009	24.674 67.638
18 MAR 2024 - 18 MAR 2024 PA	PADINI	KUMPULAN WANG PERSARAAN (DIPERBADANKAN) [SSH]	59	56447	8.579	19 MAR 2024 - 19 MAR 2024 19 MAR 2024 - 19 MAR 2024	SFPTECH	MR KEOH BENG HUAT [SSH] MR KEOH BENG HUAT [DIR/CEO]	500	1623321 1653321	68.888
19 MAR 2024 - 19 MAR 2024 PA	PANTECH	MR TAN ANG ANG [DIR/CEO]	63	13183	1.584	18 MAR 2024 - 18 MAR 2024	SHCHAN	DATO' CHOO KENG WENG [DIR/CEO]	-1	62247	21.253
	PBBANK	EMPLOYEES PROVIDENT FUND BOARD [SSH]	15,352	3026605	15.59	18 MAR 2024 - 18 MAR 2024	SHCHAN	DATO CHOO KENG WENG [DIR/CEO]	-1	62247	21.253
		EMPLOYEES PROVIDENT FUND BOARD [SSH]	6,937	3011253	15.51	18 MAR 2024 - 18 MAR 2024	SHCHAN	MR CHOO KIN CHOONG [DIR/CEO]	-1	62247	21.253
18 MAR 2024 - 18 MAR 2024 PI	PBBANK	EMPLOTEES PROVIDENT FOIND BOARD ISSET					-				_
	PBBANK PBBANK	EMPLOYEES PROVIDENT FUND BOARD [SSH]	2,313	3004316	15.48	18 MAR 2024 - 18 MAR 2024	SHCHAN	MR CHOO KIN CHOONG [SSH]	-1	62247	21.253
15 MAR 2024 - 15 MAR 2024 PI			2,313 13,952	3004316 3002003	15.48 15.47	18 MAR 2024 - 18 MAR 2024 18 MAR 2024 - 18 MAR 2024	SHCHAN	MR CHOO KIN CHOONG [SSH] SENG HOE & CHOONG CORPORATION SDN BHD [SSH]	-1 -1	62247 23496	21.253 8.023
15 MAR 2024 - 15 MAR 2024 PI 14 MAR 2024 - 14 MAR 2024 PI	PBBANK	EMPLOYEES PROVIDENT FUND BOARD [SSH]									_
15 MAR 2024 - 15 MAR 2024 PI 14 MAR 2024 - 14 MAR 2024 PI 13 MAR 2024 - 13 MAR 2024 PI	PBBANK PBBANK	EMPLOYEES PROVIDENT FUND BOARD [SSH] EMPLOYEES PROVIDENT FUND BOARD [SSH]	13,952	3002003	15.47	18 MAR 2024 - 18 MAR 2024	SHCHAN	SENG HOE & CHOONG CORPORATION SDN BHD [SSH]	-1	23496	8.023



Notice Period is 17th Mar 2024 – 22nd Mar 2024				Notice Period is 17th Ma							
Effective Change Date	Stock	Buyer/ Seller Name [Classification]	Bought / (Sold) ['000]	No. of S After Tra		Effective Change Date Stock		Buyer/ Seller Name [Classification]	Bought / (Sold) ['000]	No. of S After Tra	
Effective change bate	Name	bayer/ serier Name [classification]	Total	Total	% Held	Effective change bate	Name	Buyer, Selier Nume [classification]	Total	Total	% Held
18 MAR 2024 - 18 MAR 2024	SHCHAN	TUNAS SELATAN SDN BHD [SSH]	-1	78496	26.802	20 MAR 2024 - 20 MAR 2024	TANCO	DATO' SRI ANDREW TAN JUN SUAN [DIR/CEO]	1,800	1042535	50.248
14 MAR 2024 - 14 MAR 2024 14 MAR 2024 - 14 MAR 2024	SHCHAN	DATO' CHOO KENG WENG [DIR/CEO] DATO' CHOO KENG WENG [SSH]	-1	62248	21.254	20 MAR 2024 - 20 MAR 2024 20 MAR 2024 - 20 MAR 2024	TANCO	DATO' SRI ANDREW TAN JUN SUAN [DIR/CEO] DATO' SRI ANDREW TAN JUN SUAN [SSH]	-5,500 1,800	143402 1042535	21.209 50.248
14 MAR 2024 - 14 MAR 2024	SHCHAN	MR CHOO KIN CHOONG [DIR/CEO]	-1	62248	21.254	14 MAR 2024 - 18 MAR 2024	TECHBASE	MR LAU MONG YING [SSH]	-3,587	14465	5.243
14 MAR 2024 - 14 MAR 2024	SHCHAN	MR CHOO KIN CHOONG [SSH]	-1	62248	21.254	14 MAR 2024 - 15 MAR 2024	TECHBASE	MR LAU MONG YING [SSH]	-5,780	18052	6.543
14 MAR 2024 - 14 MAR 2024	SHCHAN	SENG HOE & CHOONG CORPORATION SDN BHD [SSH]	-1	23497	8.023	19 MAR 2024 - 19 MAR 2024	TENAGA	EMPLOYEES PROVIDENT FUND BOARD [SSH]	1,300	999075	17.26
14 MAR 2024 - 14 MAR 2024	SHCHAN	TAN SRI DATO' SERI HAJI ESA BIN HAJI MOHAMED [SSH]	-1	95236	32.517	13 MAR 2024 - 13 MAR 2024 19 MAR 2024 - 20 MAR 2024	TENAGA	EMPLOYEES PROVIDENT FUND BOARD [SSH] MR NA HAP CHENG [SSH]	106	997775 154890	17.24 52.803
14 MAR 2024 - 14 MAR 2024	SHCHAN	TUNAS SELATAN SDN BHD [SSH]	-1	78497	26.802	22 MAR 2024 - 22 MAR 2024	THETA	ENCIK ZAINAL 'ABIDIN BIN ABD JALIL [DIR/CEO]	-4,000	16000	13.563
20 MAR 2024 - 20 MAR 2024	SIME	KUMPULAN WANG PERSARAAN (DIPERBADANKAN) [SSH]	185	522691	7.669	22 MAR 2024 - 22 MAR 2024	THETA	ENCIK ZAINAL 'ABIDIN BIN ABD JALIL [SSH]	-4,000	16000	13.563
18 MAR 2024 - 18 MAR 2024	SIME	EMPLOYEES PROVIDENT FUND BOARD [SSH]	-146	964839	14.156	22 MAR 2024 - 22 MAR 2024	THETA	PUAN HASLINAH BINTI HASSAN [SSH]	-4,000	16000	13.563
15 MAR 2024 - 15 MAR 2024	SIME	AMANAHRAYA TRUSTEES BERHAD - AMANAH SAHAM BUMIPUTERA [SSH]	265	2458044	36.065	22 MAR 2024 - 22 MAR 2024 19 MAR 2024 - 19 MAR 2024	THETA	THREADSTONE CAPITAL SDN. BHD. [SSH] EMPLOYEES PROVIDENT FUND BOARD [SSH]	-4,000 40,000	16000 195261	13.563
15 MAR 2024 - 15 MAR 2024	SIME	EMPLOYEES PROVIDENT FUND BOARD [SSH]	4,723	964985	14.159	19 MAR 2024 - 19 MAR 2024	TIMECOM	KHAZANAH NASIONAL BERHAD [SSH]	-40,000	619920	33.53
15 MAR 2024 - 18 MAR 2024	SIME	PERMODALAN NASIONAL BERHAD [SSH]	-4,989	343370	5.038	15 MAR 2024 - 15 MAR 2024	TIMECOM	EMPLOYEES PROVIDENT FUND BOARD [SSH]	2,414	154550	8.359
15 MAR 2024 - 18 MAR 2024 14 MAR 2024 - 14 MAR 2024	SIME	YAYASAN PELABURAN BUMIPUTRA [SSH] EMPLOYEES PROVIDENT FUND BOARD [SSH]	-4,989 -8,230	343370 960262	5.038 14.089	14 MAR 2024 - 14 MAR 2024	TIMECOM	EMPLOYEES PROVIDENT FUND BOARD [SSH]	3,003	151960	8.219
15 MAR 2024 - 15 MAR 2024	SIME	KUMPULAN WANG PERSARAAN (DIPERBADANKAN)	153	522506	7.667	13 MAR 2024 - 13 MAR 2024 20 MAR 2024 - 20 MAR 2024	TIMECOM	EMPLOYEES PROVIDENT FUND BOARD [SSH] AMANAHRAYA TRUSTEES BERHAD-AMANAH SAHAM	-2,000	148957 358583	9.344
13 MAR 2024 - 13 MAR 2024	SIME	[SSH] EMPLOYEES PROVIDENT FUND BOARD [SSH]	82	968491	14.21			BUMIPUTERA [SSH]			
14 MAR 2024 - 14 MAR 2024	SIME	AMANAHRAYA TRUSTEES BERHAD - AMANAH SAHAM	6,735	2457779	36.061	19 MAR 2024 - 19 MAR 2024	ТМ	EMPLOYEE PROVIDENT FUND BOARD (EPF BOARD) [SSH]	4,660	649847	16.934
12 MAR 2024 - 12 MAR 2024	SIME	BUMIPUTERA [SSH] EMPLOYEES PROVIDENT FUND BOARD [SSH]	-3,659	968409	14.209	19 MAR 2024 - 19 MAR 2024	ТМ	AMANAHRAYA TRUSTEES BERHAD-AMANAH SAHAM BUMIPUTERA [SSH]	-2,000	360583	9.396
19 MAR 2024 - 19 MAR 2024	SIMEPLT	EMPLOYEES PROVIDENT FUND BOARD [SSH]	564	1041093	15.054	18 MAR 2024 - 18 MAR 2024	ТМ	EMPLOYEE PROVIDENT FUND BOARD (EPF BOARD)	3,000	645188	16.812
18 MAR 2024 - 18 MAR 2024	SIMEPLT	EMPLOYEES PROVIDENT FUND BOARD [SSH]	1,847	1040529	15.046	18 MAR 2024 - 18 MAR 2024	ТМ	[SSH] AMANAHRAYA TRUSTEES BERHAD-AMANAH SAHAM	-2,000	362583	9.448
15 MAR 2024 - 15 MAR 2024	SIMEPLT	EMPLOYEES PROVIDENT FUND BOARD [SSH]	1,460	1038682	15.019	151445 0004 151445 0004		BUMIPUTERA [SSH]	650	640400	16 704
15 MAR 2024 - 15 MAR 2024	SIMEPLT	KUMPULAN WANG PERSARAAN (DIPERBADANKAN) [SSH]	-40	457748	6.619	15 MAR 2024 - 15 MAR 2024	ТМ	[SSH]	652	642188	16.734
14 MAR 2024 - 14 MAR 2024	SIMEPLT	EMPLOYEES PROVIDENT FUND BOARD [SSH]	787	1037222	14.998	14 MAR 2024 - 14 MAR 2024	ТМ	EMPLOYEE PROVIDENT FUND BOARD (EPF BOARD) [SSH]	33	641535	16.717
20 MAR 2024 - 20 MAR 2024	SIMEPROP	AMANAHRAYA TRUSTEES BERHAD - AMANAH SAHAM BUMIPUTERA [SSH]	-5,000	2994950	44.038	15 MAR 2024 - 15 MAR 2024	тм	KUMPULAN WANG PERSARAAN (DIPERBADANKAN)	-741	366027	9.538
19 MAR 2024 - 19 MAR 2024	SIMEPROP	AMANAHRAYA TRUSTEES BERHAD - AMANAH SAHAM BUMIPUTERA [SSH]	-5,000	2999950	44.111	14 MAR 2024 - 14 MAR 2024	ТМ	[SSH] AMANAHRAYA TRUSTEES BERHAD-AMANAH SAHAM	-2,500	364583	9.5
19 MAR 2024 - 19 MAR 2024	SIMEPROP	KUMPULAN WANG PERSARAAN (DIPERBADANKAN)	835	451751	6.643			BUMIPUTERA [SSH]		644500	16716
18 MAR 2024 - 18 MAR 2024	SIMEPROP	[SSH] AMANAHRAYA TRUSTEES BERHAD - AMANAH SAHAM	-8,952	3004950	44.185	13 MAR 2024 - 13 MAR 2024	ТМ	[SSH]	841	641500	16.716
		BUMIPUTERA [SSH]				18 MAR 2024 - 18 MAR 2024	TOCEAN	ENCIK MUHAMMAD HARIZ BIN MOHD NADZMI [SSH]	1,125	13200	20.278
15 MAR 2024 - 15 MAR 2024	SIMEPROP	KUMPULAN WANG PERSARAAN (DIPERBADANKAN) [SSH]	514	450916	6.63	18 MAR 2024 - 18 MAR 2024 18 MAR 2024 - 18 MAR 2024	TOCEAN	IBRONI SDN. BHD. [SSH] KUMPULAN KENDERAAN MALAYSIA BERHAD [SSH]	1,125	13200	20.278
18 MAR 2024 - 18 MAR 2024	SKPRES	EMPLOYEES PROVIDENT FUND BOARD [SSH]	1,732	145447	9.309	18 MAR 2024 - 18 MAR 2024	TOCEAN	NADI CORPORATION SDN. BHD. [SSH]	1,125	13200	20.278
15 MAR 2024 - 15 MAR 2024 15 MAR 2024 - 15 MAR 2024	SKPRES	EMPLOYEES PROVIDENT FUND BOARD [SSH] ABRDN HOLDINGS LIMITED [SSH]	-390	143714 81411	9.199 5.211	18 MAR 2024 - 18 MAR 2024	TOCEAN	NADICORP HOLDINGS SDN. BHD. [SSH]	1,125	13200	20.278
15 MAR 2024 - 15 MAR 2024	SKPRES	ABRDN MALAYSIA SDN BHD [SSH]	450	81411	5.211	18 MAR 2024 - 18 MAR 2024	TOCEAN	TRISILCO EQUITY SDN. BHD. [SSH]	1,125	13200	20.278
15 MAR 2024 - 15 MAR 2024	SKPRES	ABRDN PLC [SSH]	-390	81411	5.211	21 MAR 2024 - 21 MAR 2024	TOPGLOV	KUMPULAN WANG PERSARAAN (DIPERBADANKAN) [SSH]	3,000	413069	5.158
15 MAR 2024 - 15 MAR 2024	SKPRES	KUMPULAN WANG PERSARAAN (DIPERBADANKAN) [SSH]	685	141546	9.06	20 MAR 2024 - 21 MAR 2024	TOYOVEN	MR LIM GUAN LEE [SSH]	-398	10180	7.66
13 MAR 2024 - 13 MAR 2024	SKPRES	EMPLOYEES PROVIDENT FUND BOARD [SSH]	77	140347	8.983	15 MAR 2024 - 19 MAR 2024 14 MAR 2024 - 15 MAR 2024	TOYOVEN	MR LIM GUAN LEE [SSH] DATO' HEW HAN SENG [DIR/CEO]	-471 66	10578 118039	7.96 71.108
13 MAR 2024 - 13 MAR 2024	SMETRIC	MR LAW SEEH KEY [DIR/CEO]	-4,000	175675	30.44	14 MAR 2024 - 15 MAR 2024	TRIMODE	DATO' HEW HAN SENG [SSH]	66	118039	71.108
13 MAR 2024 - 13 MAR 2024 21 MAR 2024 - 21 MAR 2024	SMETRIC SPSETIA	MR LAW SEEH KEY [SSH] KUMPULAN WANG PERSARAAN (DIPERBADANKAN)	-4,000 355	175675 435228	9.773	19 MAR 2024 - 20 MAR 2024	TWL	DATIN SEK CHIAN NEE [DIR/CEO]	-33,788	1528472	27.771
		[SSH]				19 MAR 2024 - 20 MAR 2024 19 MAR 2024 - 20 MAR 2024	TWL	DATIN SEK CHIAN NEE [SSH] DATO' TAN WEI LIAN [DIR/CEO]	-33,788 -33,788	1528472 1528472	27.771
20 MAR 2024 - 20 MAR 2024	SPSETIA	KUMPULAN WANG PERSARAAN (DIPERBADANKAN) [SSH]	4,785	434873	9.766	19 MAR 2024 - 20 MAR 2024	TWL	DATO TAN WEI LIAN [SIN]	-33,788	1528472	27.771
19 MAR 2024 - 19 MAR 2024	SPSETIA	KUMPULAN WANG PERSARAAN (DIPERBADANKAN) [SSH]	806	430088	9.658	19 MAR 2024 - 20 MAR 2024	TWL	MISS TAN LEE CHIN [DIR/CEO]	-33,788	1528472	27.771
18 MAR 2024 - 18 MAR 2024	SPSETIA	KUMPULAN WANG PERSARAAN (DIPERBADANKAN)	500	429282	9.64	19 MAR 2024 - 20 MAR 2024	TWL	MISS TAN LEE CHIN [SSH]	-33,788	1528472	27.771
15 MAR 2024 - 15 MAR 2024	SPSETIA	[SSH] KUMPULAN WANG PERSARAAN (DIPERBADANKAN)	300	428782	9.629	19 MAR 2024 - 20 MAR 2024 11 MAR 2024 - 15 MAR 2024	TWL	TWL CAPITAL BERHAD [SSH] DATIN LEONG KIM FONG [SSH]	-33,788 380,000	1528472 380000	27.771 6.904
	oninos.	[SSH]	050	11100	5.00	19 MAR 2024 - 19 MAR 2024	UTDPLT	EMPLOYEES PROVIDENT FUND BOARD [SSH]	-90	25621	6.176
19 MAR 2024 - 19 MAR 2024 19 MAR 2024 - 19 MAR 2024	SRIDGE	DATO' KHOO YIK CHOU [SSH] DATO KHOO YIK CHOU [DIR/CEO]	850 850	11620 11620	5.22	18 MAR 2024 - 18 MAR 2024	UTDPLT	EMPLOYEES PROVIDENT FUND BOARD [SSH]	-4	25711	6.199
19 MAR 2024 - 20 MAR 2024	STAR	MALAYSIAN CHINESE ASSOCIATION [SSH]	307	342269	47.225	15 MAR 2024 - 15 MAR 2024	UTDPLT	EMPLOYEES PROVIDENT FUND BOARD [SSH]	5	25715	6.199
13 MAR 2024 - 15 MAR 2024	STAR	MALAYSIAN CHINESE ASSOCIATION [SSH]	448	341963	47.183	14 MAR 2024 - 14 MAR 2024 13 MAR 2024 - 13 MAR 2024	UTDPLT	EMPLOYEES PROVIDENT FUND BOARD [SSH] EMPLOYEES PROVIDENT FUND BOARD [SSH]	-230 248	25710 25939	6.198
19 MAR 2024 - 19 MAR 2024	SUNCON	EMPLOYEES PROVIDENT FUND BOARD [SSH]	-741	86778	6.73	14 MAR 2024 - 14 MAR 2024	UWC	EMPLOYEES PROVIDENT FUND BOARD [SSH]	-32	87061	7.901
18 MAR 2024 - 18 MAR 2024 15 MAR 2024 - 15 MAR 2024	SUNCON	EMPLOYEES PROVIDENT FUND BOARD [SSH] EMPLOYEES PROVIDENT FUND BOARD [SSH]	-1,156 -1,299	87519 88675	6.788	20 MAR 2024 - 21 MAR 2024	VERSATL	MR LIM AH CHAI [SSH]	374	112546	40.181
14 MAR 2024 - 14 MAR 2024	SUNCON	EMPLOYEES PROVIDENT FUND BOARD [SSH]	-3,395	89974	6.978	20 MAR 2024 - 21 MAR 2024	VERSATL	MR LIM AH CHUAN [SSH]	374	112546	40.181
13 MAR 2024 - 13 MAR 2024	SUNCON	EMPLOYEES PROVIDENT FUND BOARD [SSH]	-1,036	93369	7.242	20 MAR 2024 - 21 MAR 2024 20 MAR 2024 - 21 MAR 2024	VERSATL VERSATL	MR LIM CHOU BU [SSH] NSK TRADING SDN BHD [SSH]	374 374	112546 112546	40.181
15 MAR 2024 - 15 MAR 2024	SUNVIEW	MR CHOW KIAN HUNG [DIR/CEO]	1,394	173621	34.007	18 MAR 2024 - 19 MAR 2024	VERSATL	MR LIM AH CHAI [SSH]	129	112172	40.047
15 MAR 2024 - 15 MAR 2024 15 MAR 2024 - 15 MAR 2024	SUNVIEW	MR CHOW KIAN HUNG [SSH] MR ONG HANG PING [DIR/CEO]	1,394	173621 180568	34.007 35.368	18 MAR 2024 - 19 MAR 2024	VERSATL	MR LIM AH CHUAN [SSH]	129	112172	40.047
15 MAR 2024 - 15 MAR 2024	SUNVIEW	MR ONG HANG PING [SSH]	1,394	180568	35.368	18 MAR 2024 - 19 MAR 2024	VERSATI	MR LIM CHOU BU [SSH]	129	112172	40.047
15 MAR 2024 - 15 MAR 2024	SUNVIEW	NEW ENERGY CAPITAL SDN. BHD. [SSH]	1,394	157060	30.764	18 MAR 2024 - 19 MAR 2024 19 MAR 2024 - 19 MAR 2024	VERSATL	NSK TRADING SDN BHD [SSH] EMPLOYEES PROVIDENT FUND BOARD [SSH]	129 2,673	112172 292753	7.668
19 MAR 2024 - 19 MAR 2024	SUNWAY	EMPLOYEES PROVIDENT FUND BOARD [SSH]	2,945	287704	5.21	18 MAR 2024 - 18 MAR 2024	VS	EMPLOYEES PROVIDENT FUND BOARD [SSH]	1,256	290080	7.598
18 MAR 2024 - 18 MAR 2024 15 MAR 2024 - 15 MAR 2024	SUNWAY	EMPLOYEES PROVIDENT FUND BOARD [SSH] EMPLOYEES PROVIDENT FUND BOARD [SSH]	337 668	284929	5.17	18 MAR 2024 - 18 MAR 2024	VS	KUMPULAN WANG PERSARAAAN [SSH]	3,000	359534	9.416
14 MAR 2024 - 14 MAR 2024	SUNWAY	EMPLOYEES PROVIDENT FUND BOARD [SSH]	-149	284146	5.15	20 MAR 2024 - 21 MAR 2024	WIDAD	TAN SRI MUHAMMAD IKMAL OPAT BIN ABDULLAH [SSH]	-10,600	661893	21.376
13 MAR 2024 - 13 MAR 2024	SUNWAY	EMPLOYEES PROVIDENT FUND BOARD [SSH]	-485	284295	5.16	20 MAR 2024 - 21 MAR 2024	WIDAD	WIDAD BUSINESS GROUP SDN. BHD. [SSH]	-10,600	647618	20.915
13 MAR 2024 - 13 MAR 2024 13 MAR 2024 - 13 MAR 2024	SUNWAY-PA SUNWAY-PA	MADAM SARENA CHEAH YEAN TIH [DIR/CEO] MR EVAN CHEAH YEAN SHIN [DIR/CEO]	906	720278 720058	73.67 73.65	18 MAR 2024 - 19 MAR 2024	WIDAD	TAN SRI MUHAMMAD IKMAL OPAT BIN ABDULLAH [SSH]	-5,408	672493	21.718
13 MAR 2024 - 13 MAR 2024 13 MAR 2024 - 13 MAR 2024	SUNWAY-PA SUNWAY-PA	TAN SRI SIR DR JEFFREY CHEAH FOOK LING KBE AO	906	720058	73.75	18 MAR 2024 - 19 MAR 2024	WIDAD	WIDAD BUSINESS GROUP SDN. BHD. [SSH]	-10,600	658218	21.257
18 MAR 2024 - 19 MAR 2024	SWIFT	[DIR/CEO] MR LOO HOOLKEAT [DIR/CEO]	150	254097	28.848	15 MAR 2024 - 15 MAR 2024	WIDAD	TAN SRI MUHAMMAD IKMAL OPAT BIN ABDULLAH [SSH]	-5,000	677901	21.893
18 MAR 2024 - 18 MAR 2024 18 MAR 2024 - 18 MAR 2024	SWIFT	MR LOO HOOI KEAT [DIR/CEO] MR LOO HOOI KEAT [SSH]	150	254097 254097	28.848	15 MAR 2024 - 15 MAR 2024	WIDAD	WIDAD BUSINESS GROUP SDN. BHD. [SSH]	-5,000	668818	21.599
20 MAR 2024 - 20 MAR 2024	TAFI	DATO' SRI ANDREW LIM ENG GUAN [DIR/CEO]	75	216245	56.993	19 MAR 2024 - 20 MAR 2024	XL	MR NG MIN LIN [DIR/CEO]	283	65848	24.967
20 MAR 2024 - 20 MAR 2024	TAFI	DATO' SRI ANDREW LIM ENG GUAN [SSH]	75	216245	56.993	19 MAR 2024 - 20 MAR 2024 18 MAR 2024 - 18 MAR 2024	XL XL	MR NG MIN LIN [SSH] MR NG MIN LIN [DIR/CEO]	283 735	65848 65565	24.967
19 MAR 2024 - 19 MAR 2024 19 MAR 2024 - 19 MAR 2024	TAFI	DATO' SRI ANDREW LIM ENG GUAN [DIR/CEO] DATO' SRI ANDREW LIM ENG GUAN [SSH]	35 35	216170 216170	56.973 56.973	18 MAR 2024 - 18 MAR 2024	XL	MR NG MIN LIN [SSH]	735	65565	24.86
18 MAR 2024 - 18 MAR 2024	TAFI	DATO' SRI WONG SZE CHIEN [DIR/CEO]	312	216035	56.937	19 MAR 2024 - 19 MAR 2024	YINSON	EMPLOYEES PROVIDENT FUND BOARD [SSH]	290	503064	17.305
18 MAR 2024 - 18 MAR 2024	TAFI	DATO' SRI WONG SZE CHIEN [SSH]	312	216035	56.937	18 MAR 2024 - 18 MAR 2024	YINSON	EMPLOYEES PROVIDENT FUND BOARD [SSH]	290	502774	17.295
19 MAR 2024 - 19 MAR 2024	TAKAFUL	EMPLOYEES PROVIDENT FUND BOARD [SSH]	413	127909	15.276	15 MAR 2024 - 15 MAR 2024 14 MAR 2024 - 14 MAR 2024	YINSON	EMPLOYEES PROVIDENT FUND BOARD [SSH] EMPLOYEES PROVIDENT FUND BOARD [SSH]	1,234	502484 501250	17.285 17.242
15 MAR 2024 - 15 MAR 2024 21 MAR 2024 - 21 MAR 2024	TAKAFUL	EMPLOYEES PROVIDENT FUND BOARD [SSH] DATO' SRI ANDREW TAN JUN SUAN [DIR/CEO]	954 1,730	127496 1044265	15.227 50.332	13 MAR 2024 - 13 MAR 2024	YINSON	EMPLOYEES PROVIDENT FUND BOARD [SSH]	1,089	499410	17.179
21 MAR 2024 - 21 MAR 2024	TANCO	DATO' SRI ANDREW TAN JUN SUAN [SSH]	1,730	1044265	50.332	19 MAR 2024 - 19 MAR 2024	YTL	UBS GROUP AG [SSH]	-5,034	602173	5.491





On behalf of the Board, Affin Berhad (AFFIN) wishes to

announce that Bursa Securities, had vide its letter dated 22 March 2024, resolved to approve the listing of and quotation for up to 125,146,045 new ABB Shares on the Main Market of Bursa Securities to be READ MORE issued pursuant to the 7th DRP.





Bursa Malaysia Berhad (BURSA)

is pleased to announce that all the ordinary resolutions as set out in the notice of the 47th

Annual General Meeting of the company dated 27 February were duly passed at the 47th AGM held on 26 READ MORE March 2024.







On behalf of the Board of Directors of Capitaland Malaysia Trust (CMLT), CIMB Investment Bank Berhad wishes to announce that CLMT had, on 26 March 2024, issued and allotted a total of 85,122,901 new CLMT Units pursuant to the DRP for the Final Income Distribution.



The Board of Directors of Hengyuan **Refining Company Berhad (HENGYUAN)** wishes to announce that the Company intends to seek shareholders' approval at the forthcoming Annual General Meeting of the Company on the following Proposals; Proposed Renewal of the

Existing Shareholders' Mandate for RRPT, Proposed New Shareholders' Mandate for Additional RRPT and Proposed Renewal of READ MORE Authority for Share Buy-Back.



On behalf of the Board of Directors of **Kinergy Advancement Berhad (KAB)**, Malacca Securities Sdn Bhd wishes to announce that the Company is proposing to establish an employees'

shares scheme of up to 5% of the total number of issued ordinary shares in KAB at any point in time during the tenure of the Scheme for eligible Directors and READ MORE employees of KAB and its subsidiaries.





The Board of Directors of Knusford Berhad (KNUSFOR) wishes to announce that Knusford had on 27 March 2024, entered into a conditional sale and purchase agreement with Emerald Plan Sdn Bhd to dispose a freehold land together with the buildings erected thereon held under HSD 51799, PT 43447, Mukim and District of Klang,

Selangor with a provisional land area of 25,625.48 square metres bearing postal address of No. 8, Jalan Kecapi 33/2, Taman Perindustrian Elite, Seksyen 33, 40350 Shah Alam, Selangor Darul Ehsan for a cash consideration of RM28.0 million.



The Board of Directors of Mr D.I.Y Group (M) Berhad (MRDIY) wishes to announce

that the Company will be seeking shareholders' approval on the Proposed Renewal of Shareholders' Mandate for Recurrent Related Party Transactions of a Revenue and/or Trading in Nature at its forthcoming 13th Annual General Meeting to be held on a date to **READ MORE** be announced.



Date.

On behalf of the Board of Nextgreen Global Berhad (NGGB), TA Securities wishes to announce that the Board had on even date fixed the issue price

for the Private Placement at RM0.93 per Placement Share The Issue Price represents a discount of 1.92% to the 5-day VWAP of Nextgreen Shares up to and including 25 March 2024 of RM0.9482, being the last market day **READ MORE** immediately preceding the Price-fixing



Further to the Company's announcement made on 21 December 2023 pertaining to the MOU entered into between PT Resources Holdings Berhad (PTRB) and Ocean Exchange to establish cooperation between PT Resources and Ocean Exchange for the joint development of the

Malaysia East Coast International Supply Chain Intelligent Park, the Board of Directors of the Company wishes to announce that there is no material development on the READ MORE status of the MOU as announced previously.



The Board of Directors of Sarawak Consolidated Industries Berhad (SCIB) is pleased to announce that all

the Ordinary Resolutions set out in the Notice of Extraordinary General Meeting were duly passed by poll via Remote Participation and Voting facilities at https://scib-egm.digerati.com.my at the EGM held on 27 March 2024 except for Ordinary Resolutions No. 3, 4, 5, 6, 7 and 8 which were withdrawn. The results of the poll were validated by the Independent Scrutineer, CSC Securities Services Sdn Bhd, the Independent Scrutineer READ MORE appointed by the Company.







Circular to shareholders of Rimbunan Sawit Berhad (RSAWIT) in relation to the proposed disposal of a parcel of agricultural land known as The Selangor Estate, by R.H Plantation Sdn Bhd to Mahawangsa Sungai Bok Plantation Sdn Bhd for a disposal consideration of

RM90.00 million and proposed disposal of 4 parcels of agricultural

land, known as The Jayamax Estate Plantation Sdn Bhd to MSBPSB for a disposal consideration of RM75.00 Million.










The Board of Directors of the Company is pleased to announce that Steel Hawk Engineering Sdn Bhd (SKHAWK), a wholly-owned subsidiary of Steel Hawk, had on 13 February 2024 secured an extension for the two contracts secured from PETRONAS Carigali Sdn Bhd on 27 February 2023 for the Provision of Pig Trap System Maintenance for PETRONAS Carigali Sdn Bhd.





Circular to shareholders in relation to the proposed reduction of the issued share capital of Technodex Bhd (TDEX). Pursuant to section 116 of the Companies Act 2016.





The Board of Directors of **Teladan Group Berhad (TELADAN)** is pleased to announce that the Company has on 22 March 2024 entered into a Memorandum of Understanding on commercial collaboration with Melaka Corporation.

Upcoming PO												
NAME OF COMPANY	OFFER OPENING	PERIOD CLOSING	ISSUE PRICE (Per Ordinary Share)	LISTING SOUGHT	DATE OF LISTING							
TOPMIX BERHAD	27 Mar 2024	04 April 2024	RM0.31	ACE MARKET	23 Apr 2024							
SBH MARINE HOLDINGS BERHAD	18 Mar 2024	25 Mar 2024	RM0.22	ACE MARKET	08 Apr 2024							

Disclaimer:

The information in the Investor Relations page is extracted from individual companies' announcements in www.bursamalaysia.com. The information on this page is provided as a service to readers. We assume no liability for damages resulting from or arising out of the use of such information. Whilst every effort is made to ensure accuracy, the information presented has been simplified for your reading pleasure. Readers are advised to read the original and complete filings on the Bursa Malaysia website at https://www.bursamalaysia.com/market_information/announcements/company_announcement



SIGN UP FOR Invest
IT'S FREE!!!



